

HO, S, TT, and O Scales



General Information

Company History: *B.T.S.* was started in 1979 as Bill's Train Shop, a typical, walk-in model railroad hobby shop. In 1984, the operation was converted to mail-order. In 1991, the first craftsman kit with a *B.T.S.* label was offered to the S scale market, and later that year, *B.T.S.* became involved with lasercreated kits using Master Creations as a subcontractor. *B.T.S.* expanded into O scale in 1996, HO in 1997, and in late 1997, *B.T.S.* purchased its own laser system. Kit development then went into high gear.

Master Creations (M-C) had been producing laser-created kits since 1984 and was the first to offer a fully laser-cut kit. Computerized, scripted sound effects, brass structure details, and many kit design innovations are among the 'firsts' that belong to *M-C*. Clear Creek Models, a line of HOn3 freight cars, was acquired by *M-C* and converted from cut styrene to laser-cut wood. In early 1998, *M-C* was acquired by *B.T.S.* and became a product line under the *B.T.S.* label.

Since the acquisition of *M-C*, *B.T.S.* has spent many hours converting the *M-C* AutoCad drawings to match the parameters of the *B.T.S.* lasers - faster lasers with much greater resolution, rewriting the kit instructions, upgrading the packaging, and simply getting the *M-C* line in stock and merged into the *B.T.S.* operation. Orders to distributors are usually turned around within a few days, and direct orders are often processed within 24 hours of receipt.

Product Lines: With the acquisition of *Master Creations*, we needed to determine how the *M*-*C* product lines would fit with our existing *B.T.S.* line.

Master Creations - These are museum-quality, freelanced models that have the ultimate level of detail.

B.T.S. Structures - As in the case with the East Broad Top series, there may be several buildings offered for the same road. Most are laser-cut, but plaster and urethane is used where it works better.

B.T.S. Car Shops - Narrow and Standard Gauge Freight Cars in brass, urethane, and/or laser-cut wood. This product line also includes the Clear Creek HOn3 cars.

Design Criteria and Themes: Continuity is important to many model railroaders. The "Victorian-Gothic" look of many of the earlier *M-C* kits will continue on some future releases. In addition, other architectural philosophies will be featured.

There is one basic design requirement for all of our kits - it must be realistic. Even on the freelanced buildings, if there is a pipe, vent, or door added, there must be a valid reason for it being there. We will not just stick something on a building just to add character! While this is only toy trains, we want you to have the best possible realism in your fantasy world!

Subcontractors: All design and CAD work, laser cutting, sound generation, electronic assembly, and white metal casting is done by staff at *B.T.S.* Having full control over these functions insures quality and the lowest possible cost. In addition, we seek out the best in their fields for some subcontract work; our lost wax brass castings are made in

Korea and China, and some urethane work is done by specialty companies here in the U.S.

Footprints: All dimensions specified in this catalog for kits are in scale feet and are approximations.

Payment Methods: *VISA, MasterCard, Discover* and *American Express* are accepted with your card number, signature, expiration date, V-code, and billing address. No charges are made to your account until just prior to shipping - except limited edition kits are charged when ordered. Check or money orders are accepted from US customers - Make these payable to *B.T.S.*

Shipments: All orders within the continental U.S. are shipped via U.S. Mail for a flat rate of \$5.00. Any other method of shipment requested, such as air shipments, UPS, etc., will be billed any additional amount over the flat rate. Foreign customers will have goods shipped by the lowest cost unless a different means is requested; all foreign shipments are billed the actual shipping charges.

Customs: The actual amounts will be listed on the customs paperwork we are required by federal law to complete. Please do not ask us to falsify these documents. If there are specific codes we can use to help reduce the financial impact you face, please let us know at the time of the order.

Damaged Shipments: If a shipment is received in a damaged condition, please retain all packing materials and contact us for instructions. Failure to follow these two steps can result in a loss of claim with the shipper and be your responsibility.

Hobby Shops: Check with our distributor: Wm. K. Walthers. We no longer sell directly to hobby shops.

Please note that due to limited appeal, some items shown in this catalog are available DIRECT ONLY from **B.T.S.** The high cost of creating intense and/or limited appeal kits would, when added to the normal dealer markup, result in product pricing that would be beyond reason. While we do not like to inconvenience our dealers, this is the only way that some products can be offered.

Guarantee: All products are guaranteed against defects in manufacture as determined by *B.T.S.* We will replace said items upon return of the defective part. This guarantee covers all non-electronic items. **Electronic items are covered for one year from date of purchase.**

Returns: Returns are not available without authorization by *B.T.S.* and must occur within 30 days of the date of purchase. All returns are subject to a 10% restock fee; opened kits are subject to a 20% restock fee. **NOTICE - If you start building the kit, you own it forever!! It cannot be returned.**

All **B.T.S.** products are intended for adult modelers and are not intended for use by children under the age of 14.

Prices are subject to change at any time!



Dodson Farm's Creamery

Dodson Farm's Creamery dates back to the 1870s and has been family-run since that time. Currently, Walter is the foreman of the operation and resides on the second floor of the building. Walther's brothers, David and Bobby, work there as well as a couple of cousins and several locals. Over the years the operation has grown and the creamery has expanded.

Rail service is brisk at the creamery. In addition to the daily incoming milk cars with cans picked up along the line, there is the daily milk car with internal tanks that takes the daily collection to the bottling plant. Ice is available for the farmers from the ice house (left end) to help keep their milk cold so every couple of weeks a refrigerator car arrives with a load of ice. And coal for the boiler is brought in by rail; since the creamery is too small to handle a full car load, it is shared with two other industries in the area.

The operation of the creamery is very simple. Local farmers bring their milk to the creamery daily using the ramp on the back, it is checked for quality, and then added to the tanks. Farmer's milk cans are cleaned immediately and the farmer picks them up at the door just past the ramp and takes them back home for the next day. Milk cans also arrive by rail after being picked up by the 'milk train' at various milk platforms along the mainline. The collected milk from the tanks is then shipped out daily.

As with all B.T.S. kits, this masterpiece is laser cut and engineered for easy construction. Slots and tabs eliminate alignment problems. Adhesive-backed window sashes make glazing the windows a snap. All window



sashes can be positioned open or closed. The kit includes the 40+ detail castings shown, including the three workers, to provide a high level of realism.

This kit consists of laser-cut basswood, plywood, and cardstock. The footprint is shown above. Track and scenery are not included. The HO model is shown in the photos; minor details may vary between scales. The creamery was inspired by those serviced by the NYO&W Railway.

HO Scale #27305

O Scale #17305

Dodson Farm's Milk Platform

Best way to insure that Dodson Farm's Creamery had a good supply of milk was to make it easy for the dairymen to get it to them. For farms too far for the daily wagon or pickup drive, the company built platforms along the main line where milk cans could be dropped off for pickup by the local milk train. Empty cans were returned later.

As with all B.T.S. kits, this kit is laser cut and engineered for easy construction and features interior bracing and a positionable door. Milk cans are included. This kit consists of laser-cut basswood and plywood. The footprint

is a scale 25' x 11'. Track and scenery are not included. The HO model is shown in the photos. The platform was inspired by those serviced by the NYO&W Railway.



HO Scale #27306 O Scale #17306 S Scale

#07306





Howard Brothers Feed & Grain Complex

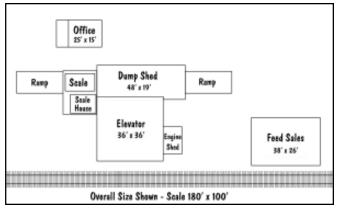
The Howard Brothers, Dave and Bill, have been in the grain business for decades storing and shipping the local farmers' crops. They recently added a feed sales, painted in a spiffy two-tone gray to honor Bill's time in the Navy, to their elevator complex to hopefully kick up the profits.

The elevator can be build with or without the horizontal bands. The bands are usually seen on a studded versions of the elevators.

As with all *B.T.S.* kits, this masterpiece is laser cut and engineered for easy construction. Slots and tabs eliminate alignment problems. Adhesive-backed window sashes make glazing the windows a snap. Other features include positionable doors & window sashes and removable roofs. Naturally, an ample supply of brass and white metal detail castings, including workers, are included to provide a high level of realism.

This kit consists of laser-cut basswood, plywood, and cardstock. The footprint is shown below; overall height is a scale 82 feet. Track , boxcar, and scenery are not included. The HO model is shown in the photos; minor details may vary between scales.

| #28107 | НО |
|--------|----|
| #08107 | S |
| #18107 | 0 |







The HO Walthers GN Boxcar w/grain doors shown is not included in the kit.

The elevator can be build with or without the horizontal bands; the version without the bands is shown at the left. Feed Sales shown below.





Encore Program A Change in *B.T.S.* Policy

Several years ago on our web site, we asked your opinion on the following:

Since we purchased Master Creations in 1998, we have upheld the MC policy of not rerunning limited edition kits. However, from the time we acquired MC, the term 'limited edition' really has not had the same meaning since we keep limited run kits in production until sales fall off. At that time, we feel the market is saturated and stop producing them.

Our logic is that some folks need time to decide if they want a kit and having a short availability window is not a good thing for them or the hobby. We are extremely happy that the majority of our kits end up on a layout and are not kept in the box to use as a future investment.

But that does not the help the modeler new to the hobby or one who has changed their modeling direction. We get calls and emails frequently from folks looking for this limited edition kit or that one, and they are frustrated by the challenges they face trying to build their layouts because these kits are no longer available.

So, we are thinking about doing what could be called an Encore Program where some of the older kits are brought back. All of the pre-B.T.S. kits will need a complete re-engineering before we put the B.T.S. label on them; they were very hard to assemble and the instructions were weak. These problems will be gone in the Encore kits.


The challenge for us is to develop a way to keep the original limited edition kit's value for the folks who purchased it just because it was a limited edition. Perhaps we could do some small changes to make the kit different, yet basically keep it looking the same. B.T.S. labels, new & improved instructions, no serial numbers, and better kit engineering will make these versions different anyway, so I suspect the reality is that the collectability will still survive on the older kits just because they are the older kits.

Over 100 folks gave us their opinions. Only two felt it was a bad idea, and one of them admitted he does not even buy kits so the decision has no affect on him. Based upon all the positive comments we received, we have decided to proceed with the Encore Program in HO and O Scales.

The first kit that came back was the Hyde Pulp Mill. Others will be done as time allows. We still believe the value of the original collectable kits will be maintained since there will be very obvious differences in the packaging. In addition, there will be differences in the details and, in some cases, even the engineering of the kit, the materials, and the instructions. We hope you will be as excited as we are about the return of old friends.

Thanks for your continued support! Bill

We constantly get calls from modelers looking for one of our discontinued kits. In response, we are starting an Encore Program where older kits come back to life. When built, an Encore kit will basically look like the original version, but differ in packaging, details, and in some cases, material, engineering, and instructions. Please welcome back on stage . The **Hyde Pulp Mill** !!








The Hyde Pulp Mill complex consists of eight buildings, a storage tank, and a riverside dock. And includes workers, rats, pigeons, and lots of junk and clutter.

The kit consists of laser-cut basswood, plywood, and cardstock, and includes a load of brass, plastic, & white metal detail castings. The peel&stick window sashes and doors can be installed open or closed. Overall footprint is about a scale 180 \times 95 and is serviced by two tracks. Scenery materials are not included.

| #24095 | но | Hyde Pulp Mill | In Stock! |
|--------|----|----------------|-------------------|
| #14095 | 0 | Hyde Pulp Mill | Coming Very Soon! |






More photos on the next page!






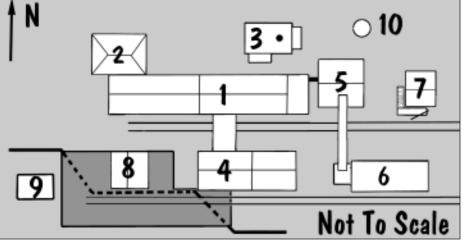








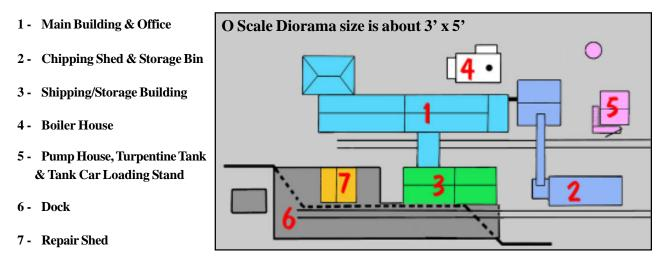
- 1 Main Building
- 2 Office
- 3 Boiler House
- 4 Shipping/Storage
- 5 Chip Storage Bin
- 6 Chipping Shed
- 7 Pump House &
 - Tank Car Loading Stand
- 8 Repair Shed
- 9 Floating Dock
- 10 Turpentine Tank





The Hyde Pulp Mill complex in O Scale is a reality.

The Hyde Pulp Mill complex consists of eight buildings, a storage tank, and a riverside dock. It is a vast complex and it is being released as seven different kits. Each can be used as stand-alone buildings or tied together into the Hyde Pulp Mill complex. If building the entire Hyde complex a piece at a time, start with the dock, then the shipping/storage building. These are key for placements of the other structures.










The main Hyde building contains the digester where wood chips are chemically turned into wood pulp then the pulp is rolled into slabs. The original office space behind the front bay window proved too small over time and a second office area was added to the side. Loading docks on both sides provide both rail and truck access.

Most of the photos shown here have the building positioned for use as a stand alone industry, so it is not strickly a Hyde complex kit. If building the entire Hyde complex, this is the third kit to build and install after the Dock and Shipping/Storage Building.

The kit has laser-cut wood components and the model features the interior flooring, peel&stick shingles & window sashes, and positionable doors & windows. The approximate scale footprint is 114' x 48' and height over the watertank finial is a scale 55'. Detail castings in brass, white metal and resin are included bringing the total number of parts to over 775. Also included in this kit are the crossover bridge and dock to connect to the Shipping/Storage Building in the Hyde Complex.






The Chipping Shed is the first stop pulpwood makes on the way to becoming paper. At the Hyde, the logs are unloaded by hand, the bark is stripped off and stored in the bin for resale, and the logs are manually fed into the mechanical chipper. The resulting chips are moved via conveyor into the chip storage bin. Daily a truck from the local tannery will come pick up the bark.

The kit has laser-cut wood and cardstock components and includes the shed, mechanical house, conveyor, and the storage bin. The photo at the right shows these four pieces installed on the Hyde complex. The approximate total footprint is 60' x 68'. Detail castings in brass, white metal and resin are included. O Scale version shown.

#14095.2 O Scale



Hyde Pulp Mill Shipping/Storage Building

Originally, the finished slabs of pulp were bailed and stored in the main building. However, with the increase in the size of boxcars, and the increased production of the mill, this storage area was quickly outgrown. The new structure was built just across the track from the main loading door, and since additional office space was needed, a second story was included in the design.

The photos shown here have the building positioned for use as a freight house, small factory, or any sort of supply company, so it is not strickly a Hyde complex kit. If building the Hyde complex, this is the second kit to build and install; it is key to positioning the main building. When using in the Hyde complex, the ramp will be used in another place.

The kit has laser-cut wood components and the model features the interior flooring, and positionable doors & windows. The approximate footprint is 64' x 30'. Detail castings in brass, white metal and resin are included. O Scale version shown.

#14095.3 O Scale




Hyde Pulp Mill Boiler House

One of the original buildings that still stands at the Hyde Pulp Mill is the simple boiler house. Here a water-tube boiler provides the steam heat needed to cook the chips. And steam is used for heating and for operating some auxiliary equipment.

When installed in the Hyde Pulp Mill complex, the fire will be fed from the chips that cannot be used in the pulping process. A pipe will deliver these chips from the main Hyde building with the help of a small amount of air pressure. Water is received from an underground pipe from the pump house and, in case of emergencies if the pump goes out, gravity feed from the water tank on top of the main Hyde building.

The kit has laser-cut wood components and the model features positionable doors & window. The approximate footprint is $20' \times 26'$. Detail castings in brass, white metal, and resin are included.

#14095.4 O Scale







Hyde Pulp Mill **Pump House,** Loading Stand, & Turpentine Tank

The Hyde Pulp Mill needs a lot of water for the pulping process. Pumps inside this small structure pull water from the river and send it to the boiler house and main building. In addition, the turpentine that is extracted from the pulp and stored in the tank needs to occasionally be pumped into the tank cars.



The kit includes the pump house, loading stand, turpentine tank and a fire hose storage shed in case of fire.


The kit has laser-cut wood and cardstock components. The approximate footprint varies depending on the placement of the tank, but the sample is about 30' x 50'. Detail castings in brass, white metal, plastic, and resin are included.

#14095.5 O Scale






Hyde Pulp Mill **Dock**



The dock is an interesting part of the Hyde complex. When the mill was first built, a smaller dock jutted straight out to provide access to the small river boats. Later as he was adding to the mill, Mr. Hyde realized a larger dock was needed, so the retaining wall and a more substantial dock was built. Rails were added to the dock to make better use of the space along the river.


While the dock is an important part of the Hyde Pulp Mill complex and should be the first component to install, it can also be used by itself as a simple freight dock or tied in with other industries.



The kit has laser-cut wood components and designed for easy construction using 2" foamboard for the ground level behind the bulkhead. The approximate footprint is a scale 150' x 42'. The dock is designed to use Atlas flex track (not included) but hand-laid track can also be used. O Scale version shown.

#14095.6 O Scale

Hyde Pulp Mill Repair Shed



There is always something needed to be fixed around the Hyde Pulp Mill. This simple structure houses repair parts and a variety of tools for making those needed repairs. The crane on the corner is used to unload parts from trucks and flatcars.

The photo above shows the repair shed as a stand-alone building. A foundation is included for this purpose. When





used with the Hyde Pulp Mill complex, the foundation is not needed as shown in the photos.

The kit has laser-cut wood components and cardstock. Detail castings in brass, white metal and resin are included. The approximate footprint is 24' x 21'. O Scale version shown.

#14095.7 O Scale

Cabin Creek Coal Tipple

The name 'tipple' is derived from the time when men would push carts full of coal to the wooden bunker and tip them over for dumping. Wood was used as the building material of choice until some time in the late 1920's when metal framing became faster and cheaper to use. Wood tipples lasted into the 1950's in some areas.


The Cabin Creek Coal Tipple is a freelanced composite of several different tipples located in West Virginia and Pennsylvania. Three tracks are serviced here. A power house, the place where a small steam engine generates electricity to run the machinery of the tipple, is provided as is a small storage shed. From the back of the headhouse at the top, a covered conveyor runs up the mountain side toward the drift mine.

The Cabin Creek Coal Tipple is laser cut and engineered for easy construction. Other features include positionable doors, window sashes, and coal chutes. Naturally, an ample supply of brass and white metal castings are included to provide the ultimate level of detail.

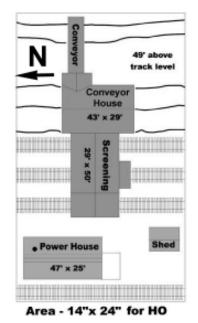
| #24105 | Cabin Creek Coal Tipple |
|--------|-------------------------|
| #14105 | Cabin Creek Coal Tipple |
| #04105 | Cabin Creek Coal Tipple |

HO Scale O Scale S Scale









B.T.S. Encore Program Coon Gap Sawmill

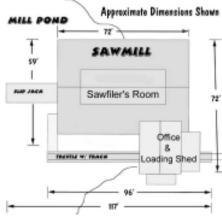


Our latest Encore Series kit is the McCabe Lumber Co. Coon Gap Sawmill in O and S Scales. It has been 15 years since this kit has been available and we have heard many folks comparing it to "hen's teeth" due to the difficulty of finding one. The hunt is now over as this kit is available again!!

This Master Creations' kit consists of laser-cut basswood, plywood, cardstock, and detail castings. The interior includes beautiful brass castings for the bandsaw, edger, and swing saw as well as a bunch of details for the sawfiler's area. There are 60+ brass, white metal, and resin castings included that are not shown in the photos. The footprint in inches is shown in the drawing below.

Naturally, all of the other McCabe logging series kits, such as the powerhouse, planing shed, tramway, drying kiln, etc., will work well with the Coon Gap Sawmill, so it is time to start building your logging empire.

- #24085 HO Scale Coming!
- #14085 O Scale #04085 S Scale







The shingled mill roof and corrugated office roof are both removable. The open sides show off the interior components.



American Flag Company

While Betsy Ross supposedly did the first one, L.C. Stephens and his crew have made many more 'Stars and Stripes' since the start of the American Flag Company in 1912. After serving in the Marine Corp in WWI, L.C. came home and went straight back to work. During the late 1920s, right before the Great Depression, L.C. added an elevator to the building and a sprinkler system. With all this and other maintenance done, the company survived

the depression and continues to prosper today. The American Flag Company is a perfect industry

for that tight V-shaped space. The trapezoid shape, exterior stair case, loading dock, roof-top billboard & water tank, positionable windows and doors, and a bunch of brass & pewter detail castings make this laser-cut craftsman kit a 'must have' for any layout. Figures, signs, interior floors and walls, and grade crossing components are all included as well as a removable roof.

Approx. footprint - 73' x 40'(at the wide end).

| HO Scale | #28108 |
|----------|--------|
| O Scale | #18108 |
| S Scale | #08108 |



HO Version Shown - Details vary between scales.






American Flag Company






Brass and white metal details shown, figures, hand truck, and all the junk and clutter, are all in the box.







Mill Creek Coal & Coke **Tipple No. 2**

Tipple No. 2 is a freelanced composite of several different tipples located in West Virginia. The design has two tracks serviced under the tipple. There is room for a stub track if desired under the fixed chute on the back. The mine servicing the tipple is a drift mine that runs horizontally into the mountain. The



headhouse includes the interior flooring and the rotary dump. No interior is included in the tipple. Two mine cars with link&pin couplers, the mine entrance, and two outhouses are included.


As with all **B.T.S.** kits, this masterpiece is laser cut and engineered for easy construction. Slots and tabs eliminate alignment problems. Adhesive-backed window sashes make glazing the windows a snap. Other features include positionable doors & window sashes and removable roofs. Naturally, an ample supply of brass and white metal detail castings are included to provide a high level of realism. This kit consists of laser-cut basswood, plywood, and cardstock. The footprint is shown on the next page. Track and scenery is not included - Peco HOn30 track is used on the HO model for the mine track. Extra mine cars are available in three-packs.

| #27240 | Tipple No. 2 | HO Scale |
|--------|-----------------|-------------|
| #27241 | Mine Cars, 3-Pk | HOn30 |
| | | |
| #17240 | Tipple No. 2 | O Scale |
| #17241 | Mine Cars, 3-Pk | On30 |
| | | |



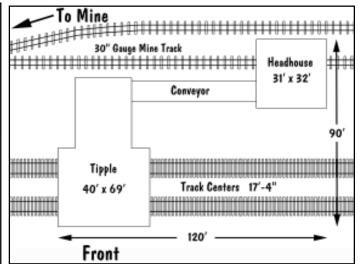














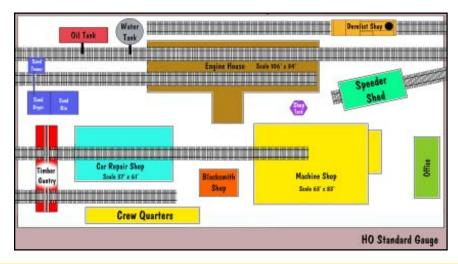
McCabe Lumber Co. Rail Facility



John McCabe's large logging company and sawmill complex relies on locomotives and cars being ready when needed to do the job. This requires a round-the-clock effort of McCabe's railroad men and their facilities to provide servicing and repairs.

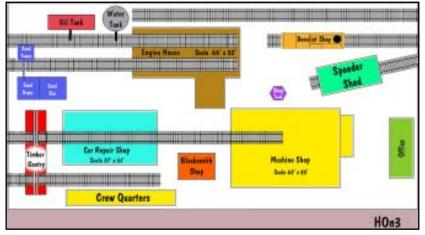
The **Rail Facility** is a component for the McCabe Lumber Company series of craftsman kits. Like the sawmill complex, the Rail Facility is offered in individual kits so you can pick and choose what you need for your layout. Some of these kits are offered in both **standard gauge** and **narrow gauge versions**, but most kits will work for either.

The HO diorama measures 38" x 22" and the standard gauge version is shown in the photos. O version is about 70" x 40".



Standard Gauge Version - HO and O Scales

McCabe Two-Stall Engine House McCabe Car Repair Shop McCabe Machine Shop McCabe Water Tank McCabe Derelict Shay McCabe Timber Gantry McCabe Blacksmith Shop McCabe Rail Facility Office McCabe Oil Tank McCabe Sand House & Tower McCabe Speeder Shed McCabe Shop Water Tank McCabe Crew Quarters




Narrow Gauge Version - HO and O scales

McCabe Two-Stall Engine House McCabe Car Repair Shop McCabe Machine Shop McCabe Water Tank McCabe Derelict Shay McCabe Timber Gantry McCabe Blacksmith Shop McCabe Rail Facility Office McCabe Oil Tank McCabe Sand House & Tower McCabe Speeder Shed McCabe Shop Water Tank McCabe Crew Quarters

B.T.S.


McCabe Lumber Co. Rail Facility








HO Standard Gauge Version Shown





McCabe Lumber Co. Rail Facility





McCabe Sand House & Tower

Sand is needed for locomotive traction, and it must be dry to freely flow from the locomotive sand boxes to the rails. Sand was delivered to McCabe in a gondola and manually shoveled into the bin. Sand was dried in the sand house and blown via compressed air into the tower.

The drying house and sand bin has a footprint of a scale 17' x 37' with the tower designed to sit between two servicing tracks. Sand for the bin, as well as junk and clutter detail castings are included. This kit consists of accurate laser-cut wood & cardstock components with brass & white metal details.

#27495 HO Scale

#17495 O Scale

McCabe Speeder Shed

There is no room in the engine house, so McCabe built a simple pole shed to cover the speeder when not in use. Light maintenance is performed here as well as general servicing, such as filling the gas tank.

The speeder shed has a footprint of a scale 20' x 40'. The fuel tank and pump are included. This kit consists of accurate laser-cut wood & cardstock components with brass & white metal details.


#27496 HO Scale #17496 O Scale



B.T.S.

McCabe Lumber Co. Rail Facility





McCabe Oil Tank

The locomotive fuel was switched from wood to oil years ago and this tank handles the job of fueling the locomotives. An old tank car body has been placed on a sturdy timber frame. Oil is delivered by tank car and pumped into the tank.

The oil tank has a footprint of a scale $13' \times 33'$ and the pump

house is a scale 9' x 16'. The pump house includes interior framing, flooring, positionable windows and door, removable roof, individual battens that can be left off for a board siding. The kit consists of a styrene tank castings and oil column, brass and white metal details, and laser-cut wood components.

HO

#27494




McCabe Machine Shop

The only way to keep rail equipment running is to be able to make replacement parts. Drill presses, mills, lathes, and other metal working equipment are used here. The standard and narrow gauge versions are basically the same with the floor section width being the difference to fit the track. The Standard Gauge version is shown.

The machine shop has an overall footprint of a scale 63' x 84'. The machine shop kit includes interior framing, flooring, positionable windows and doors, removable roofs, individual battens that can be left off for a board siding, shelving, and workbenches. Appropriate machinery is not included since many excellent pieces are already available from Rio Grande Models and others. This kit consists of accurate laser-cut wood & cardstock components with brass & white metal details. **#27488 HO #27487 HOn3**

| #17488 | O Scale | #17487 | On3/30 |
|--------|---------|--------|---------------|



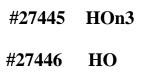
Two-Stall Engine House


This two-stall engine house is the second engine house built by the McCabe Lumber Company as their operations were expanded. The narrow gauge version, shown above, is large enough to accept a pair of HOn3 locomotives up to a scale 64' long. The standard gauge version can store a pair of 2-6-6-2s. On the standard gauge version, the additional 42' of length is added to the back leaving the shop in the same position and it also features a run-thru stall.

It features laser-cut parts with full interior framing detail, positionable windows, flooring, removable roofs, and a side workshop area. Workbenches, ladder, sawhorses, and 30+ brass and white metal details are included. Battens can be installed as shown or left off for a simple board siding look. The main building footprint on the HOn3 version is a scale 65.5' x 32' with 20' x 19.5' workshop and the HO standard gauge version, shown below, is a scale 106' x 34' with the same size shop.



This is a re-engineered and enlarged version of the old Coyote Draw Engine House. Locos not included.





B.T.S.





Car Repair Shop

Log cars take a lot of abuse and this is the place where they are patched and put back into service. Everything from minor repairs to major rebuilds can be handled here.

The car repair shop kit includes interior framing, flooring, positionable windows and doors, removable roof, individual battens that can be left off for a board siding, workbenches, ladders, and the usual assortment of brass and white metal details. Footprint is about a scale $37' \times 62'$.

The standard and narrow gauge versions are basically the same with the floor section width being the difference to fit the track. The Standard Gauge version shown includes a McCabe flatcar body that is being rebuilt; the Narrow Gauge version includes a narrow gauge flatcar being rebuilt.

#27485 #27486 HOn3 HO #17485 On3/30 #17486 O Scale





Shop Water Tank

Water is needed in the shops for various reasons and this tank provides it. In addition, it provides the water needed in case of a fire. This is the same style tank McCabe built over at the sawmill. It is a scale 37-foot high with a 14 square foot footprint.

This kit consists of laser-cut basswood, plywood, and cardstock, peel&stick shingle roofing, styrene, and detail castings. HO model shown; S & O versions feature a slightly taller tank.

#27497 HO #07497 S Scale #17497 O Scale

McCabe Rail Facility





McCabe Timber Gantry

Sitting in front of the car repair shop in the McCabe Rail Facility is the Timber Gantry. Used to unload parts and machinery, or lift a car for

repair, the gantry spans two tracks. Overall footprint is about a scale 35' x 65' including the tool shed. Clearance inside the gantry is a scale 23' high and 48' wide.


The tool shed has a removable roof, full interior framing, individual battens, storage shelves, and work bench. A wood ladder, sawhorses, and over 20 junk and clutter detail castings are also included.

This kit consists of accurate laser-cut wood & cardstock components, styrene, brass & white metal details, and a fully-assembled & rigged brass hoist.

#27491 HO

McCabe Rail Facility Office

One of the camp cars was taken into the shop, lifted off its trucks, rebuilt and converted into an office for the



boss of the rail facility. In addition to office space, it includes a bunk room. Overall footprint is



about a scale 42' x 20'.

The office has a removable roof, interior walls, basic office furniture (stove, four desks, six chairs, and two file cabinets), and over 20 detail castings. This kit consists of accurate laser-cut wood with brass & white metal detail castings.

#27493 HO

B.T.S. McCabe Lumber Co. Series McCabe Rail Facility

McCabe Water Tank

At the McCabe Lumber Company, the water tanks were not as sophisticated as those on Class 1 railroads. He just built his unsophisticated, open-top 20,000 gallon tank based upon several different prototype tanks.

The HO standard gauge version of the tank is shown in the photos. The bents of the HOn3 version are a scale 30" shorter in height; details and the tank are the same as the standard gauge version. The base of the tank has a scale 18' square footprint. See-thru 'water' is included with the kit.


This kit consists of accurate laser-cut wood with plastic & metal detail castings.

| #27490 #17490 | McCabe Water Tank McCabe Water Tank |
|------------------|--|
| | McCabe Water Tank McCabe Water Tank |









B.T.S. McCabe Rail Facility





McCabe Crew Quarters

Using old railcars for other uses is a standard practice around the logging lines. A place for the crew to rest was needed at the McCabe facility, and an old Pullman was acquired for that purpose. Lifting it off its trucks, removing all the brake gear, and adding a couple of oil heaters was all that was needed. One of these days, the crew will get around to painting it in the standard Oxide Red of the McCabe facility, but for now, the old Pullman Green will have to do.

The kit consists of a plastic car body, laser-cut basswood and plywood, and brass & white metal detail castings. Overall footprint is about a scale 95' x 15'.

#27498 HO McCabe Crew Quarters



McCabe Blacksmith Shop

Often a part needs to be repaired and in many cases, created from raw metal. The smith uses old, time-proven technology to repair, shape and form many of the parts needed around the facility.

The building has a removable roof, interior framing, workbenches, hearth, and over 22 detail castings. Overall footprint is about a scale 26' x 17'. This kit consists of accurate laser-cut wood with brass & white metal detail castings.

#27492 HO McCabe Blacksmith Shop

B.T.S.

McCabe Rail Facility





Discontinued! Order Soon - Very Few Left!



Derelict Shay

Nothing lasts forever, and this two-truck Shay has a crack in the firebox near the flue sheet that costs more to repair than the scrap value of the locomotive.

This kit is a bit different from the standard **B.T.S.** offering. It includes the basic parts needed to create a Shay under heavy repair or one ready for the scrap line. It is not the intent of this kit to build a complete Shay or one that will ever operate. The instructions will provide the steps of the basic assembly, and some suggestions for the final detailing. There are extra parts that can be used either on the loco or as some of the junk and clutter around the scene. There is no limit to the variations that can be created by adding or leaving off different parts and various pipes. Experiment with different looks and have fun.

The kit consists of injected styrene and white metal MDC Shay parts, laser-cut wood and styrene, and 20+ brass and white metal details. Available with either HO or HOn3 wheelsets.

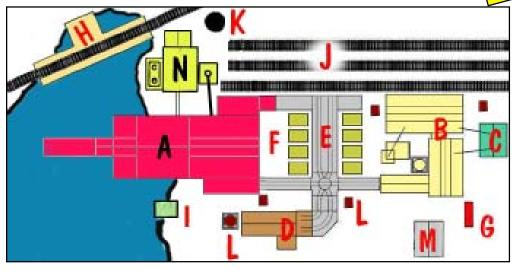
#28310 HO #28311 HOn3





McCabe Lumber Co. Series Sawmill Complex





| | НО | S | 0 |
|-------------------------------------|--------|----------|----------|
| A - Slatyfork Sawmill | #28300 | #08300 | #18300 |
| B - Planing Shed | #28225 | #08225 | #18225 |
| C - Sawdust Shed | #28220 | #08220 | #18220 |
| D - Drying Kiln | #28230 | #08230 | #18230 |
| E - Tramway & Storage Yard | #28250 | #08250 | #18250 |
| F - Drying Platforms | #28240 | #08240 | #18240 |
| G - Boxcar Storage Shed | #27507 | #07507 | #17507 |
| H - Log Dump | #28235 | #08235 | #18235 |
| I - Pump House | #28245 | #08245 | #18245 |
| J - Camp Cars, Set I, Five 40' Cars | #28265 | In Stock | In Stock |
| Camp Cars, Set II, Three 66' Cars | #28270 | In Stock | In Stock |
| K - Slash Burner | Coming | Coming | Coming |
| L - Fire Hose Storage & Tank | #28260 | #08260 | #18260 |
| M - Company Office | #28285 | #08285 | #18285 |
| N - Power House | #28295 | #08295 | #18295 |

McCabe Lumber Co. Series **B.T.S.**





Fire is a nasty thing for a lumber company. And while he hoped it was never used, John McCabe had the shop crew build a three-car fire train. This train was kept ready in the yard just in case. He also constructed additional water cars and used these on other parts of the line, but they could be added to the train in case of an emergency.

The firefighting car carries a supply of water and has the engine-powered pump on top to feed water to the rotating nozzle or the smaller hose. The pump can pull water from the additional water car or, by using the siphon hose on the side, from a convenient

Firefighting Car



Water Car



Tool Car




creek. The tool car provided a place to store the various firefighting tools such as shovels, buckets, additional hoses, etc. The firefighting and water cars were inspired by a car from the Pacific Lumber Co. The tool car is based on a Rayonier Lumber Company home-built car.

This Master Creations' kit consists of laser-cut basswood and plywood, and brass, plastic, & white metal detail castings. All versions are less trucks and


couplers. The tool car roof is removable and the interior bracing is inside. These are available direct only from **B.T.S.**


| #28275 | HO | 3-Car McCabe Fire Train |
|--------|----|-------------------------|
| #29276 | HO | McCabe Water Car |
| #19275 | 0 | McCabe Firefighting Car |
| #19276 | 0 | McCabe Water Car |
| #19277 | 0 | McCabe Tool Car |
| #09275 | S | McCabe Firefighting Car |
| #09276 | S | McCabe Water Car |
| #09277 | S | McCabe Tool Car |

The McCabe Lumber Company















Slatyfork Sawmill

The McCabe Lumber Co. Slatyfork Sawmill was built in 1933 after the Coon Gap Sawmill burned to the ground. Slatyfork is a double bandsaw mill that can handle the load! This Master Creations' kit consists of laser-cut basswood, plywood, and detail castings. Interior walls and floors are included. And the standard features of B.T.S. kits are there...



positionable doors and window sashes, slot and tab construction, brass door knobs, and well-engineered construction providing fast and easy assembly.

The sawmill interior kit is shown on the next page to fill up the insides. The building footprint as shown at the left below is about $115' \times 65'$. Add the loading dock seen at the left and the jackslip and the approx. footprint is $85' \times 175'$ - a very impressive building! Not shown in these photos are all the brass and white metal detail castings in





the kit! The sawmill is in stock. Check our web site for more photos!

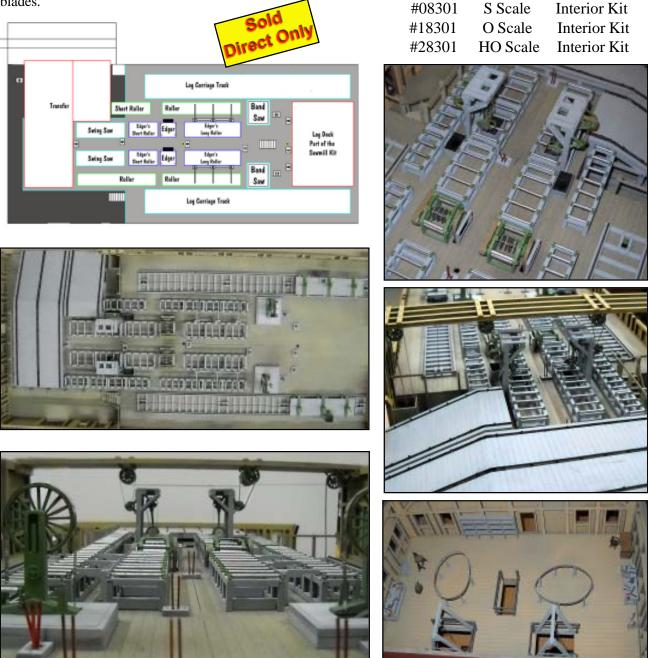
| #28300 | HO Scale |
|--------|----------------|
| #18300 | O Scale |
| #08300 | S Scale |



McCabe Slatyfork Sawmill Interior

A complete sawmill interior kit, including all the needed machinery for the double band saw mill and details for the sawfiler's area, figures, and assorted clutter, is now available. The interior kit also includes the overhead belt drive components and the transfer to bring the lumber down to the loading dock. Over 1,000 parts are in this kit to make the Slatyfork Sawmill interior complete.

Inspired by prototypes from R. R. Howell, Cordesmann Machine, and Corinth, these components have been designed to fit the Slatyfork Sawmill, but will work in many other situations as well. The kit consists of laser-cut basswood, plywood, cardstock, and brass, plastic, and white metal detail castings. The metal components of the band saw, edger, and swing saw are lost-wax brass castings that are already assembled ready for you to attach the blades.



The interior photos were taken in a cutaway O Scale sawmill to better show the components. The upper end of the jack slip and the two log decks are part of the sawmill kit and are not shown here or included in the interior kit. Figures, and additional junk and clutter in the sawfiler's area - above right, have yet to be installed.




McCabe Lumber Co. Planing Shed

The McCabe Lumber Co. has a Planing Shed; but it should be called a planing mill complex since it is now more than just a simple shed. The first version built by McCabe prior to the big fire was in fact just a simple shed, but no matter how big the operation has grown, the name still sticks!



The planing complex consists of the transfer shed, two planing buildings, boiler house, water tank, and loads of neat, realistic details! The McCabe Sawdust Shed is a perfect compliment to the Planing Shed. The Tramway & Storage Yard kit connects to the transfer shed.


This kit consists of laser-cut basswood, plywood, and cardstock, tarpaper roofing, brass and white-metal detail castings, and loads of character. The tabbed, well-engineered construction provides fast and easy assembly. The footprint is about 70' x 90'.



Kit includes all details shown except the track, ground cover, and background. More photos are on our web site at www.btsrr.com



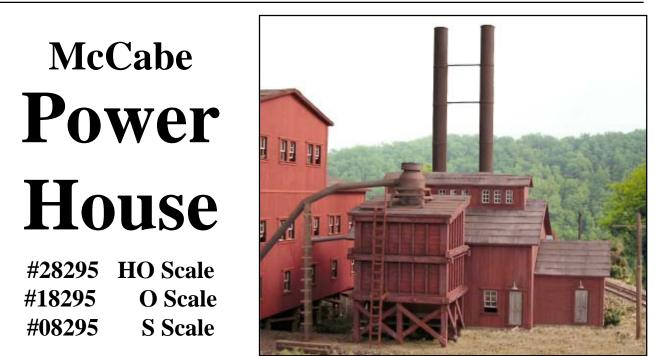
#08225 **S** Scale #18225 **O** Scale #28225 **HO Scale** $35' \pm 55'$ $3T \times 50'$ Transfer Shi



 $10^{\circ} = 40$







At the Slatyfork Sawmill, the power house is the thing that makes everything work. The original boiler house was rebuilt after the 1933 fire and the addition was added to the back to house larger boilers. Steam from these two boilers power the steam engines in the mill, and provide heat to the kiln. In 1940, the dynamo house was added to the side of the boiler house and a small steam engine was installed to turn the dynamos and generate electrical power. Sawdust from the bandsaws becomes fuel for the boilers and is stored in the large bin until needed.

This Master Creations' kit consists of laser-cut basswood, plywood, cardstock and 50+ detail castings. Interior walls and floors are included, as are several power poles and the large power junction behind the dynamo house. And the standard features of **B.T.S.** kits are there... positionable doors and window sashes, slot and tab construction, peel & stick window sashes, brass door knobs, removable roofs, and well-engineered construction providing fast and easy assembly. Boilers are not included, but if enough folks want them, perhaps a short run can be made; let us know!










Tramway & Storage Yard

The McCabe Lumber Co. Tramway connects the sawmill to the storage yard, drying kiln, and planing shed. It is a key feature of the complex. In this kit are the eight drying platforms, cart turntable, single and double track tramways, two carts, and the loading docks. As the lumber is cut



in the sawmill, it is stacked on four-wheel carts and pushed out on the tramway to the storage yard. There it is stacked on platforms and allowed to air dry. Layers of lumber are separated by thin boards to allow the air to circulate. At the McCabe facility, the loading dock for boxcars is part of the tramway.

This kit consists of laser-cut basswood, plywood, detail castings, and a very complex appearance. However, the wellengineered construction provides fast and easy assembly. Weathered rail and spikes are part of this kit, as are the laser-cut spike holes! And in the box are hundreds of pieces of pre-cut lumber for stacking in the yard. If the Drying Kiln is to be included in your complex, it will be easier to build the kiln and the tramway at the same time. The footprint is about 100' x 110'. And because of our engineering, it can be assembled in one of several different positions to better fit your layout. HO model is shown; some details may vary between scales.

| #18250 | McCabe Tramway & Storage Yard | O Scale |
|--------|-------------------------------|-----------------|
| #28250 | McCabe Tramway & Storage Yard | HO Scale |
| #08250 | McCabe Tramway & Storage Yard | S Scale |

In case the basic kit is not large enough to handle your specific needs, there are two add-on kits. The first add-on contains four additional drying platforms, more detail castings, and more pre-cut lumber.

| #18240 McCabe Drying Platforms | O Scale |
|--------------------------------|----------|
| #28240 McCabe Drying Platforms | HO Scale |
| #08240 McCabe Drying Platforms | S Scale |



And if you need additional tramway, the second add-on kit includes approximately scale 35' of single track tramway and scale 40' of double-track tramway.

| #18240 | McCabe Tramway Extension | O Scale |
|--------|--------------------------|----------|
| #28255 | McCabe Tramway Extension | HO Scale |
| #08255 | McCabe Tramway Extension | S Scale |



Two or more complete Tramway & Storage Yard kits can be combined as was done here photographically on the right.

Other layouts can be done to better fit your specific area.





Whether you have the Coon Gap Sawmill or the Slatyfork Sawmill, the McCabe series structures work with either one.

Sawdust Shed

 #08220
 S Scale

 #18220
 O Scale

 #28220
 HO Scale

At the sawmill, fine sawdust is created by the bandsaw blade, and lots of sawdust is created by the planers and other tools in the planing shed. That sawdust is stored in this shed until it is sold.

This kit consists of laser-cut basswood, plywood, and cardstock, tarpaper roofing, detail castings, and loads of character. The tabbed, well-engineered construction provides fast and easy assembly. The footprint is about 23' x 28'. Some details vary between scales.



Sawdust Shed - HO Version



Logging Wagon in HO

This HO Logging Wagon is a fully-assembled brass model made for us in Korea. Easy to paint as most of the parts of the prototype were wood. You will need two or three for any lumber operation, or just one for the back alley in any town.

#28504 HO Scale

Drying Kiln

The McCabe Lumber Co. now has a Drying Kiln. In the kiln, steam heat is piped through radiators generating a lot of dry heat that will dry out the lumber faster than air drying. Cartloads of lumber are rolled into the kiln, the doors closed and heat applied.

This kit consists of laser-cut basswood, plywood, and cardstock, tarpaper roofing, detail castings, and a very complex appearance. The tabbed, well-engineered construction provides fast and easy assembly.





The footprint is about 33' x 50' including 13' of deck on the front to join to the tramway. If the Tramway is to be included in your complex, it will be easier to build the kiln and the tramway at the same time. HO model shown; some details may vary between scales.

| #18230 | O Scale |
|--------|-----------------|
| #28230 | HO Scale |
| #08230 | S Scale |



Pump House

One item critical for the operation and survival of the sawmill complex is water. Water is pumped from the mill pond or river into storage tanks around the complex where it feeds the various boilers. This is the job of the pump house. The pumps, and the engines to drive them, are located in this house.

The pump house at the McCabe Lumber Co. seems to be the collection point for many pieces of junk and clutter including the 1876 Challenger Pump that has been removed from service. A pipe rack stands along a side of the pump house to hold the various leftover pieces of pipe. A floating dock stands beside the pump house in the mill pond in case there is work to do on the inlet pipes.

This kit consists of laser-cut basswood, plywood, and cardstock, tarpaper roofing, stone foundation, and over a dozen white metal and brass detail castings. The tabbed, well-engineered construction provides fast and easy assembly. The kit can be built as shown on the stone foundation, or on flatland with a timber foundation.

The footprint is about 24' x 28'. The HO model is shown; some details will vary between scales.

 #08245
 S Scale

 #18245
 O Scale

 #28245
 HO Scale



Log Dump

Fresh-cut logs are unloaded into the mill pond by leverage. Chains are run under the logs and connected to the large beam at the top of the slope. When the cable is pulled up by the hoist, the logs are flipped off the car into the pond.




John McCabe located an old Barnhart loader, got a new electric hoist, and cobbled them together to form the power for the dump. A common trestle was run out along the edge of the mill pond, and sloping beams were added to help ease the logs into the pond.

This kit consists of laser-cut basswood, plywood, and cardstock, corrugated roofing, and detail castings. The kit includes all the ties needed, but does not include the rail. It can be built as standard gauge, dual gauge, or narrow gauge. The footprint is about 110' x 55' and the length of the trestle can be reduced if space is short. The HO model is shown; some details may vary between scales.

Not all details are shown in the photos. When installed on the layout, there will be walkways to solid ground and cables running back to stumps to help hold the loader in place.

| #28235 | HO Scale |
|--------|----------|
| #18235 | O Scale |
| #08235 | S Scale |









Fire Hose Storage & Water Tank



Fire is the worst thing that can happen to a sawmill. And sadly, history shows that it happened often! With all that wood stacked around, sparks from the boiler house or a steam loco can get things going.

Since the first McCabe sawmill was lost to a fire, John McCabe decided to reduce the risk. A 38-foot high water tower was built strictly for the purpose of holding water just in case of fire. And six fire hose storage sheds were placed around the yard providing quick and easy access to fire hoses. Water was supplied to the sheds via underground pipes.

This kit consists of laser-cut basswood, plywood, and cardstock, tarpaper roofing, and white metal and brass detail castings. The tabbed, well-engineered construction provides fast and easy assembly. **Six hose storage sheds and one water tank are included.**



Use of these components is not restricted to the sawmill. They can be used around most other industries and in the rail yard. Footprint : Tank - 14' Sq. & Sheds - 6' x 7'

#28260 HO Scale #18260 O Scale #08260 S Scale

Company Office

The McCabe Company Office is the location of the sales reps, purchasing agents, accountants, clerks, and the office of John T. McCabe. It can be located right on the sawmill property or on main street in town.

This kit consists of laser-cut basswood, plywood, self-adhesive shingles, and detail castings. Interior walls and floors are included. And the standard features of *B.T.S.* kits are there... positionable doors and window sashes, slot and tab construction, and well-engineered construction providing fast and easy assembly. The footprint is about $18' \times 36'$.




 #08285
 S Scale

 #18285
 O Scale

 #28285
 HO Scale











McCabe's Backwoods Engine House

This little engine house is the perfect backwoods narrow gauge engine house for any logging operation. It is designed to fit small Heisler, Climax and Shay locomotives. It features laser-cut parts with full interior framing detail, positionable windows, and removable roofs that allow for full interior detailing. Footprint - 61' x 35' over the shop addition. It is 60 scale feet deep on the inside. Work benches, ladder, sawhorses, and a few drums and details are included.

| r | | | | | |
|--------|-----|--------|-----|--------|------|
| #07450 | Sn3 | #17450 | On3 | #27450 | HOn3 |
| | | | | | |



Camp Reynolds Cook House

The Westside Lumber Co. had a permanent logging camp at Reynolds and at the center was a large cook house. Approx. Size - 50' x 36'.

| #27475 | HO Scale |
|--------|----------|
| #17475 | O Scale |



LOGGING BUNKHOUSES

Logging Bunkhouses

This kit builds **three** portable logging bunkhouses similar to the style used by the West Side Lumber Co. They have removable roofs and are interior ready. Kit #20777 provides details for the interior of these bunkhouses in HO scale. Approx. Size - 22' x 13'.

 #07425
 S Scale

 #17425
 O Scale

 #27425
 HO Scale





MoW **Speeder**

Standard Gauge

The B.T.S. McCabe Lumber Co. MoW Speeder was built in the company shops. One day, the railroad superintendent realized that a larger speeder was needed for track maintenance and the order went out to the shop crew to get busy. An old boxcar body, a truck chassis, and some great planning on the part of the crew provided the main ingredients for a unique and handy speeder.



The body kit consists of laser-cut basswood, plywood, cardstock, and brass & white metal detail castings. The standard features of B.T.S. kits are there... positionable doors, slot and tab construction, brass door knobs, unique character, and wellengineered construction providing fast and easy assembly. And the driver, load, and decals are included!

The fully-assembled mechanism is American Made by David Hoffman! It features a sheet brass frame, lost-wax end beams and steps, NWSL gears and wheelsets. All are limited edition kits.

Narrow Gauge

| #28280 | HO Scale |
|--------|----------|
| #28281 | HOn3 |
| #08280 | S Scale |
| #08281 | Sn3 |
| #08282 | Sn2 |
| #08283 | Sn42 |
| #18280 | O Scale |
| #18281 | On3 |
| #18283 | On30 |





McCabe Log Car

What is a lumber company without log cars? McCabe built these cars in his shop, and they did the bulk of the work around the company for years. The car bodies are a scale 29' long.

This Master Creations' kit consists of laser-cut basswood, plastic & white metal castings. Archbar trucks and couplers are not included. There are three cars per package. #29277 HO Scale

McCabe Oil Car

With the need to transport lantern oil, machine oil, kerosene, and other fuels to the logging camps, McCabe took one of his log cars, an old Shay water tank, and some scraps to create his version of an oil car. Various lubes and scraps of wood were carried to the camps on this car.



This Master Creations' kit consists of laser-cut basswood, plastic, brass & white metal castings. Archbar trucks and couplers & decals are not included. **#29280 HO Scale**



McCabe Flatcar

McCabe had a dozen or so flatcars on the line. These were purchased second-hand and the records showing the original owners have long been lost. The car bodies are a scale 41'-6" long over the end beams and feature four truss rods.

This Master Creations' kit consists of laser-cut basswood and plywood with plastic and metal castings. Archbar trucks,
couplers & decals are not included.#29283HO Scale#19283O Scale#09283S Scale

Other McCabe Rolling Stock Coming!

#29278 HO Scale #29279 HO Scale #29281 HO Scale #29282 HO Scale McCabe Boxcar McCabe Sawfiler Car McCabe Crew Car McCabe Caboose









Bunk Car, Single Clerestory #29300



Bunk Car, Triple Clerestory #29301



Blacksmith Car



Office Car



Shower Car

Camp Cars, Set I

The McCabe Lumber Co. would not be complete without a set of logging camp cars. Logging camps had to be portable so the loggers could have easy access to the timber. The facilities included bunk cars, dining and kitchen cars, shower cars, and the necessary office and blacksmith car. These kits are based upon the standard gauge Rayonier Lumber Co. prototypes and are a scale 41' long and 14'-8" wide.

These cars will look great on a spur in the woods or parked on a couple of tracks near the sawmill. Narrow gauge modelers can simply build the cars and place them beside the track on stacks of timbers.

HO Set I #28265 - includes a Bunk Car (Single Clerestory), Bunk Car (Triple Clerestory), Shower Car, Office Car, and Blacksmith Car. The set includes the ramps and walkways.

Kits are less trucks and couplers - the sample models use archbar trucks and Kadee couplers.

HO Set II #28270 - includes the Cookhouse Car and two Dining Cars (one for each side of the cookhouse car.) The set includes the ramps and walkways. These cars are a scale 66' long and 14'-8" wide

The following Individual Cars are also available:

| #29300 | HO Scale | McCabe Bunk Car, Single Clerestory |
|--------|----------|------------------------------------|
| #29301 | HO Scale | McCabe Bunk Car, Triple Clerestory |
| #09300 | S Scale | McCabe Bunk Car, Single Clerestory |
| #09301 | S Scale | McCabe Bunk Car, Triple Clerestory |
| #09302 | S Scale | McCabe Blacksmith Car |
| #09303 | S Scale | McCabe Office Car |
| #09304 | S Scale | McCabe Shower Car |
| #19300 | O Scale | McCabe Bunk Car, Single Clerestory |
| #19301 | O Scale | McCabe Bunk Car, Triple Clerestory |
| #19302 | O Scale | McCabe Blacksmith Car |
| #19303 | O Scale | McCabe Office Car |
| #19304 | O Scale | McCabe Shower Car |
| | | |

S & *O* scale cars feature tar paper roofing.

Back of the Bunk Cars






Camp Cars, Set II

Kits are less trucks and couplers - the sample models use archbar trucks and Kadee couplers.

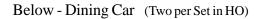
The following Individual S & O Scale Cars are also available:

| #09306 | S Scale | McCabe Cookhouse |
|--------|---------|-------------------|
| #09307 | S Scale | McCabe Dining Car |
| | | |
| #19306 | O Scale | McCabe Cookhouse |

Both sets consist of laser-cut basswood, plywood, and cardstock, corrugated roofing in the HO kits - tar paper in the S and O, and plastic, loads brass and white-metal detail castings. Positionable window sashes and doors are standard *B.T.S.* features. The tabbed, well-engineered construction provides fast and easy assembly. HO models shown; some details may vary between scales.



Above - Cookhouse



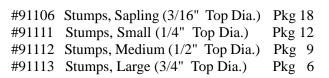








Useful in all scales!




HO Logging Details

| 20608 | Loggers Lube Can | Brass, Pkg (2) |
|-------|---------------------|----------------|
| 20610 | Broadax | Brass, Pkg (2) |
| 20611 | Saw Anvil | Pkg (2) |
| 20615 | Saw Swage | Brass, Pkg (5) |
| 20619 | Small Tong | Brass, Pkg (5) |
| 20625 | Large Tong | Brass, Pkg (4) |
| 20636 | Peavey | Brass, Pkg (2) |
| 20638 | Falling Ax | Brass, Pkg (2) |
| 20645 | Pickaroon | Brass, Pkg (2) |
| 20649 | Control Lever | Brass, Pkg (2) |
| 20655 | Large Band Wheel | Brass |
| 20657 | Bandsaw Drive Wheel | |
| 20658 | Knife Switch | Brass, Pkg (5) |
| 20659 | Headblock | Brass |
| 20673 | Claw Bar | Brass, Pkg (2) |
| | | |

B.T.S. structures TT Scale? Why Not!

For years, the folks modeling 1/10" have been watching other scales get new and improved products. Now, they also have laser-cut kits! Same great features and details of our HO line, just a little bit smaller. Other kits will be added to the line as time permits.



#37400 TT Scale

Flagstop Station

The perfect small town or wayside station for your pike! This depot is based on a southern prototype, but it is generic enough for nearly any location.

Basswood and cardstock components are laser-cut. Adhesive-back shingles and window sashes. Positionable doors and window sashes. Approx. Platform Size - 38' x 19'



Loading Dock

Ready for the team track! Either ramp can be left off for variety. Approx. Size - 16' x 78'



#37506 TT Scale



Willet's Supply Co.

Willet's Supply Company represents a small trackside firm dealing in just about anything! If they don't have it, you probably don't need it! Loading dock and freight doors are on the back and right side. Approx. Size - 45' x 24'

#37435 TT Scale

New River Yard Switcher Shed

The Milwaukee Road used this simple single-stall shed to store the local steam switcher. Then after the diesels came, the smoke jack was moved to the center. On the model, the smoke jack can be postioned in either location. The footprint is approximately 21' x 70'.


#37502 TT Scale Soon!



Assorted Stations



These structures are based upon real structures for the modeler who wants to model a specific area or road, and they will work well for many other lines also. All wood kits are laser-cut, but urethane and/or plaster is used where it works better.



DT&I Standard Station, Waiting Room Right Approx. Size - 22' x 45' #27118 HO Scale



DT&I Standard Station

According to the *Model Railroader* article, these stations were built by the Ohio Southern around the turn of the last century. Eight stations were built, some were mirror images placing the waiting room on either the left or right side, and most still existed into the late 1970's.

This kit consists of laser-cut basswood, plywood, and cardstock, detail castings, and loads of accurate details. The windows and doors are positionable; window sashes are self-adhesive wood to make glazing much easier. Interior partitions and floors are included. The tabbed, well-engineered construction provides fast and easy assembly. The footprint is about 22' x 45'. It is based upon the drawings in the Sept 1978 *Model Railroader*.

DT&I Standard Station, Waiting Room Left Approx. Size - 22' x 45' #27119 HO Scale

West of Bellevue, Ohio stands Green Springs Junction. Until around 1972, the NKP used this station. Over the years, the original depot was modified with large doors in the baggage room. The one on the front of the depot provided covered storage for a handcar.

This kit consists of laser-cut basswood, plywood, and cardstock, self-adhesive shingles, detail castings, and loads of character. It was based upon a Nickel Plate Road prototype. The doors are positionable, and floor and interior partitions are included. The tabbed, well-engineered construction provides fast and easy assembly. Approx. Size - 24' x 52'

#07162 S Scale #17162 O Scale #27162 HO Scale

Nickel Plate Road Green Springs Depot





Maryland & Pennsylvania Laurel Brook Station

Laurel Brook, Maryland was the location for this station and was used from around 1900 until 1954.

This kit consists of laser-cut basswood, plywood, and cardstock, selfadhesive shingles, detail castings, interior scribing and bench, and loads of character. It was based upon a Ma & Pa prototype. The tabbed, well-engineered construction provides fast and easy assembly. Approx. Size - 12' x 15'

#07171 S Scale #17171 O Scale #27171 HO Scale

East Broad Top



Orbisonia Station

Three Versions - 1908, 1935, 1955


S Scale O Scale

HO Scale - Planned!

#07127

#17127 #27127

B.T.S. is proud to offer the allimportant, magnificent Orbisonia Station - perhaps the one building that makes the E.B.T. the classy railroad that it is - in S scale and in O scale in the original, as-built 1908 version without the front canopy and restroom bay on the back, the 1935 version with the canopy and bay, and the final way the station looked in 1955 after the post office was moved to the south end and new doors were added.



B.T.S. structures

Coles Station

 #07124
 S Scale

 #17124
 O Scale

 #27124
 HO Scale



Saltillo Station #07123 S Scale

#17123 O Scale #27123 HO Scale



Our laser-cut kits offer the modeler an excellent combination of accuracy and ease of construction. With window and door openings cut out, slots and tabs for proper part alignment, and the ability to capture the varying board width as used by the East Broad Top, laser-cut kits are a must! Our kits feature

S Model Shown

individual upper and lower window sashes, interior floors and partitions (where known), different width boards on the gables, and an order board that is the correct E.B.T. version. Pressure-sensitive three-tab shingles and decals are included.

44' x 33'




According to Koehler and Gayvert in <u>Three Feet on the Panhandle</u>, the Waynesburg and Washington Railroad was a threefoot, narrow gauge line formed in 1875 in southwestern Pennsylvania. Acquired by the Pennsylvania Railroad in 1885, it was a steam railroad until 1933 when the last fire was dropped. Rail service continued until the late 1950's using gaspowered vehicles. For some time, the rolling stock even had PRR lettering!

Iams Station

Iams is located near milepost 20 about one-third of the way from Waynesburg to Washington, PA. The station is still standing as of 2003, but has been covered with corrugated siding. A 407' passing siding ran between the station and the main line. Very few photos of the station exist today. This kit consists of laser-cut basswood, cardstock, and plywood, styrene roofing, and correctly-spaced siding. Interior floors are included. Platform size - 44' x 28'.

HO Scale #27600





#27601

Deer Lick is located near milepost 19 on the Waynesburg & Washington. Consisting of two rectangular buildings connected end-to-end, it also features an angled covered loading dock on one end. This kit consists of lasercut basswood, cardstock, and plywood, and styrene roofing Interior floors are included.

West Amity Station

West Amity is located near milepost 12. The station was moved to a farm a few years ago, and converted to a storage building. This kit consists of laser-cut basswood, cardstock, and plywood, styrene roofing, and individual batten siding. Interior floor & wall is included. Platform size - 22' x 24'.

HO Scale #27603

Deer Lick Station

54

Footprint - 88' x 20'.

HO Scale

C&O in Thurmond, West Virginia

Thurmond is located in southern West Virginia, about 14 miles north-northeast of Beckley nestled on a small flat spot between the New River and Beury Mountain. Thurmond is unique because its 'main street' consisted of only a sidewalk beside the C&O main line.



Thurmond Crew Quarters

The Crew Quarters, according to the Library of Congress, Historic American Engineering Record (HAER) data, was built in 1927 and was located between the depot and engine house on the river side of the tracks. The larger side of the building housed trainmen and the smaller side housed enginemen. While each side had its own kitchen and locker room, there was a common toilet and washroom on the back. This building survived until 1984.

This kit consists of laser-cut basswood, cardstock, plywood, and positionable doors and windows. The tabbed construction and peel-and-stick three-tab shingles ease assembly. Interior floors and walls are included. In addition, both the original wood steps and the later concrete versions are included. The footprint is approximately 28' x 85'.

| #18120 | O Scale |
|--------|----------|
| #28120 | HO Scale |

Thurmond Depot

The depot, according to the Library of Congress, Historic American Engineering Record (HAER) data, was built in 1904 and expanded in 1914. This building survives today as part of the National Park Service who restored it in the 1990s.

This kit consists of laser-cut basswood, cardstock, plywood, and positionable doors and windows. The tabbed construction and peel-and-stick three-tab shingles ease assembly. Interior floors and walls are included. The footprint is approximately 25' x 152'.



Other Thurmond Structures will be added to the series!


C&O MD Cabin

Cabin was the name used by the C&O for their interlocking towers. Meadow Creek, WV was the home of MD Cabin on the New River Subdivision and controlled a crossover and access to the Sewell Valley Subdivision. It survived into the 1980s.

This kit was commissioned and approved by the Chesapeake & Ohio Historical Society and the Greenbrier Valley Model Railroad Club.

This kit consists of laser-cut basswood, cardstock, plywood, and positionable doors and windows. The tabbed construction and peel-and-stick three-tab shingles and window sashes ease assembly. Interior floors are included as are the screen door and oil tank. The overall footprint is approximately 32' x 30'.









C&O Quinnimont Freight Depot #17653 O Scale #27653 HO Scale

Located in Quinnimont, West Virginia, the freight depot originally had a 100' loading dock, but that was shortened possibly when the depot was moved further east from the initial location. This kit consists of laser-cut basswood, cardstock, plywood, and positionable doors and windows. The tabbed construction and peel-and-stick window sashes and battens ease assembly. The overall footprint is approximately 65' x 30'.

C&O Quinnimont **Passenger Depot**

#17652 #27652

O Scale **HO** Scale





Quinnimont, West Virginia is located in the New River Gorge on the C&O mainline. It was the location of a coal mine and coke ovens. The depot was moved to inside the wye and an addition, housing file storage and restrooms, was added to the back in the early 1920s. This kit consists of laser-cut basswood, cardstock, plywood, and positionable doors and windows. The tabbed construction and peel-and-stick window sashes ease assembly. Interior floor and walls are included. The overall footprint is approximately 52' x 36'.



C&O Quinnimont **Express Building**

O Scale #17651 #27651 **HO** Scale

In the early 1920s, the first small baggage and express building was erected in Quinnimont. Sometime after 1935, it was expanded to a four-door, 65' long building, and a canopy was added across the front. This kit consists of laser-cut basswood, cardstock, plywood, and positionable doors and windows. The tabbed construction and peeland-stick window sashes ease assembly. Baggage cart is included. The overall footprint is approximately 69' x 43'.



C&O Quinnimont **Section Car House**

| #17657 | O Scale |
|--------|----------|
| #27657 | HO Scale |

The standard drawing of the C&O Section Car House also listed it as a Tool House. Initially designed to house the small motor cars used by the maintenance workers, it later was used

for general storage after the motor cars were replaced by the hi-rail vehicles. This kit consists of laser-cut basswood, cardstock, and plywood and features interior framing and positionable doors. The overall footprint is approximately 13' x 20'.

C&O



Standard Section House#17654O Scale

#27654 HO Scale



Quinnimont Section House

| #17655 | O Scale |
|--------|----------|
| #27655 | HO Scale |

In 1902, the C&O developed a standard section house as a place for employees in remote areas to sleep. The two small rooms shared a central fireplace. These houses survived for many years and underwent various modifications; the standard version is based on the original drawings. The Quinnimont version was based on the three across the tracks from the Quinnimont depot and features different doors, windows, and trim.

This kit consists of laser-cut basswood, cardstock, plywood, and positionable doors and windows. The tabbed construction and peel-and-stick window sashes ease assembly. Interior floor and wall are included. The overall footprint is approximately 31' x 16'.



C&O Standard Section Car House

| #17657 | O Scale |
|--------|----------|
| #27657 | HO Scale |

The standard drawing of the C&O Section Car House also listed it as a Tool House. Initially designed to house the small motor cars used by the maintenance workers, it later was used for general

storage after the motor cars were replaced by the hi-rail vehicles. This kit consists of laser-cut basswood, cardstock, and plywood and features interior framing and positionable doors. The overall footprint is approximately 13' x 20'.



Baltimore & Ohio RR Fire Hose House

Fire is the nasty thing and sadly history shows that it happened often! So the railroads placed firefighting equipment around the rail yard in strategic places. Each fire hose house had a hydrant with one hose connected for quick action and other firefighting tools.

This kit was designed using the Baltimore & Ohio Railroad's standard maintenance of way drawing no. 7686 dated August 1906, and consists of laser-cut basswood, cardstock, and plywood with decals and brass castings. The overall footprint, including platform, is approximately a scale 6' x 6'. There are six fire hose houses in the HO scale kit and three in the O scale kit.

#17750 O Scale #27750

#27750 HO Scale

Great Northern 24' Berne Depot

The 24' square depot dated back to the 1800s, and was seen in several different configurations as they were upgraded and modified. This Berne, Washington depot was built around 1910, and was not retired until 1967. The depot had a waiting room/office, and living quarters for the station master.

The model depicts the depot prior to the addition of the freight door on the left side and



the use of corrugated metal roofing in place of shingles. The later version, with the freight door and corrugated roofing, will be offered later. The interior walls are included as is the basic furniture for the office and waiting room. The scale $16' \times 70'$ gravel platform is included.

This kit consists of laser-cut basswood, cardstock, and plywood with styrene, white metal, and brass castings. The tabbed construction, positionable peel-and-stick window sashes, and peel-and-stick three-tab shingles ease assembly. The overall footprint, including platform, is approximately a scale 70' x 47'.

| #17555 | O Scale |
|--------|----------|
| #27555 | HO Scale |



GN Ice House

Railroads needed to supply ice for drinking purposes in depots, offices, and passenger cars and for perishable freight service. Special insulated houses were built to store the ice during winter so it would be available all year long. This Great Northern Ice House was designed in 1892.

This kit consists of laser-cut basswood, cardstock, and plywood. The tabbed construction and peel-andstick three-tab shingles ease assembly. The overall footprint is approximately 27' x 51'.


| #17550 | O Scale |
|--------|----------|
| #27550 | HO Scale |

Behind the Scenes



The sad reality of model railroading is that there are space limitations on the layout. Tracks run close to walls, and real estate is reduced down to a matter of inches. Painted and printed backdrops visually extend the area, but often do not provide the level of detail desired. The Behind the Scenes series of kits will do the trick. These are designed to sit against the walls and backdrops that limit the layout and will give the extra detail desired.

HO Version Shown




Godfrey Lighting Supply

In a small Ohio town, T. Godfrey carries on the lighting supply tradition started by his father years ago. Handling everything from small knob-and-tube components up to Hollywood searchlights, if Godfrey does not have it, you don't need it!

The kit features laser-cut basswood, cardstock and plywood; tabbed, easy construction; loads of brass and white metal detail castings; positionable window sashes and doors; interior floors and walls; and in HO, a scale 81' x 15' Footprint. The O scale model is slightly condensed at a scale 76' x 15'.


| HO Scale | #27000 |
|----------|--------|
| O Scale | #17000 |




Welcome to **Cabin Creek**




This series includes the smaller laser-cut structures that follow the theme of Cabin Creek, a fictional town that supports the sawmill, pulp mill, railroad, or coal mine. These may be based upon real buildings or may be totally freelanced, but in either case, they will all work well together on most any layout.



SMALL STORE



RURAL CHURCH





GREELEY'S PLACE



BOOT REPAIR



POST OFFICE



CLEATOR'S GAS



BRANCHLINE WATER TANK



SLADE'S OFFICE - HO Version




Singer Watch Repair



EAST END GROCERY





CLEGG'S CABIN



Cabin Creek Series

Small Store

A simple, one-man operation that could house a drug store, hardware, post office, or just about anything. This design has survived the years, and can still be seen standing today.

This kit packs a load of detail into a footprint of only 12' x 20' and features tar paper roofing, complex window trim, and extremely easy assembly.

| S Scale | #07225 |
|----------|--------|
| O Scale | #17225 |
| HO Scale | #27225 |

Greeley's Place

Greeley's Place is typical of the backwoods cabin built to just provide basic shelter. There was nothing fancy about Greeley, and there certainly wasn't anything fancy about his place. He built it back before the "war to end all wars" with rejects from the local sawmill. No one has seen Greeley for some time now; it is rumored that he has taken up with a "city woman" down in the flatlands.

This kit consists of laser-cut basswood and plywood, individual battens and tar paper roofing. In addition, the battens can be left off to create a plain board cabin. The footprint is about 16' x 18'.

| S Scale | #07227 |
|----------|--------|
| O Scale | #17227 |
| HO Scale | #27227 |

Boot Repair Shop

The Boot Repair Shop is a most-necessary item in an area where miners, loggers, or railroad men work. Work boots were valuable tools to these guys.

The model was inspired by a photo of the original building that stood in California. A 1920-photo of it was shown in the May-June 1998 *Gazette*. The kit consists of laser-cut basswood, plywood, and matt board, tar paper roofing, signs, wire mesh, and detail castings. The footprint is about 15' x 24'.

| S Scale | #07230 |
|----------|--------|
| O Scale | #17230 |
| HO Scale | #27230 |

Post Office

Every small town has a post office. In many places, in addition to sending and receiving mail, it is the center gathering place in town where folks share information and gossip. This kit consists of laser-cut basswood, plywood, cardstock, adhesive-backed shingles, and detail castings. The footprint is about 16' x 26'.

| S Scale | #07233 |
|----------|--------|
| O Scale | #17233 |
| HO Scale | #27233 |

East End Grocery

The small grocery store helped rural America change from a farming community to an industrial center. The railroads, mills, and mines had long workdays which left little time for working the fields and gathering crops. A small garden was about all that could be handled. The grocery store stepped in and conveniently provided folks with the dry

goods, vegetables, and meat products needed to sustain life.

The kit consists of laser-cut basswood, plywood, and matt board, adhesive-backed shingles, signs, and basic interior components including counter, wood shelving, and assorted boxes and barrels. The footprint is about 18' x 34'.



S Scale #07226 O Scale #17226 HO Scale #27226

Rural Church

Sunday mornings found most of the Cabin Creek folks in their simple church getting the word. Hopefully, the word was strong enough to last all week long. From the top of the steeple to the simple porch and steps, this is typical of churchs in many small towns.

The kit consists of laser-cut basswood, plywood, cardstock, and detail castings. The footprint is about 20' x 52'.

| S Scale | #07232 |
|----------|--------|
| O Scale | #17232 |
| HO Scale | #27232 |

Branchline Water Tank

This is a freelanced model of an unsophisticated 20,000-gallon tank based upon several different prototype tanks. The height is about normal for use with narrow gauge, but it will work

well for smaller standard gauge locomotives. If a bit of extra height is needed, the ground under the tank can be raised.

The kit consists of laser-cut basswood, plywood, styrene, and detail castings. A sheet of laser-cut, see-through 'water' is included! The footprint is about 18' x 22'. S Scale #07114



Clegg's Cabin

A simple little cabin that features laser-etched nail holes, self-adhesive shingles and detail castings. Easy to build, this should be your first laser-cut kit. Approx. Size - 12' x 19'.

| S Scale | #07470 |
|----------|--------|
| O Scale | #17470 |
| HO Scale | #27470 |



Slade's Office

This kit makes a perfect small structure for use as an office of any sort or perhaps even a house! The kit consists primarily of four wall castings (White Metal in HO, Urethane in S & O) and several small detail castings. Laser-cut rafter tails, roof and porch are included. Approx. Size - 22' x 24'.

| S Scale | #07430 |
|----------|--------|
| O Scale | #17430 |
| HO Scale | #27430 |

Alfred, Bascom & Co. Hardware

The ABC Hardware store provided a means for making a living, and a small living quarters for the owners above the selling floor. In later years, the owners lived in a larger house, and gave the head clerk free room as part of his pay. Expansion after the great depression resulted in the addition of the office on the side. This kit consists of laser-cut basswood, plywood, adhesive-backed shingles, and signs. The footprint is about 45' x 45'.

| S Scale | #07228 |
|----------|--------|
| O Scale | #17228 |
| HO Scale | #27228 |

Cleator's Gas Station

This little gas station is based on an actual station from the late 1920's. The kit comes complete with gas pumps, island, station, color signs and other details for a fantastic model. The interior even stands ready for full detailing. Gas station detail kit # 20774 turns this kit into a fantastic model. Approx. Size - 22' x 11'.

HO Scale #27410



Flagstop Station

The perfect small town depot or wayside station for your pike! This depot is based on a southern prototype, but it is generic enough for nearly any location. Approx. Platform Size - $40' \times 19'$.

S Scale #07400 O Scale #17400 HO Scale #27400

Flagstop Platform

The small station usually had enough platform length to access the baggage and mail cars. Often, platforms were also located on the opposite side of the track. These platforms were designed to match the Flagstop Station or they can be used alone. Four per kit. Approx. Platform Size - 40' x 12'.

 S Scale
 #07402

 O Scale
 #17402

 HO Scale
 #27402



Flagstop Covered Platform

These platforms were designed to butt against the Flagstop Station or they can be used alone. Two per kit. Approx. Platform Size - $40' \times 15'$.

S Scale #07401 O Scale #17401 HO Scale #27401



Singer Watch Repair

Mr Singer was always busy keeping the railroad watches cleaned and keeping perfect time. Watch repair is always needed in any town. This kit consists of laser-cut basswood, plywood, and signs. Approx. Size - 14' x 27'.

| S Scale | #07234 |
|----------|--------|
| O Scale | #17234 |
| HO Scale | #27234 |

Company House

This company house was inspired by one from Pickshin, WV. The kit includes the piling to build it for a level surface or for a sloped location. Interior partitions are included as are positionable doors and windows. This kit consists of laser-cut basswood, plywood, and detail castings. Approx. Size - 31' x 35'.

| S Scale | #07237 |
|----------|--------|
| O Scale | #17237 |
| HO Scale | #27237 |





Above - L to R - Post Office, East End Grocery, Boot Repair, Small Store


L - R.... Kee's Chinese Laundry, Small Store, Boot Repair, Clegg's Cabin, Red Eye Saloon. Post Office is in the foreground.

Stop by Cabin Creek!

O scale versions shown. All kits are available in S and HO scales also!

Below... Handcar Shed, Flagstop Station







Cabin Creek Fire Station No.1

Fire is a problem for all towns, and Cabin Creek decided to spend the money and build a big fire station to replace the old volunteer fire house that burned down. Some speculate it was an inside job since the fire chief was smiling as flames took the old building. The town decided it would no longer be a volunteer operation, so the second floor has the space for on-duty firemen to eat and sleep. Interior floors and walls are included as are positionable doors and windows. This kit consists of laser-cut basswood, plywood, and detail castings. Footprint - scale 35' x 58' **HO #27235 O #17235**

Granny's Attic

The building was once a small garage that went out of business during the Depression. As things got better, an older man and wife purchased the building and turned into Granny's Attic antique store for the wife, and a furniture repair shop for the man. Interior floors are included as are positionable doors and windows. This kit consists of lasercut basswood, plywood, and detail castings. Footprint - scale 27' x 31' HO #27309 O #17309





Cabin Creek Powerhouse

In early days small communities depended upon the local mine or sawmill powerhouse to give them electricity. Inside the building would be a boiler to generate steam; it would be located under the stack. A generator run by that steam that produces electricity would be located closer to the gable end door. And there would also be some control panels to help route the power where needed. Coal for the boiler is delivered by rail or truck to the underground pit where a conveyor pulls it up into the powerhouse.

This kit consists of laser-cut basswood, plywood, and detail castings. Footprint - scale 51' x 31' O Scale #17239

Goin' Home Series



The "Goin' Home" series pays tribute to life in rural America during the first half of the Twentieth Century. Each of us has memories of our home town back when we were growing up. Life seemed sweeter, the summers were longer, and the trains were better. Makes you smile just thinking about it. Now you can recreate it on your layout. Future releases include many of the small town buildings that helped define our way of life.

While it is a freelanced structure, the Elliott & Sons Supply was based upon a tomato packing house in Sarasota, Florida. As for the model's use, well, that is up to you. The kit features laser-cut basswood, cardstock and plywood; tabbed, easv construction; loads of Detail Castings; laser-cut, self-sticking shingles & sashes; laser-etched nail holes; optional skylights; and a 40' x 60' Footprint.





Elliott and Sons Supply

#08106 #18106 #28106 S Scale O Scale HO Scale

Anderson Pulpwood Yard

At the yard, small truck loads of pulpwood, small logs cut into about five foot lengths, are loaded onto pulpwood cars for shipment out to the mill. Stacks of pulpwood can be seen around the yard waiting for the arrival of the next empty wood rack - slang for the pulpwood car.





The Anderson Pulpwood Yard kit includes the office, storage shed, truck scale, oil drum rack, two wood racks, signage, raw materials for pulpwood, and over twenty metal detail castings. Laser-etched nail holes, self-adhesive shingles and window sashes, and tabbed construction are features of this laser-created kit. Office and scale footprint is 34' x 40'.

| #07480 | S Scale |
|--------|----------|
| #17480 | O Scale |
| #27480 | HO Scale |





JUNIOR'S SHINER





PRITCHARD'S BARN

Willet's Supply Co.

Willet's Supply Company represents a small trackside firm dealing in just about anything! If they don't have it, you probably don't need it! Approx. Size - 45' x 24'

| S Scale |
|----------|
| O Scale |
| HO Scale |
| TT Scale |
| |

Babe's Diner

This charming Art Deco wonder captures the American diner of the past. America was once dotted with many such establishments before the appearance of modern fast food chains. Approx. Size - 50' x 20' **#27440 HO Scale**

Goin' Home Series

Junior's Shiner

A perfect little, "down by the tracks" mobile home fit for the 1930's to the present time. The kit includes venetian blinds, detail castings, and color awning. Approx. Size - 34' x 22'

#07405 S Scale #17405 O Scale #27405 HO Scale

Best Auto Garage

This kit makes a perfect ultra-detailed gas station and garage scene. Starting life as a livery stable, it changed with the times! It comes complete with an interior, lasercut parts, color decals, and loads of white metal and brass details. Approx. Size - 28' x 30'

#27415 HO Scale

Pritchard's Barn

This kit is just right for a small barn or a small shop-style building. It comes with a removable roof, full interior framing and detail castings. Approx. Size - 36' x 18'

| #07420 | S Scale |
|--------|----------|
| #17420 | O Scale |
| #27420 | HO Scale |



WILLET'S SUPPLY



BABE'S DINER

Goin' Home Series



Tobacco Barn

Tobacco has long been a staple part of the southeastern commerce. After picking, the tobacco leaves must be dried before selling. The leaves are strung together in bunchs and hung over poles in drying barns. This barn can be used either for drying or for storage of dried leaves. The inspiration for this kit is a barn that stood in South Carolina and was featured in *Railroad Model Craftsman*.

This kit consists of laser-cut basswood and plywood, and white-metal detail castings. The doors can be positioned open or closed. The footprint is about 35' x 26'.

| #07304 | S Scale |
|--------|----------|
| #17304 | O Scale |
| #27304 | HO Scale |







Shotgun House, Type I

Shotgun houses are so named because, supposedly, a shotgun fired through the front door would pass straight through the house and out the back door. Rooms were as wide as the house, and had doors that connected straight through. These were typically used as low-cost housing for the low-income workers of the South. Many are still in use today, and some have been restored to a level of grandure that did not exist when they were first built.


This kit consists of laser-cut basswood, plywood, and cardstock, optional porch, and detail castings. The windows and doors are positionable. The footprint is about $17' \times 52'$.

| #07300 | S Scale |
|--------|---------------------|
| #17300 | O Scale |
| #27300 | HO Scale |
| #27301 | HO Scale Three-Pack |

The Shanty

Based upon a still-standing southern Georgia sharecroppper's shack, the shanty is a typical small farm house. The outhouse is included as are laser-engraved nail holes, tar paper roofing, individual battens, and detail castings. Approx. Size - 44' x 24'.

> #07110 S Scale #17110 O Scale #27110 HO Scale



THE SHANTY



Goin' Home Series

Turner Metal Works

Mr Turner started a small machine shop right before the start of WWII, and his government contracts during the war helped his business grow and remain strong. Small to medium machining is done here by Turner and his small crew.

As with all B.T.S. kits, this kit is laser cut and engineered for easy





construction. It features interior floor and walls, positionable doors and windows, peel and stick shingles, and several possible variations... the roof vent can be left off, and the loading dock can be placed in an offset position to create space for a truck loading area.

This kit consists of laser-cut basswood, cardstock, and plywood. The footprint is a scale 40' x 39' over the dock and porch. A few details, such as pallets and ladders, are not shown in the photos.

| #07307 | S Scale |
|--------|-----------------|
| #17307 | O Scale |
| #27307 | HO Scale |

Vertical Storage Tank

Wood has been used for decades to create liquid storage tanks. The wood staves swell from the liquid and form a tight seal. Iron or steel bands keep the staves in place.

This tank is the same as found in the Hyde Pulp Mill Pump House kit and it can be used by itself or grouped in numbers. There are interesting possiblities for a clutter of piping (not included) connecting them together.

This kit consists of laser-cut basswood and plywood with styrene bands. The footprint is a scale 10' x 7.5' and it stands a scale 17' tall.

| #07307 | S Scale |
|--------|----------------|
| #17307 | O Scale |
| #27307 | HO Scale |





2nd Street Series

In many small towns across America, Main Street was the location for the businesses. First Street, one block over from Main, was where you could find the fancy town homes of the folks who owned the businesses on Main Street. Another block over, the homes were nice, but not quite as fancy as those on First St. This is where the clerks, salesmen, and other white-collar workers lived. The 2nd Street series will include a variety of single family homes.

#110 2nd Street

S Scale #07700 O Scale #17700 HO Scale #27700

"#110 2nd Street" is typical of the houses in all small towns across America dating from the early 1900's until today - Three bedrooms upstairs with living room and eat-in kitchen



downstairs. Shutters can be left off or attached. The sun&airoperated clothes dryer, aka clothes line, is included. This kit consists of laser-cut



basswood, cardstock, and plywood, peel&stick diamond shingle roofing, and positionable doors and windows. The tabbed construction eases assembly. Interior floors are included. Footprint is $19' \times 40'$.



#112 2nd Street

S Scale # 07701 O Scale #17701 HO Scale #27701

This house features two bedrooms and a bath upstairs. At some time in the past, a kitchen extension was added to the back of the house and the shingled roof was replaced with metal roofing. The sun&air-operated clothes dryer is included. This kit consists of laser-cut basswood, cardstock, styrene and plywood, and positionable doors and windows. The tabbed construction eases assembly. Interior floors and walls are included. Footprint is 17' x 34'.

#114 2nd Street

O Scale # 17702

S Scale #07702

HO Scale #27702

"#114 2nd Street" is more of a cottage than a house. Craftsman trim was added to make it look more fancy than it was. This kit consists of laser-cut basswood, cardstock, styrene and plywood, and positionable doors and windows. The tabbed construction and peel-and-stick three-tab shingles ease assembly. Interior floors and even a rocker for the porch are included. Footprint is 17' x 21'.



New River Yard Series **B.T.S.** structures

The Railroad Yard: a place filled with some very specialized buildings and lots of excitement. In our New River Yard, you will find the structures that make up the large rail division point. Roundhouses, offices, shop buildings, storage sheds, freight houses, locomotive service facilities, and lots more. Using prototype structures that have a generic look, we will be offering everything needed to build a complete rail yard.

New River Yard Freight House

#07500 S Scale #17500 O Scale #27500 HO Scale



Unless your company had its own rail siding, chances are good that your wagons or trucks carried your shipments to the railroad's freight house for shipment. At the freight house, the goods were logged in, the paperwork and billing done, and



the goods were stored until the next outgoing freight car was available. Incoming goods were handled the same way.

This is a variation of the CB&Q prototype. The footprint of the building is 74' x 20' with a 30' loading dock on the end. It can be built with scribed siding or board & batten.



New River Yard Narrow Gauge Boxcar Storage Shed

| #07507 | S Scale |
|--------|-----------------|
| #17507 | O Scale |
| #27507 | HO Scale |

There is never enough storage space in the yard. And the cheapest storage available is to use old, worn-out pieces of rolling stock. This shed is based upon the one that stood at the Sierra Railroad. The footprint is approximately 7' x 19'.

New River Yard Series **B.T.S.** structures

Two-Stall Engine House



This kit consists of laser-cut basswood, plywood, and cardstock, tarpaper roofing, detail castings, and loads of character. The tabbed, well-engineered construction provides fast and easy assembly. All doors and windows are positionable open or closed. Individual vent slats in the roof clerestory provide a very realistic feature while being easy to construct. Interior features include scribed flooring, scribed walls, roof framing, columns and beams, smoke funnels, work benches, and removable roof. *Note - the model shown is not quite finished; still have some details and weathering to add!!!*

The footprint of the building is 41' x 101' with a 12' x 24' Shop. Interior length of each stall is 96'. Room enough for a USRA 2-8-2 or 4-6-2.



#07508

S Scale



Rail, Ties, and Locos are not included!






B.T.S. structures New River Yard Series

MoW Shed #07501 S Scale #17501 O Scale #27501 HO Scale

Maintenance of Way, i.e., the maintenance of the track and roadbed requires the railroad to keep a stockpile of spikes, tie plates, switch stands, and other components.



This kit consists of laser-cut basswood, plywood, and cardstock, tarpaper roofing, detail castings, and loads of character. It was based upon an AT&SF prototype. The doors are positionable, and individual battens are included if board-andbatten siding is desired. The tabbed, well-engineered construction provides fast and easy assembly. The footprint is about 22' x 29'.



Handcar Shed #07503 S Scale

#17503 O Scale #27503 HO Scale

Track gangs needed a place to store their handcars when not in use as well as all their tools and supplies. Sheds with tracks quickly answered the need. The prototype for this model was near Delta, PA on the Maryland & Pennsylvania Railroad. The footprint is approximately 18' x 20'.

Single-Stall Switcher Shed

| #07502 | S Scale |
|--------|-----------------|
| #17502 | O Scale |
| #27502 | HO Scale |
| #37502 | TT Scale |
| | |

The Milwaukee Road used this simple single-stall shed to store the local steam switcher, then after the diesels came, the smoke jack was moved to the center. On the model, the smoke jack can be positioned in either location. The footprint is approximately 21' x 70'.






Signal Maintainers' Storage

Old rail cars were often used for storage. Here an old baggage car has been turned into the signal maintainers' storage facility; a place where signal heads, wiring, and other important components are kept handy. Kit includes a plastic body and roof with laser-cut wood components. Details include pallets, birds, signal heads, and assorted junk. Footprint is approximately 18' x 75'.

#27511

B.T.S. structures New River Yard Series



Elevated Crossing Shanty

Before the invention of automatic gate control at grade crossing, the heavy use crossings had a flagman on duty to lower the gates to protect lives. Some crossing shanties were elevated to give the flagman a better view. This crossing shanty is based upon one from the D&H that was still in use in the early 1960s.

This kit consists of laser-cut basswood, plywood, and cardstock, with white metal & plastic detail castings. The tabbed construction and peel-and-stick window sashes ease assembly. The footprint, over the roof eaves, is approximately 8' x 8'.

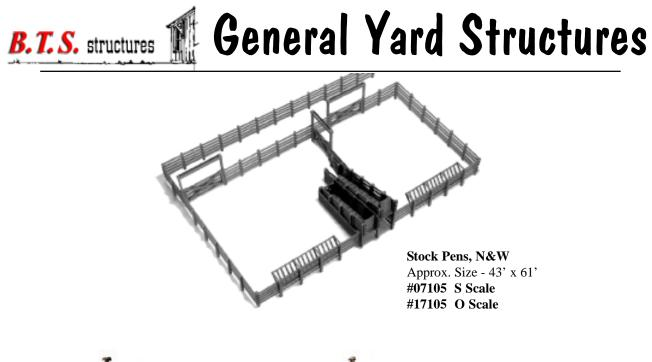
| #07505 | S Scale |
|--------|----------|
| #17505 | O Scale |
| #27505 | HO Scale |



Yardmaster Office

Old rail cars can be found in strange places. Here an old RPO has been turned into a yard office with an addition added to one end. The kit includes a plastic car body and roof with laser-cut wood components. Details include pallets, birds, drums, and assorted junk. Footprint is approximately 25' x 82'.







Team Track OfficeSouthern RailwayApprox. Size - 12' x 14'#07107S Scale#17107O Scale#27107HO Scale



 Tool Storage Shed

 Approx. Size - 12' x 14'

 #07112
 S Scale

 #17112
 O Scale

 #27112
 HO Scale



Crossing Shanty Approx. Size - 12' x 14' #07111 S Scale #17111 O Scale #27111 HO Scale

Utility Building Combo One each of 27107, 27111,27112 #27116 HO Scale



Loading Dock

Approx. Size - 16' x 85' #07506 S Scale #17506 O Scale #27506 HO Scale

LCL Ramp

Approx. Size - 12' x 32' #07509 S Scale #17509 O Scale #27509 HO Scale



ET&WNC






Original B&W photo above by Ed Bond was published in the Spring 1992 Blue Ridge Stemwinder and is used with permission from John R Waite

East Tennessee and Western North Carolina RR Co. Howe Thru-Truss Covered Bridge

According to the East Tennessee and Western North Carolina Railroad Historical Society publication, <u>The</u> <u>Blue Ridge Stemwinder</u>, the Hampton, TN covered thru-truss bridge was built in 1881 as on open bridge, then rebuilt and covered around 1892. The 118' bridge survived the abandonment of the line in 1950, but a few years later was torn down. Photos of the prototype can be seen in the Spring 1992 edition of the Stemwinder.

The model consists of laser-cut wood parts that build into a realistic, and very strong, bridge. The roof is removable for maintenance. Includes two stone walls for the abutments; rail and spikes are not included. Approx. Size - 18' x 118'





More Bridges & Trestles B.T.S. structures



Thru-Truss Covered Bridge



Based upon the East Tennessee and Western North Carolina Railroad, Hampton, TN covered thru-truss bridge, this 118' bridge has been widened and increased in height to handle standard gauge equipment.

The model consists of laser-cut wood parts that build into a realistic, and very strong, bridge. The roof is removable for maintenance. Includes two stone walls for the abutments; rail and spikes are not included. Approx. Size - 22' x 118'

#07141 S Scale


Works well for On30 also!!

Cheat Run Trestle

Not all trestles are tall or long. In many areas, small trestles are used to cross gullies and streams, and this one is about eight scale feet above the stream bed. The Cheat Run trestle is patterned after one built in 1906 in Illinois.

The model consists of laser-cut wood parts that build into a realistic, and very strong, trestle. Rail and spikes are not included. Approximate Size - 13' x 27'

- 07142 Cheat Run Trestle, S07143 Cheat Run Trestle, Sn3
- 17142 Cheat Run Trestle, O
- 17143 Cheat Run Trestle, On3/30
- 27142 Cheat Run Trestle, HO
- 27143 Cheat Run Trestle, HOn3/30





Estuary Trestle





The estuary is a partially enclosed body of brackish water where freshwater rivers and streams flow into it, and then mixes with the salt water of the open sea. While frequently not very deep, the estuarys are often wide. This trestle kit is patterned after one built in 1906 in Illinois, and the design is a basic standard of low trestle construction.

The model consists of laser-cut wood parts that build into a realistic, and very strong, trestle. Rail and spikes are not included. Approximate Size is a scale 14' x 90'.

| 07144 | S Scale |
|-------|----------|
| 17144 | O Scale |
| 27144 | HO Scale |

#07103

S Scale

Ballasted Deck Trestle



The original plans for this trestle are from the Atlantic Coast Line Railroad. First drawn in April 1930, the last

revision to the drawing was in July 1956. This type of trestle is still in mainline use in many places today with little modification, and is expected to survive for many more years.

| The model consists of laser-cut wood parts that build into a realistic, and very strong | #17103 | O Scale |
|---|--------|----------|
| trestle. Track and ballast are not included. | #27103 | HO Scale |
| Approximate Size - 16' x 50' | #37103 | TT Scale |

Best of the West!



The Old West! One of the best things in American history is the romance of the old west. Cowboys, dancehall girls, sodbusters, ranchers, cattle drives, rail heads, outlaws, and all the rest blend together to form a wonderful modeling opportunity. The expanding line of *B.T.S.* structures that honor the west makes this an easy task.



BUCK'S DYNAMITE BUILDING



RED EYE SALOON



KEE'S CHINESE LAUNDRY

Buck's Dynamite Building

This model features highly detailed simulated stone, brick and cement walls. The masters were done for us by the late Bill Turner of Arkansas Valley Scale Models. The building is unique and fits into any mining or logging scene. Walls are white metal castings. Approx. Size - 28' x 16'.

#27455 HO Scale

Red Eye Saloon

This unique false-front building represents a small saloon like those found in most western boom and logging towns from the mid 1800's to the 1950's. This kit has a small footprint allowing it to fit on any layout. Full color signs are included. Approx. Size - 15' x 25'.

#07460 S Scale #17460 O Scale #27460 HO Scale

Kee's Chinese Laundry

Our small Chinese laundry is like those found in most western towns from the mid 1800's to the 1950's. Many boom and logging towns had such establishments along the side streets.

This kit has a small office on the side. Full color signs are included. Approx. Size - 22' x 25'.

#07465 S Scale #17465 O Scale #27465 HO Scale

Other structures that fit the western look...

Cabin Creek Rural Church Cabin Creek Small Store Cabin Creek Slade's Office

B.T.S. War Between the States



Dictator Mortar & Flatcar #19506 O Scale #29506 HO Scale



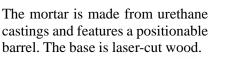
According to notes on **civilwaralbum.com**, a 13" mortar was used by Gen. Grant's forces during the siege of Petersburg. The mortar required 14 pounds of black powder to throw a 225 pound ball 2 miles into Petersburg. The ball was fused to explode at tree level and was filled with 11 pounds of powder. It was called the "Dictator". Originally mounted on a special reinforced flatcar, it was moved by Union forces by rail. Its use in the Petersburg siege was limited to four months, being fired only 218 times by the 1st Connecticut Heavy Artillery. Nobody knows what happened to the original "Dictator."

The flatcar body length is a scale 14'-2". The flatcar model consists of laser-cut wood and cardstock components with hardware in plastic and lost-wax brass castings. The O scale version includes truck parts for building it either in P48 or standard 5' O Scale. The mortar is made from urethane castings and features a positionable barrel. The kit includes the walkway and car stop shown in the photo as seen in the famous Petersburg photograph. This model is intended to be a static piece of scenery and is not designed for operation.

13" Mortar

 #17802
 O Scale

 #27802
 HO Scale





Boxcar Under Construction

Early freight cars required carpenters due to the largely wood construction. The boxcar internal framing makes an interesting sight in the rail yard.

The model features laser-cut wood. Sawhorses, ladders, and a couple of barrels are included.

| #27807 | HO Scale |
|--------|----------|
| #17807 | O Scale |



Direct Only War Between the States **B. T. S.** City Point Facility

City Point, Virginia was the home of a shipping port, and some interesting facilities of the US Military Railroad. While only a few photos are available, these show the growth of the rail facilities from the construction of the 9-loco engine house and twin water tank to the turntable and car repair house.

City Point Car House

The car house was a place for repair of rolling stock, and based upon the few photos available, was one of the last buildings added to the facility.

The model consists of lasercut wood and cardstock. Peel&stick shingles, positionable windows and doors, interior bracing,





individual battens, work benches, ladders, and a car under repair are included. The footprint is approx. 37' x 51'.

| #27803 | HO Scale | City Point Car House |
|--------|----------|----------------------|
| #17803 | O Scale | City Point Car House |

Future releases in the City Point series.... City Point Engine House City Point Machine Shop Add-on City Point Turntable

City Point image digitally cropped and processed from Library of Congress collection of original photo files.



B.T.S. War Between the States Direct On

Laser-cut wood and cardstock are used to create a series of cars and structures that saw service during the War between the States and on through the expansion of the West. Cars are based upon data from prototypes of both the North and the South. All car kits are less trucks, couplers, and decals.



Covered Wood Rick

Rick is an old agricultural term for a large quantity of hay or straw stacked into a rectangular shape for storage and covered at the top to protect it from weather. It seems likely that early railroader, fresh off the farm, looked at the piles of wood for the locomotives, and called them the same thing.

This kit will build two, scale 40' long ricks, or they can be combined into one of 80' length. The model features laser-cut wood components including laser-engraved nail holes, and material is included to create the cut firewood.

| #27800 | HO Scale | Covered Wood Rick (2-Pkg) |
|--------|----------|---------------------------|
| #17800 | O Scale | Covered Wood Rick (2-Pkg) |

Open Wood Rick

Rick is an old agricultural term for a large quantity of hay or straw stacked into a rectangular shape for storage and covered at the top to protect it from weather. It seems likely that early railroader, fresh off the farm, looked at the piles of wood for the locomotives, and called them the same thing.

This kit will build two, scale 40' long ricks, or they can be combined into one of 80' length. The model features laser-cut wood components including laser-engraved nail holes, and material is included to create the cut firewood.



#27801HO ScaleOpen Wood Rick (2-Pkg)#17801O ScaleOpen Wood Rick (2-Pkg)



City Point Twin Water Tank


City Point, Virginia was the home of a shipping port, and some interesting facilities of the US Military Railroad. This twin water tank was next to the engine house. The same design was used at other locations.

The model consists of laser-cut wood and cardstock. See-thru 'water' is included with the kit. The footprint is approx. 36' x 13'.

#27806HO ScaleCity Point Water Tank#17806O ScaleCity Point Water Tank

B.T.S. War Between the States Direct Only

Laser-cut wood and cardstock are used to create a series of cars that saw service during the War between the States and on through the expansion of the West. Cars are based upon data from prototypes of both the North and the South. All are less trucks, couplers, and decals.



USMRR Radial Roof House Car

About one-third of the freight rolling stock during the early 1860's was the house car, today called a 'boxcar.' The railroads were in the early stages of development, and so were the freight cars. House cars of this type with varying details were seen in many of the early war photos.

This radial-roof car allows the modeler some flexibility. The representative tin roof can be left off and a tar/canvas roof can be applied. The truss rods were just coming into popularity, and they varied between four truss rods, two on the outside of the car, two near the center beam, or none at all. The model will build into any of these versions. In addition, the model features the interior bracing, flooring, and positionable doors. The model features laser-cut wood and cardstock components with hardware in plastic and lost-wax brass. Less decals, trucks and couplers.

#29507 HO Scale USMRR House Car

#19507 O Scale USMRR House Car

USMRR Peaked Roof House Car

This peaked-roof car allows the modeler some flexibility. The truss rods were just coming into popularity, and they varied between four truss rods, two on the outside of the car, two near the center beam, or none at all. The model will build into any of these versions. In addition, the model features the interior bracing, flooring, and positionable doors. The model features laser-cut wood and cardstock components with hardware in plastic and lost-wax brass. Less decals, trucks and couplers.

#29515 HO USMRR Peaked Roof House Car #19515 O Scale USMRR Peaked Roof House Car





Laser-cut wood and cardstock are used to create a series of cars and structures that saw service during the War between the States and on through the expansion of the West. Cars are based upon data from prototypes of both the North and the South. All car kits are less trucks, couplers, and decals.





USMRR Conductor Car

Before the caboose, the Conductor Car was the place for the train captain to hang his hat. This car is patterned after ones seen in the few photos from the war era. Starting life as a standard house car, the roads added extra grab irons, steps, windows, and a stove inside. The boxes at the top corners were for the lanterns to help mark the end of the train.

The model features the interior bracing, flooring, and positionable doors and windows. The body length is a scale 25'-10". The model consists of laser-cut wood and cardstock components with hardware in plastic and lost-wax brass. Less decals, trucks and couplers.

#29513 HO USMRR Conductor Car

#19513 O USMRR Conductor Car

USMRR Stock Car

The open top cattle cars were used to transport livestock to feed the troops as well as for cavalry mounts. Since the beasts could handle the weather in the field, the logic was an open car would work well also. However, as time went on, roofs were installed. There are several photos that show cars with roofs added. This version is based on the open cattle car.

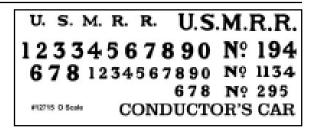
The model features laser-cut wood and cardstock components with hardware in plastic and lost-wax brass. Less decals, trucks and couplers.

> O Scale Civil War Era US Military RR Decal Set White decal set that can letter any two freight cars. #12715

HO sets are available from MicroScale Decal Co.



#19525O ScaleUSMR Stock Car#29525HO ScaleUSMR Stock Car



B.T.S. War Between the States Direct Only

Laser-cut wood and cardstock are used to create a series of cars that saw service during the War between the States and on through the expansion of the West. Cars are based upon data from prototypes of both the North and the South. All are less trucks, couplers, and decals.

USMRR Flatcars

The conflict that started in 1861 ushered in many new weapons and methods, and from that time on, warfare was changed by the advantage of the railroad. Troops and supplies were able to be moved quickly where needed. The US



Military Railroad was established to help coordinate the many small railroads into one large useful system. New rolling stock was ordered, and the flatcar, became one of the most versatile cars on the lines.

This nine-stake flatcar can be built with the brake wheel on the deck as shown or attached to the end sill. Both versions have been noted in photographs from the period. Wood stakes are included to help hold on any loads. Photos of these cars show loads of lumber, rail, barrels, and even piles of dirt! The model features laser-cut wood and cardstock components with hardware in plastic and lost-wax brass. Less decals, trucks and couplers.

#29509 HO Scale USMRR Nine-Stake Flatcar

^{#19509} O Scale USMRR Nine-Stake Flatcar



This five-stake flatcar features a deeper side sill than the nine-stake flatcar. Wood stakes are included to help hold on the loads. Photos of these cars show loads of lumber, rail, barrels, and even piles of dirt!



The model features laser-cut wood and cardstock components with hardware in plastic and lost-wax brass. Less decals, trucks and couplers.

- #29517 HO Scale USMRR Five-Stake Flatcar
- #19517 O Scale USMRR Five-Stake Flatcar

War Between the States **B. T. S.**

Laser-cut wood and cardstock are used to create a series of cars and structures that saw service during the War between the States and on through the expansion of the West. Cars are based upon data from prototypes of both the North and the South. All car kits are less trucks, couplers, and decals.

USMRR House Car #767

The one photo of the prototype found showed this car loaded with large sacks. No idea what they contained for sure, but perhaps grain was the load. The lettering in the photo was dark, so a light color was assumed for the car. The bars in the side windows, horizontal siding, and the chunky ladder on the side provide a unique look to this car.

The model features laser-cut wood and cardstock components with hardware in

plastic and lost-wax brass. Less decals, trucks and couplers. Decals are included in the O scale version.

#29523 HO Scale USMRR House Car #767

#19523 O Scale USMRR House Car #767

USMRR Open Cattle Car



The open top cattle cars were used to transport livestock to feed the troops as well as cavalry mounts. Since the beasts could handle the weather in the field, the logic was an open car would work well also. Sometimes these cars were used to transport troops.

The model features laser-cut wood and cardstock components with hardware in plastic and lost-wax brass. Less decals, trucks and couplers.

#29521 HO Scale USMRR Open Cattle Car

#19521 O Scale USMRR Open Cattle Car





B.T.S. War Between the States Direct Only

Laser-cut wood and cardstock are used to create a series of cars that saw service during the War between the States and on through the expansion of the West. Cars are based upon data from prototypes of both the North and the South. All are less trucks, couplers, and decals.



usmrr Gondola

The US Military Railroad was established to help coordinate the many small railroads into one large useful system. To this end, new rolling stock was ordered, and new methods were tried. This car features small sides attached to a flatcar thus forming perhaps the first gondola.

The model features laser-cut wood components with hardware in plastic and lost-wax brass. Less decals, trucks and couplers.





About one-third of the freight rolling stock during the early 1860's was the house car, today called a 'boxcar.' The railroads were in the early stages of development, and so were the freight cars. House cars of this type with horizontal siding was not seen as often as those with vertical siding.

The model features laser-cut wood components with hardware in plastic and lost-wax brass. Less decals, trucks and couplers.

| #29527 | HO Scale | USMRR Horizontal Sheathed House Car |
|--------|----------|-------------------------------------|
| #19527 | O Scale | USMRR Horizontal Sheathed House Car |

War Between the States - Southern Style!







Georgia RR House Car

Very little data exists for the Georgia Railroad cars. Only one known photo exists of this house car and a flat car. The model features the interior bracing, canvas roof, flooring, and positionable doors. The kit contains laser-cut wood and cardstock components with hardware in plastic and lost-wax brass. Less decals, trucks and couplers.

#29511 HO Scale GA RR House Car#19511 O Scale GA RR House Car

Georgia RR Flat Car

The flat car became one of the most versitle cars on the railroads. Only one known photo exists of this flat car.

The kit contains laser-cut wood components with hardware in plastic and lost-wax brass. Less decals, trucks and couplers.

#29519 HO Scale Georgia RR Flat Car#19519 O Scale Georgia RR Flat Car



War Between the States **B.T.S.**



Densmore Tank Car

#29605 HO Scale

#19605 O Scale

This tank car was designed and tested in 1865 by Amos and James Densmore in the Oil Creek Valley near Titusville, PA. A simple solution with two wood vats strapped to an A&GW flat car. The Densmore Oil Company was able to save \$170 off the shipping costs to New York using their tank car vs using individual barrels that had been the standard method of transport. Each tank held around forty-five barrels of oil, or about 1,700 gallons. By the summer of 1866, hundreds of these cars were in use.

The model features laser-cut wood with hardware in plastic and lost-wax brass. The paint scheme and lettering is speculation since no data has been found. Less decals, trucks and couplers.



A&GW 21' Flat Car

#29526 HO Scale #19526 O Scale

This flat car was by Amos and James Densmore as the test bed for their new tank car. The Atlantic and Great Western ran in western Pennsylvania and New York, and into eastern Ohio.

The model features laser-cut wood with hardware in plastic and lost-wax brass. The paint scheme and lettering is speculation since no data has been found. Decals shown are included in the kit. Less trucks and couplers.





Expansion Years Series

Laser-cut wood and cardstock are used to create a series of cars that saw service during the expansion years from 1865-1900. Cars are based upon data from prototypes of the period. In some cases, a generic version has been created. All are less trucks, couplers, and decals.



34' Radial Roof Box Car #29601 HO Scale

This car does not follow a specific prototype, but is based upon construction standards of the time and the small amount of data gathered from the few remaining drawings and many old photographs. It is based upon the B&O M-2 box car of 1870.

32' Radial Roof Box Car #29602 HO Scale

This car does not follow a specific prototype, but is based upon construction standards of the time and the small amount of data gathered from the few remaining drawings and many old



photographs. It is based upon the B&O M-2 box car of 1870 but has been shortened two scale feet. .



34' B&O M-2 Box Car #29425 HO Scale #19425 O Scale

This car is based upon the small amount of data available for the B&O M-2 box car of 1870.





Laser-cut wood and cardstock are used to create a series of cars that saw service during the expansion years from 1865-1900. Cars are based upon data from prototypes of the period. In some cases, a generic version has been created. All are less trucks, couplers, and decals.


30' Truss Rod Tank Car #29606 HO Scale



The first tank cars were just metal tanks strapped to a wood flat car built in the late 1860s.

This was before the time of air brakes and other safety features. The car featured link & pin couplers when built. This 5,000 gallon, 30' car is a fairly generic car inspired by a photo of one from the Cornplanter Oil Company that was located in Warren, PA. It would have been built in the 1870-80s.

The kit includes laser-cut wood components, a urethane tank, and brass & plastic detail parts. Less trucks, couplers and decals.



This early tank car was inspired by an early drawing for one that ran on the Central Pacific. The sparse documentation stated it was used in oil service. Technically, any liquid could be transported. This was before the time of air brakes and other safety features. The car featured link & pin couplers when built.

The model features laser-cut wood with hardware in plastic. Less trucks and couplers - Wizard Water Works decals are included.





Laser-cut wood and cardstock are used to create a series of cars that saw service during the expansion years from 1865-1900. Cars are based upon data from prototypes of the period. In some cases, a generic version has been created. All are less trucks, couplers, and decals.



PRR XA 28' Box Car

This car is a model of the PRR XA Box Car. This car was introduced in 1879 and was basically the 'standard box car' of 1870, but with a 7'-11" wide interior. The body length is 28' and had a capacity of 24,000 lbs.

The model consists of laser-cut wood and cardstock components with hardware in plastic and brass. Less decals, trucks and couplers. Decals are available separately.

| #29426 | HO Scale | PRR XA Box Car | #22719 HO |) PRR XA Decal Set |
|--------|----------|----------------|-----------|--------------------|
| #19426 | O Scale | PRR XA Box Car | #12719 O | PRR XA Decal Set |
| #09426 | S Scale | PRR XA Box Car | #02719 S | PRR XA Decal Set |



34' Truss Rod Flatcar

This flatcar was inspired by an early drawing for one that ran on the V&T. This was before the time of air brakes, and the car featured link & pin couplers when built. It is a very generic car that can be used on many lines. Stakes are included. The model features laser-cut wood with hardware in plastic. Less decals, trucks and couplers.

| #09603 | S Scale | 34' Truss Rod Flatcar |
|--------|----------|-----------------------|
| #19603 | O Scale | 34' Truss Rod Flatcar |
| #29603 | HO Scale | 34' Truss Rod Flatcar |



34' Truss Rod Gondola

The gondola is an offshoot of our 34' flatcar that was inspired by an early drawing for one that ran on the V&T. This was before the time of air brakes, and the car featured link & pin couplers when built. Adding additional stakes and the side and end boards created an early gondola. Two optional end sill steps are included. The model features laser-cut wood with hardware in plastic. Less decals, trucks and couplers.

| #09604 | S Scale | 34' Truss Rod Gondola |
|--------|----------|-----------------------|
| #19604 | O Scale | 34' Truss Rod Gondola |
| #29604 | HO Scale | 34' Truss Rod Gondola |

CLEAR CREEK MODELS

The Clear Creek line includes a series of HOn3 kits for the early rolling stock used in the West. All of these kits, other than kit 401, have been switched over to laser cut wood, injection molded plastic and brass parts to improve the quality and over all realism of the models. Detailed assembly instructions and drawings are provided. All are less trucks, couplers, and decals.



#29405 - DSP&P Tiffany Refrigerator Car The Tiffany Summer and Winter Car was one of the first cars built especially for refrigeration.



#29407 - DSP&P Flat\Gondola Car

This basic 26' car was the most widely used on the system. This kit provides parts for any one of the following cars: flat car, lime car, lumber cars, log car or coal loader.



#29403 - Colorado Central 24' Box Car The C.C. built 70 24' Box Cars with 24,000-lb. capacity.

These craftsman kits are less trucks, couplers and decals. In many kits, sufficient material is included to build one of several different versions.


These kits are not in production at this time. We are re-engineering them for easier construction and will get them back on the market as time allows.



CLEAR CREEK MODELS




#29415 - Russel Wheel & Foundry Skeleton Log Cars These cars were used with minor variations on a great number of Northwestern logging railroads such as Mich-Cal Lumber Co., Carter Brothers Lumber and the Feather River Lumber Company.



#29417 - D&RG 1878 Standard Box Car

The D&RG owned more of this 10-ton 24' box car than any other box car in it's history. The cars were also sold to the RGS, the Silverton Railroad and the Silverton Northern Railroad, and similar cars ran on the Nevada Central.



#29419 - RGS 24' Box Car

These 10-ton 24' box cars were built by the D&RG in 1881. The original series numbers were 3167 to 3279 on the D&RG. They were sold to the RGS in 1891.

These craftsman kits are less trucks, couplers and decals. In many kits, sufficient material is included to build one of several different versions.

These kits are not in production at this time. We are re-engineering them for easier construction and will get them back on the market as time allows.



#29413 - DSP&P, C&S 27' Box Car The 27' Box car was built in 1880-1881 for the DSP&P.



#29409 - CC Excursion Car

The Colorado Central Railroad rebuilt six of their 26' flat cars into excursion cars. The roof and sides were supported by either 12 or 16 stakes. Two benches were added that ran down the center of the car. Figures are not included.



#29411 - Covered Ore Car

This unusual car was built in the Colorado Central shops from a flat or gondola car. The car may have been used to haul black powder and/or other commodities.



#29401 - Silver Plume & Montezuma Ore Car The model represents a 3-ft. gauge, 18 ton ore car, similar to the smaller Gilpin Tramway 2-ft. gauge ore cars that hauled thousands of tons of gold ore from the mines to the mills.







In 1975, the Southern Iron and Equipment Co. started building a 52'-6", 100-ton gondola. Evans took over SIECO and continued building the cars through December 1981. A total of 1,730 cars were built with three minor body variations. This model represents the second version, and the most

common. The unpainted kits consist of high-quality, no-odor urethane castings for the body and frame, hidden weights, and brass & white metal brake components. Easy assembly with ACC or epoxy. Less decals, trucks, and couplers.

#19201 O Scale Evans Gondola

Correct lettering for the Evans Gon.... Maine Central Gondola Decals O Scale - #12720 S Scale - #02720

CNW Gondola Decals O Scale - #12721 S Scale - #02721



Depressed-Center Flatcar

Designed to carry heavy and/or tall loads, the 40', 90-ton depressed-center flatcar is a unique car that will attract attention. It can be used in mainline freight service or as part of a work train with a piece of heavy equipment on top.

The unpainted kit consists of high-quality, no-odor urethane castings for the body. The kit features brass & urethane brake components under both ends of the car. Less decals, trucks and couplers.

#19209 O Scale #09209 S Scale



The transformer is not included with the kit. The S scale version #04000 shown is available from *B.T.S.*!!





E.B.T. Three-Bay Steel Hopper in On3

Over 200 of these cars were used on the East Broad Top, with an average train length of eighteen cars. Each car handled 60,000 lbs of coal, and after the extensions were added, the capacity went to 70,000 lbs. Once the backbone of the E.B.T. fleet, about ten have been restored for excursion service, and several of these cars are today running on the Durango and Silverton in ballast service.



On3 kits consist of flat urethane body components with pewter and lost-wax brass details, and are less trucks and couplers. Decals are included. Brass Vulcan trucks with NWSL wheelsets are in stock now - the car is shown with C&BT Shop trucks.

#19102 3-Bay Hopper Car, 30-Ton, On3

#19103 3-Bay Hopper Car w/ Extensions, 35-Ton, On3

Both are available in money-saving 5-packs!






01100-Series Wood Caboose



#09011 D&RGW 1100-Series Wood Caboose, Standard Gauge, S Scale From 1927 to the mid-1960's, the rear of many Rio Grande freight trains was guarded by this wood caboose. From the first day of service to retirement, about the only changes made to these cabs were cast-steel side frame trucks replacing the arch bar trucks, ABreplacing the K-brake systems, and the flying Rio Grande replacing the 'Scenic Line' herald.

The #01100-series caboose is offered in a highly-detailed urethane kit and feature all the details from the K brake cylinder to the interior. The kits is less trucks, couplers and decals.



B.T.S. Car Shops

West Side Lumber Company Narrow Gauge Logging Flat Car

For most of the last century, the West Side Lumber Company hauled huge logs from the California forests on simple, small flat cars. A most flexible piece of equipment, these cars ended up being the basis for boxcars, cabooses, and utility flat cars on the WSLCo. The total number of these cars constructed was in excess of 300 units.

The kit consists of laser-cut wood and detail castings and is less trucks, decals, and couplers. Five packs are available.



This kit will built into a standard flat or the equipment flat as shown above.

| #29421 | HOn3 |
|--------|------|
| #19421 | On3 |
| #09421 | Sn3 |

Crane Tender

Tenders supplied steam locomotives with their needed coal and water. And these same needs were found in the steam-powered wreck cranes. Older tenders were transfered to wreck train service to feed the cranes. A simple

modification replaced the front drawbar connection with a standard coupler.

This model was inspired by a Wabash prototype. The coal carried was around 15 tons, and it had a 7,700 gallon water capacity.

The unpainted kit consists of high-quality, no-odor urethane castings with a single-piece body shell, Weaver trucks, and brass details. Easy assembly with ACC or epoxy. Less decals and couplers.

#19211 O Scale Crane Tender



M&PA Truss Rod Flat Car



The kit consists of laser-cut wood components designed for fast assembly. It includes plastic and metal detail castings and custom decals. Designed for Kadee S couplers, the kit is less trucks and couplers.

#09007 S Scale Ma & Pa 35' Flat Car

B.T.S. Posters and Signs

The following sets of full color posters are now available. Each set has 17 to 20 original color posters. Illustrations are much smaller than actual size. Many of these signs are offered in HO, S, and O scales, they have multiple uses in each scale. For example, the O scale version can be used as a billboard in HO scale. Or the HO version can become a handbill

Hurn of Century Women



#20906 HO Scale

Turn of Century Children



#20908 HO Scale

Business Variety I



S Scale #00926 #10926 O Scale #20926 HO Scale

Franz Falk Brewery Billboard

Business Variety II



S Scale #00928 #10928 O Scale #20928 HO Scale

Warning Signs

Blackamith

Blacksmith

#00930

#10930

S Scale

O Scale

#20930 HO Scale



#20910 HO Scale

Americana II



#20912 HO Scale

General Store II

22'-6" X 14'-6" HO #20916 #20918 42'-6" X 27 HO

General Store III



All Scales Modeling Materials

#91100 Scale Screen Wire - 270-mesh per inch with 0.0016 diameter wire. Approximately 12 square inches.

#91101 Phos. Bronze Scale Screen Wire - Each pack contains approximately 12 square inches.

#91105 Scale Hose - Fine rubber that acts and feels right for a piece of rubber hose. 12" per package.

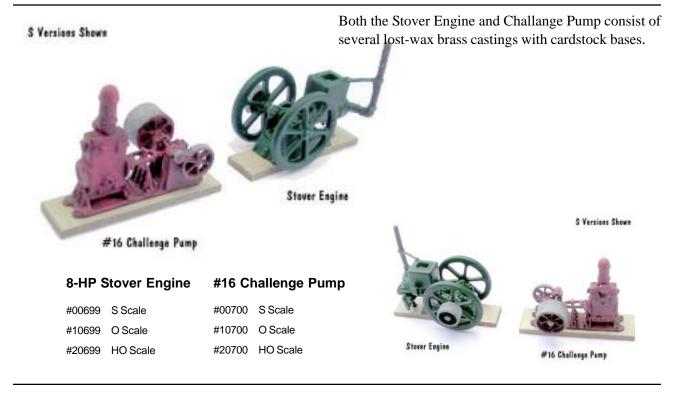
#91110 .0055 Magnet Wire - Ultra fine varnish-insulated, solderable, current-carrying magnet wire. This wire is perfect for exposed wiring jobs that need to have a "scale" conduit appearance. This wire can be painted with water-based paint. 3 ft/pack.

#20801 Metal Ridge Trim - Metal ridge trim is just like the ridge trim used on thousands of structures. It is formed of half-hard copper to a 12/12 pitch and it can be etched and/or painted. It is furnished in 8'-2" HO scale lengths allowing for a 2" overlap or more if desired. There are 6 pieces per package.

#91250 Miniature Lamp - Our lamps are only 1.5mm in size! They are designed for very long life. They accept only 1.5 volts for power. Exceeding this power level will destroy the lamp.

Interesting Details **B.T.S.**

We have hundreds of detail parts in stock, and more in development. All are in the price list at the back of the catalog.



And here are some of our many HO detail castings. These details make the difference between a common layout and a showcase. Complete list is in the back of this catalog. White metal castings are sold unpaint.



Figures



Our HO figures are individually packed, unpainted brass workers for your layout or diorama. They are cast in realistic poses. S & O scale figures, and some HO animals, are white metal.

"Men at Work"

| #20300 | Tom | (axe swinger) |
|--------|-----------|--------------------------|
| #20302 | Fred | (pick axe user) |
| #20304 | Bill | (holds a shovel well) |
| #20306 | Ted (s | tanding around) |
| #20308 | John | (with positionable arms) |
| #20310 | Jim | (with positionable arms) |
| #20312 | Valdean(o | outstretched arms) |
| #00312 | Valdean(o | outstretched arms) |
| #20314 | Arley | (lifting) |
| #00314 | Arley | (lifting) |
| #20316 | Tyrel | (walking) |
| #20318 | Joe | (truck driver) |
| #20320 | Logan | (kneeling worker) |
| #20322 | Art | (lifting) |
| #20324 | Sam | (hanging out) |
| #20326 | Chuck | (carrying) |
| #20328 | Dan | (lifting) |
| #20330 | Chris | (kneeling worker) |
| #20332 | Clint | (running bearded man) |
| #20334 | Festus | (standing) |
| | | |

#20300 Tom





#20304 Bill



#20310 Jim



#20306 Ted

#20312 Valdean #20314 Arley



#20308 John



#20316 Tyrel #20318 Joe

Animals

| #20618 #20651 #20682 #20736 #20750 | Rat StandingDog Skunk Small Bird Pigeon Chistan | Brass, Pkg (5) Brass, Pkg (2) Pkg (2) Pkg (4) Pkg (6) Pkg (4) |
|--|--|--|
| #20752 | Chicken | Pkg (4) |
| #20750 | Pigeon | Pkg (6) |



#20320 Logan



#20322 Art





#20324 Sam







#20332 Clint

#20334 Festus

#20328 Dan #20330 Chris

B.T.S. One-Niters

There are many structures that are more complex than a simple detail casting, and much less work than the easiest small building kit. They are the things that can be finished in just one evening of model building.

Oil Drum Rack

This is a laser-cut wood rack with two oil drums. Each package contains two rack/drum sets.



#03000 S Scale #13000 O Scale

#23000 HO Scale

Cable Reels

This is a laser-cut, scale four foot diameter, wood cable reel perfect for gondola loads or simply sitting around the junk pile. Each package contains four reels.

#03003 S Scale #13003 O Scale #23003 HO Scale

Outhouse, Standard

Laser-cut wood outhouses of a standard design. simple Complete with the one hole inside, and the familiar crescent moon on the positionable door. Each package contains two outhouses.

HO Scale #23004 #03004 S Scale #13004 O Scale

Crossbucks, N&W

Laser-cut wood crossbucks with proper decals for the Norfolk And Western. Each package contains four crossbucks. The signboard, a rectangluar piece that mounts below the crossbucks, can be left off as shown, or if used, we include the correct lettering for Virginia.

| #03001 | S Scale |
|--------|----------|
| #13001 | O Scale |
| #23001 | HO Scale |





Laser-cut wood crossbucks with

Crossbucks

decals. Each package contains four crossbucks. The signboard, a rectangluar piece that mounts below the crossbucks, can be left off as shown, or if used, two signboards can be lettered 'look out for the cars' and two 'look out for the locomotive.'

#03002 S Scale #13002 O Scale #23002 HO Scale



Gents & Ladies Outhouses

Laser-cut wood outhouses with special designs in the door - the moon is the ladies and the star is for the gents. Seems years ago, few people could read, so inns used these symbols. The men's outhouse fell into disrepair faster, and since men are more likely to simply use the

woods anyway, the gents outhouse was not always replaced. These are complete with the one hole inside and positionable door. Each package contains one of each style.

| ŧ23005 | HO Scale |
|----------------|----------|
| ŧ03005 | S Scale |
| <i>‡</i> 13005 | O Scale |

Rocking Chair

Laser-cut rocker that is right for any front porch. Each package contains four rockers.

HO Scale #23006 #03006 S Scale #13006 O Scale



Clothes Line

Laser-cut clothes line posts could be found behind every house up until a few years ago. Each package contains

four wood posts and line.

#23007 HO Scale #03007 S Scale #13007 O Scale





One-Niters **B.T.S.**

Upright Piano

Laser-cut wood is the only way to go to have a goodlooking piano. Each package contains one piano and stool.

HO Scale #23008 #03008 S Scale #13008 O Scale

Pinch-Toe Coffin

Laser-cut wood is used for two slightly different coffins. Each package contains two each style.

#23009 HO Scale #03009 S Scale #13009 O Scale

Fire Hose Storage Shed

Laser-cut wood and cardstock is used to create a storage shed for the fire hoses. Footprint is about 8' square over the roof eaves.

#03010 S Scale #13010 O Scale #23010 HO Scale

Workbench

Laser-cut wood work bench that is perfect for just about any location where folks use tools. The bench is a scale

eight feet long and thirty inches deep. Each package contains two benches.

#03011 S Scale #13011 O Scale #23011 HO Scale



Bench

Laser-cut wood bench is the type seen beside train station, in front of general stores,


and just about any place where someone needs to park for a few minutes. Two benches per pack.

#03012 S Scale



Pallets


Laser-cut wood pallets look great either as new ones or abused ones. Each package contains 16 pallets.



#03013 S Scale #13013 O Scale #23013 HO Scale

Board Fence

Laser-cut wood provides individual board construction. Each package contains 90 scale feet of Scale 6-foot high fence. (shown)




#13014 O Scale #03014 S Scale #23014 HO Scale6

Scale 9-foot high Fence, same style as above. #03019 S Scale #13019 O Scale #23019 HO Scale

Sawtooth **Board Fence**

Laser-cut wood provides individual board construction. Each package contains about 90 scale feet of scale 7-foot



#03029 S Scale #13029 O Scale

#23029 HO Scale

TITUTIO

Wood Ladders

Laser-cut wood ladders look great. Each package contains four ladders two different lengths.

#03015 S Scale #13015 O Scale

#23015 HO Scale

Wood Chairs, Straight

Laser-cut wood chairs look delicate and are easy to build. Each package contains four chairs.



#03016 S Scale #13016 O Scale #23016 HO Scale

Wood Captain's Chairs

Laser-cut wood chairs look delicate and are easy to build. Each package contains four chairs.

#03017 S Scale #23017 HO Scale #13017 O Scale





high fence and a gate.



Logger (Picnic) Table

This simple table, complete with the 'X' shaped legs, was a common feature in the logger's dining area. And they are still in use in many places. Laser-cut wood, of course. Each package contains one table and two benches.

#03018 S Scale #13018 O Scale #23018 HO Scale



Heavyduty Sawhorse

Ever see a shop without a bunch of these? Laser-cut wood, of course. Each package contains four sawhorses.

#03020 S Scale #13020 O Scale #23020 HO Scale



36" Round Table

Perfect for a bar or restaurant. Lasercut wood, of course. Each package contains four tables.

#23021 HO Scale #03021 S Scale #13021 O Scale

48" Round Table


#23022 HO Scale #03022 S Scale #13022 O Scale



Corrugated Cartons

Three different sizes of boxes ready to fold up and place on the loading dock. Laser-cut cardstock. Each package contains four of each size.

#03023 S Scale #13023 O Scale #23023 HO Scale



Billboard w/Slatted Base Franz Falk Sign

Scale 23' wide sign with legs and braces. Laser-cut wood. Each package contains one billboard.

#23025 HO Scale

Billboard w/Lattice Base McCabe Lumber Sign

Scale 23' wide sign with legs and braces. Laser-cut wood. Each package contains one billboard.



#23026 HO Scale

Concrete Rail Posts, N&W

A pair of these posts held two 33' long spare rails beside the mainline. Each package contains six pair of posts. Rail not included.

#23028 HO Scale #13028 O Scale




Shingles

These shingles are high quality laser-cut items! They are self-adhesive, non-coated paper stock and ready for painting in any desired color. There are two sheets per package which will cover approximately 14 square inches of roof; TT shingles cover approximately 7 square inches. The shingles are laser-cut in strips and peel away from the backing very easily, but be careful in handling them as they can adhere very quickly to each other. Paint the roof with the colors appropriate to your application.

| TT | HO | 0 | S |
|--------|--------|--------|--------|
| | #21000 | #11000 | #01000 |
| | #21004 | #11004 | #01004 |
| | #21006 | #11006 | #01006 |
| | #21008 | #11008 | #01008 |
| #31010 | #21010 | #11010 | #01010 |
| #31012 | #21012 | #11012 | #01012 |
| | #21014 | #11014 | #01014 |

Random Cedar Shingles Octagonal Shingles Diamond Shingles Sawtooth Shingles Three-Tab Shingles French Diamond Shingles Cedar Shake Shingles



~~~~~



#### HO Scale FREIGHT CAR DETAIL PARTS

| 22600  | Wood Floor, Athearn 52-Ft Gon, Laser Cut, Self Adhesive            |
|--------|--------------------------------------------------------------------|
| 22601  | Wood Floor, Ertl 42-Ft Gon, Laser Cut, Self Adhesive               |
| 22603  | Wood Deck, W&R SP&S/BN Bulkhead Flat, Laser Cut, Self Adhesive     |
| 22606  | Wood Deck, Ertl 40-Ft Flatcar, Laser Cut, Self Adhesive , w/Stakes |
| 22608  | Wood Deck, P2K 53' Flatcar, Laser Cut, Self Adhesive               |
| 22609  | Wood Deck, F&C E.B.T. Flatcar #73, Laser Cut                       |
| 22610  | Wood Deck, F&C E.B.T. Flatcar #100, Laser Cut                      |
| 22620  | Wood Deck, Red Caboose Sp 53'-6" Flatcar                           |
| 22621  | Wood Deck, Red Caboose 42' Flatcar                                 |
| 22622  | Roof Walk, Red Caboose X-29 Boxcar                                 |
| /22623 | Interior & Roof Walk, Red Caboose X-29 Boxcar                      |
| 22624  | Roof Walk, Red Caboose AAR SD Boxcar                               |
| 22625  | Interior & Roof Walk, Red Caboose AAR 10' Sd Boxcar                |
| 22626  | Interior, Red Caboose 4-3-1 10'-6" SD Boxcar '                     |
| 22627  | Interior & Roof Walk, Red Caboose AAR 10' DD Boxcar                |
| 22628  | Interior, Red Caboose 4-3-1 10'-6" DD Boxcar                       |
|        |                                                                    |

#### S Scale FREIGHT CAR DETAIL PARTS

| 02600 | Wood Floor, A.M. 52-Ft Gon, Laser Cut, Self Adhesive |
|-------|------------------------------------------------------|
| 02601 | Wood Floor A E 42 Et Con Loser Cut Solf Adhesive     |

| 02600 | Wood Floor, A.M. 52-Ft Gon, Laser Cut, Self Adhesive                                                                       | 00/00-                                                                                                                                                                                                                                                                                                                                                                                                                                                                                                                                                                                                                                                                                                                                                                                                                                                                                                                                                                                                                                                                                                                                                                                                                                                                                                                                                                                                                                                                                                                                                                                                                                                                                                                                                                                                                                                                                                                                                                                                                                                                                                                         |
|-------|----------------------------------------------------------------------------------------------------------------------------|--------------------------------------------------------------------------------------------------------------------------------------------------------------------------------------------------------------------------------------------------------------------------------------------------------------------------------------------------------------------------------------------------------------------------------------------------------------------------------------------------------------------------------------------------------------------------------------------------------------------------------------------------------------------------------------------------------------------------------------------------------------------------------------------------------------------------------------------------------------------------------------------------------------------------------------------------------------------------------------------------------------------------------------------------------------------------------------------------------------------------------------------------------------------------------------------------------------------------------------------------------------------------------------------------------------------------------------------------------------------------------------------------------------------------------------------------------------------------------------------------------------------------------------------------------------------------------------------------------------------------------------------------------------------------------------------------------------------------------------------------------------------------------------------------------------------------------------------------------------------------------------------------------------------------------------------------------------------------------------------------------------------------------------------------------------------------------------------------------------------------------|
| 02601 | Wood Floor, A.F. 42-Ft Gon, Laser Cut, Self Adhesive                                                                       | 02602                                                                                                                                                                                                                                                                                                                                                                                                                                                                                                                                                                                                                                                                                                                                                                                                                                                                                                                                                                                                                                                                                                                                                                                                                                                                                                                                                                                                                                                                                                                                                                                                                                                                                                                                                                                                                                                                                                                                                                                                                                                                                                                          |
| 02602 | Roofwalk, A.M. 40' Boxcar, Laser Cut                                                                                       | 1 min                                                                                                                                                                                                                                                                                                                                                                                                                                                                                                                                                                                                                                                                                                                                                                                                                                                                                                                                                                                                                                                                                                                                                                                                                                                                                                                                                                                                                                                                                                                                                                                                                                                                                                                                                                                                                                                                                                                                                                                                                                                                                                                          |
| 02603 | Roofwalk, Crown 40' Reefer, Laser Cut                                                                                      | CARDINE DE DE                                                                                                                                                                                                                                                                                                                                                                                                                                                                                                                                                                                                                                                                                                                                                                                                                                                                                                                                                                                                                                                                                                                                                                                                                                                                                                                                                                                                                                                                                                                                                                                                                                                                                                                                                                                                                                                                                                                                                                                                                                                                                                                  |
| 02604 | Roofwalk, PRS 40' Boxcar, Laser Cut                                                                                        | 1 1 1                                                                                                                                                                                                                                                                                                                                                                                                                                                                                                                                                                                                                                                                                                                                                                                                                                                                                                                                                                                                                                                                                                                                                                                                                                                                                                                                                                                                                                                                                                                                                                                                                                                                                                                                                                                                                                                                                                                                                                                                                                                                                                                          |
| 02605 | Roofwalk, PRS 40' Reefer, Laser Cut                                                                                        | Succession in which the real of the local division in which the local division is not the local division in th |
| 02606 | Floor, PRS 40' Boxcar, Laser Cut, Self Adhesive                                                                            | RE                                                                                                                                                                                                                                                                                                                                                                                                                                                                                                                                                                                                                                                                                                                                                                                                                                                                                                                                                                                                                                                                                                                                                                                                                                                                                                                                                                                                                                                                                                                                                                                                                                                                                                                                                                                                                                                                                                                                                                                                                                                                                                                             |
| 02607 | Floor, PRS 50' Double Door Boxcar, Laser Cut, Self Adh                                                                     | nesive                                                                                                                                                                                                                                                                                                                                                                                                                                                                                                                                                                                                                                                                                                                                                                                                                                                                                                                                                                                                                                                                                                                                                                                                                                                                                                                                                                                                                                                                                                                                                                                                                                                                                                                                                                                                                                                                                                                                                                                                                                                                                                                         |
| 02608 | Boxcar Interior, PRS 40' - 10'H, Laser Cut, Self Adhesive                                                                  | e                                                                                                                                                                                                                                                                                                                                                                                                                                                                                                                                                                                                                                                                                                                                                                                                                                                                                                                                                                                                                                                                                                                                                                                                                                                                                                                                                                                                                                                                                                                                                                                                                                                                                                                                                                                                                                                                                                                                                                                                                                                                                                                              |
| 02609 | Boxcar Interior, PRS 50' Double Door, Laser Cut, Self Ad                                                                   | dhesive                                                                                                                                                                                                                                                                                                                                                                                                                                                                                                                                                                                                                                                                                                                                                                                                                                                                                                                                                                                                                                                                                                                                                                                                                                                                                                                                                                                                                                                                                                                                                                                                                                                                                                                                                                                                                                                                                                                                                                                                                                                                                                                        |
| 02610 | Boxcar Interior, PRS 40' Double Door, Laser Cut, Self Ad<br>Note - Boxcar Interior kits include floor and four side walls. | dhesive                                                                                                                                                                                                                                                                                                                                                                                                                                                                                                                                                                                                                                                                                                                                                                                                                                                                                                                                                                                                                                                                                                                                                                                                                                                                                                                                                                                                                                                                                                                                                                                                                                                                                                                                                                                                                                                                                                                                                                                                                                                                                                                        |
|       |                                                                                                                            |                                                                                                                                                                                                                                                                                                                                                                                                                                                                                                                                                                                                                                                                                                                                                                                                                                                                                                                                                                                                                                                                                                                                                                                                                                                                                                                                                                                                                                                                                                                                                                                                                                                                                                                                                                                                                                                                                                                                                                                                                                                                                                                                |

02612 Roofwalk, PRS 50' Boxcar, Laser Cut

#### **O Scale FREIGHT CAR DETAIL PARTS**

| 12301 | Westinghouse Air Brake Set                                              |
|-------|-------------------------------------------------------------------------|
| 12302 | Air Hoses (Flexible) Pkg (4)                                            |
| 12600 | Wood Deck, Atlast 53'-6" Gondola, Self Adh.                             |
| 12608 | Wood Deck, Weaver Flat #U25XX, Self Adh.                                |
| 12610 | Boxcar Interior, Weaver 40' Double Door                                 |
|       | Note - Boxcar Interior kits include laser-cut floor and four side walls |
| 12611 | Wood Deck, Weaver War Gon #U17XX                                        |
| 12621 | Wood Deck, Red Caboose 42' Flatcar                                      |



## Freight Car Loads






for the B.T.S. Depressed Center Flat Car, but can be used on other cars or in a scene with a power house. The unpainted kits consists of high-quality, no-odor urethane castings, laser-cut wood for the bracing, brass wire, and signs. Easy assembly with ACC or epoxy.

#04000 S Scale

### **Transformer Load**

In 1939, Model Railroader ran a construction article for a depressed center flat car and the Allis-Chalmers Manufacturing Company transformer. A single photo showed the transformer strapped down on a CNW car. This photo and article was used to develop the transformer and the tie downs. This was designed





22912 Archbar Trucks, 5'-5" WB, HO Pr

## **Freight Car Trucks**

We picked up a bunch of the Roundhouse (MDC) plastic sideframe/bolster pieces.

Wheelsets are plastic.



22911 Fox Trucks, 5'-5" WB, HO Pr

### "Early Rail" Trucks

#### In use starting in the 1850s


These Made-in-the-USA brass kits feature NWSL blackened code 88 wheelsets with special order 2mm diameter axles to represent the lighter axles of the early days. Additional brass has been put into the bolster to provide some weight at a lower center of gravity. Soldering is recommended for some of the assembly, but epoxy or ACC will also work.



#22913 Archbar Trucks 4'-6'' WB, HO Pr



#22907 Woodbeam Trucks w/ bolster springs



#22910 Woodbeam Trucks w/o bolster springs

## S Scale Diesel Details



### S Scale Lost-Wax Brass Detail Castings

| 02001 |                             | $\mathbf{D}\mathbf{I}$ (2) | ¢       | 4.25  | 02051 |                                   | $\mathbf{D}$            | ¢       |        |
|-------|-----------------------------|----------------------------|---------|-------|-------|-----------------------------------|-------------------------|---------|--------|
| 02001 | Air Horn, Single Chime      | Pkg (2)                    | \$      | 4.25  | 02051 | 48" Pan-Top Fan                   | Pkg(2)                  | \$      | 5.75   |
| 02002 | Air Horn, Triple Chime      | Pkg(1)                     | \$      | 4.25  | 02052 | Cab Shades                        | Pkg(2)                  | \$<br>¢ | 3.00   |
| 02003 | Air Horn, Five Chime        | Pkg(1)                     | \$      | 4.25  | 02053 | Front-Hanging Bell                | Pkg (1)                 | \$      | 3.75   |
| 02004 | Exhaust Stacks              | Pkg (2)                    | \$      | 2.75  | 02054 | Air Tank Piping                   | Set                     | \$      | 4.25   |
| 02005 | Dynamic Brake Fan, 48"      | Pkg (1)                    | \$      | 3.75  | 02055 | Torpedo Tanks & Pipes             | Set                     | \$      | 12.00  |
| 02006 | MU Hoses                    | Pkg(16)                    | \$      | 4.75  | 02056 | Winterization Hatch, 36 In.       | Pkg (1)                 | \$      | 4.50   |
| 02008 | Number Boards               | Pr.                        | \$      | 2.75  | 02057 | Pilot Steps                       | 2 Pr                    | \$      | 5.50   |
| 02010 | Windshield Wipers           | Pkg (4)                    | Sol     | d Out | 02058 | Handbrake                         | Pkg (2)                 | \$      | 2.50   |
| 02012 | Steam Generator             | Set                        | \$      | 3.50  | 02059 | Wind Deflectors                   | Set                     | \$      | 1.50   |
| 02013 | Pyle Backup Light           | Pkg (2)                    | \$      | 1.75  | 02060 | Fuel Filler/ Sight Glass          | Set                     | \$      | 3.75   |
| 02014 | 34" Flat-Top Fans           | Pkg (4)                    | \$      | 6.25  | 02061 | Handrail Posts, GP-9 Ph III       | Pkg (28)                | \$      | 15.75  |
| 02015 | 36" Cap-Top Fans            | Pkg (4)                    | \$      | 6.25  | 02062 | Drop Steps                        | Pkg (2)                 | \$      | 2.50   |
| 02016 | Number Boards (PRR)         | Pr.                        | \$      | 2.75  | 02063 | Steam Lines, Early                | Pkg (2)                 | \$      | 3.00   |
| 02017 | Nose Door Light             | Pkg (1)                    | \$      | 1.75  | 02064 | Steam Lines, Folding              | Pkg (2)                 | \$      | 3.00   |
| 02018 | Door Handles                | Pkg (6)                    | \$      | 2.75  | 02065 | MU Stands, Early                  | Pkg (4)                 | \$      | 4.95   |
| 02019 | Windshield Wipers           | Pkg (4)                    | Sol     | d Out | 02066 | Handrail Posts, Early GP          | Pkg (28)                | \$      | 15.75  |
| 02020 | Fuel Filler/Sight Glass     | Pr.                        | \$      | 2.50  | 02067 | Winterization Hatch, 48in.        | Pkg(1)                  | \$      | 5.50   |
| 02022 | Classification Lights       | Pr.                        | \$      | 1.50  | 02068 | ALCo Truck Sideframe              | Pkg (4)                 | \$      | 45.00  |
| 02023 | Winterization Hatch         | Pkg (1)                    | \$      | 4.75  | 02069 | Cooling Coil                      | Pkg(1)                  | \$      | 5.00   |
| 02024 | Lift Rings, Nose            | Pkg (4)                    | \$      | 2.75  | 02070 | Hand Rails                        | Set                     | So      | ld Out |
| 02025 | Lift Rings, Roof            | Pkg (24)                   | \$      | 5.95  | 02071 | Lift Rings, Ends                  | Set                     | \$      | 1.75   |
| 02026 | Radio Antenna, Firecracker  | Pkg (3)                    | \$      | 2.75  | 02072 | End Grab Irons                    | Set                     | \$      | 2.25   |
| 02027 | Radio Antenna, Sinclair     | Pkg (2)                    | \$      | 2.75  | 02073 | Door Handles                      | Pkg (6)                 | \$      | 1.75   |
| 02028 | Barrel Headlight (SP/WP)    | Pkg (1)                    | \$      | 4.75  | 02074 | Fuel Tank End Brace               | Pkg (4)                 | \$      | 1.75   |
| 02029 | PRR Trainphone Posts        | Pkg(14)                    | \$      | 8.50  | 02075 | Fuel Tank Detail                  | Set                     | So      | ld Out |
| 02030 | Speed Recorder              | Pkg(2)                     | \$      | 1.75  | 02076 | P.R.R. Antenna Set                | Set                     | \$      | 11.75  |
| 02031 | Plow Pilot                  | Pkg(1)                     | \$      | 17.75 | 02077 | Air Horn, Three Chime             | Pkg(1)                  | \$      | 3.50   |
| 02032 | Winterization Hatch (CP,CN) | -                          | \$      | 4.75  | 02078 | Air Horn, Single Chime            | Pkg(2)                  | \$      | 2.75   |
| 02036 |                             | Pkg (2)                    | \$      | 3.00  | 02079 | Back-Up Light, Two Bulb           | Pkg(1)                  | \$      | 1.25   |
| 02037 | Rerail Frog Standard        | Pkg (2)                    | \$      | 3.50  | 02080 | Exhaust Stack                     | Pkg(1)                  | \$      | 1.00   |
| 02038 | Rerail Frog Batwing         | Pkg (2)                    | \$      | 3.50  | 02081 | Windshield Wiper                  | Pkg(2)                  | \$      | 2.25   |
| 02039 | Roof Overflow Pipes         | Pkg (4)                    | \$      | 1.50  | 02082 | Lift Rings/Bolts (Roof)           | Pkg (6)                 | \$      | 1.50   |
| 02040 | Wagon Wheel Antenna         | Pkg (1)                    | \$      | 1.75  | 02083 | Flag Holders                      | Pkg (2)                 | \$      | 1.00   |
| 02041 | Pyle Twin Signal Light      | Pkg (2)                    | \$      | 3.00  | 02084 | Sand Filler Hatches               | Pkg (4)                 | \$      | 2.50   |
| 02042 | Spark Arrestor, Non-Lifting | Pkg (2)                    | \$      | 4.50  | 02085 | Coupler Pads                      | Pkg (2)                 | \$      | 4.50   |
| 02043 | Spark Arrestor, Milw        | Pkg (2)                    | \$      | 6.00  | 02086 | Coupler Draw Bar Housing          | Pkg (2)                 | \$      | 2.50   |
| 02044 | Spark Arrestor, ATSF        | Pkg (2)                    | \$      | 4.50  | 02087 | Dynamic Brake Panel               | Pkg (1)                 | \$      | 9.50   |
| 02045 | Arm Rests                   | Pkg (2)                    | \$      | 2.25  | 02088 | Number Boards                     | Pkg(2)                  |         | ld Out |
| 02046 | Diesel Grab Irons           | Pkg (20)                   |         | d Out | 02089 | Battery Box Door                  | Pkg(2)                  |         | ld Out |
| 02047 | Coupler Pad (F Dummy)       | Pkg (20)                   | \$      | 4.50  | 02009 | Air Reservoir                     | Pkg(2)                  | \$      | 5.00   |
| 02048 | Spark Arrestor, Lifting     | Pkg(2)                     | \$      | 4.25  | 02090 | Air Filter Vent                   | $\frac{Pkg(2)}{Pkg(3)}$ | \$      | 4.00   |
| 02040 | MU Stand                    | Pkg(4)                     | \$      | 4.25  | 02071 |                                   | - 16 (3)                | Ψ       |        |
| 0204) | MU Stand, High              | Pkg(4)                     | Φ<br>\$ | 4.25  |       | 2069-02091 Are For FA-1, FA-2, FA |                         |         |        |
| 0_000 |                             |                            | ÷       |       | •     | work on other ALCo locomotives.   | Parts #0200             | 1-02    | .067   |

are for EMD E/F Units and Geeps



## **S Scale Rolling Stock Details**

### S Scale Lost-Wax Brass Detail Castings

#### **Passenger Car Detail Parts**

| 02401 | Passenger Steam Lines    | Pkg (2)  | \$<br>5.00  |
|-------|--------------------------|----------|-------------|
| 02402 | Brake Set                | 3-Pc Set | \$<br>6.50  |
| 02403 | Steam Traps              | Pr.      | \$<br>3.75  |
| 02404 | Mail Pouch Catchers      | Pr.      | \$<br>4.95  |
| 02407 | Brake Cyl, Torsion Bars  | 2 Pr     | \$<br>8.50  |
| 02408 | Water Tank Heating Coil  | Pkg (1)  | \$<br>3.75  |
| 02409 | Brake Cylinder           |          | \$<br>5.00  |
| 02410 | Distribution Valve       |          | \$<br>2.50  |
| 02411 | Generator W/Bracket      |          | \$<br>3.00  |
| 02412 | Air Reservoir Tank A     |          | \$<br>3.00  |
| 02413 | Blow-Down Steam 'E'      |          | \$<br>4.00  |
| 02414 | Bracket (8 Pc.)          |          | \$<br>2.00  |
| 02415 | Dual Air Signal Line     |          | \$<br>2.50  |
| 02416 | Slack Adjuster w/Pulley  |          | \$<br>4.00  |
| 02417 | Steam Blow Down          |          | \$<br>4.00  |
| 02418 | Water Tank               |          | \$<br>12.85 |
| 02419 | Roof Ventilators (30 pc) |          | \$<br>11.50 |
| 02420 | Battery Box A            |          | \$<br>9.75  |
| 02421 | Air Reservoir B          |          | \$<br>2.50  |
| 02422 | Battery Box B            |          | \$<br>9.25  |
| 02423 | End Stirrup              |          | \$<br>2.50  |
| 02424 | Battery Box C            |          | \$<br>3.00  |
| 02425 | Generator w/drive shaft  |          | \$<br>7.50  |
| 02426 | Battery Box D            |          | \$<br>10.75 |
| 02427 | Brake Lever on Bracket   |          | \$<br>4.00  |
| 02428 | Pullman Air Tank A       |          | \$<br>2.00  |
| 02429 | Pulley Handle            |          | \$<br>4.00  |
| 02431 | Pullman Air Tank B       |          | \$<br>3.00  |
| 02432 | Pullman Air Tank C       |          | \$<br>3.00  |
| 02433 | Pullman Air Tank D       |          | \$<br>2.50  |
| 02434 | Pullman Air Tank E       |          | \$<br>3.50  |
| 02435 | Pullman Air Tank F       |          | \$<br>3.00  |
| 02436 | Pullman Ice Box Control  |          | \$<br>3.50  |
|       |                          |          |             |

1 1000


#02425

#02407

#02442

| 02437 | Pullman Truck Chain Bracket (8)                | \$ | 2.00  |
|-------|------------------------------------------------|----|-------|
| 02438 | Pullman Air Tank G                             | \$ | 3.50  |
| 02439 | Pullman Ice Box A                              | \$ | 13.50 |
| 02440 | Pullman Ice Box B                              | \$ | 10.00 |
| 02441 | Pullman Marker Lamp Bracket                    | \$ | 1.50  |
| 02442 | Pullman Vent                                   | \$ | 3.00  |
| 02443 | Pullman Blow Down (2)                          | \$ | 3.00  |
| 02444 | Pullman Brake Levers                           | \$ | 2.00  |
| 02449 | Pullman Steps (4)                              | \$ | 7.95  |
| 02904 | Trucks<br>EBT Vulcan, Sn3 Pr<br>Less Wheelsets | \$ | 9.95  |
|       | Freight Car Detail Parts                       |    |       |
| 02301 | Westinghouse 'AB' Brake Set Set                | \$ | 7.25  |
| 00000 |                                                | ¢  | 1 2 5 |


| 02301 | Westinghouse 'Al  | B' Brake Se | et Set  | \$<br>7.25 |
|-------|-------------------|-------------|---------|------------|
| 02302 | Air Hoses (       | Flexible)   | Pkg (4) | \$<br>4.25 |
| 02303 | Brake Wheel, E.B. | T.          | Pkg (4) | \$<br>tos  |
| 02304 | Trailer Hitch Set |             | Pkg (1) | \$<br>9.95 |
| 02307 | Hopper Door Late  | ches        | Pkg (4) | \$<br>3.25 |
| 02308 | Caboose Marker I  | Lamps       | Pkg (2) | \$<br>3.00 |
|       |                   |             |         |            |



## **B. T. S.** Extra Detail Kits

All *B.T.S.* kits contain the basic components needed to build a better-than-average scene. Some of our kits include additional details to make them even more special. But for the folks who just have to have it all, we offer some Extra Detail Kits that will really bring any scene to life.

**#20774 Gas Station Detail Set** Includes two pumps, water can, island, oil bottles, hoist, decals & details for a complete garage scene.



**#20777 Logging Bunkhouse Details** White metal and laser-cut HO parts to detail the interiors of our bunkhouse kit #27425. The kit includes parts to detail three bunkhouses each with a stove, table, chairs, bunks, etc.

**#00805 S Scale Industrial Clutter** This kit contains over 30 details for use around a small industry. The parts are highquality castings and laser-cut parts including drums, crates, ladder, and pallets.

## Some Random Thoughts...

Thanks for taking the time to look through this catalog, and for your continued support of the *B.T.S.* products. As full-time hobby manufacturer, the main job is helping you enjoy your hobby. To do that, I am constantly working hard to insure that the products offered give you high quality, exceptional realism, hours of satisfaction, and an excellent value.

There are a lot of projects underway and, when they are announced, you will be as excited about them as I am now. One of the goals is to announce products just before they are ready to ship. In some cases, kits are on the shelf prior to the announcement being made!

Naturally, there are some things that are out of anyone's control, such as the challenges from the flu pandemic, and these can often delay a project; but it is constant work to reduce these potential delays by stockpiling some of the components that can cause outside delays. Your comments and suggestions are always welcome. Keep them coming!



And some of you know I went off on a new, creative tangent a couple of years ago; I am now a published novelist. Using my military experience with the Naval Investigative Service, I has published two miliary crime



fictiuon novels and the third in the series should be out later this year. These books are available online at **wadepublishing.com** and from Amazon, Barnes & Nobel, etc. Great way to spend time while waiting for the glue to dry on your latest *B.T.S.* kit!

Bill Wade, Jr.

*B.T.S.* Copyright 2024 No part of this catalog may be reproduced without written permission.

### January 1, 2024

### HO Scale

Note - Structure sizes are approximates and shown in Scale Feet **Prices are subject to change at any time! Check our web site.** 

| 23000<br>23001<br>23002<br>23003<br>23004<br>23005<br>23006<br>23007<br>23008<br>23009<br>23010<br>23011<br>23012 | Craftsman Kits - Buildings And S<br>Oil Drum Rack w/drums<br>Crossbucks, N&W<br>Crossbucks<br>Cable Reel, 4' Dia.<br>Outhouse, Standard<br>Outhouse, Gents & Ladies<br>Rocking Chair<br>Clothes Line<br>Upright Piano | Pkg (2)<br>Pkg (4)<br>Pkg (4)<br>Pkg (4)<br>Pkg (2)<br>Pkg (1 ea)<br>Pkg (4) | 8.95<br>8.95<br>8.95<br>6.95<br>6.95 | 27307<br>27309<br>27310<br>27400 | Craftsman Kits - Buildings And Struc<br>Turner Metal Works<br>Granny's Attic Antiques<br>Vertical Storage Tank<br>Flagstop Station | tures<br>40' x 39'<br>27' x 31'<br>10' x 7.5' | 59.95<br>69.95<br>tba |
|-------------------------------------------------------------------------------------------------------------------|-----------------------------------------------------------------------------------------------------------------------------------------------------------------------------------------------------------------------|------------------------------------------------------------------------------|--------------------------------------|----------------------------------|------------------------------------------------------------------------------------------------------------------------------------|-----------------------------------------------|-----------------------|
| 23001<br>23002<br>23003<br>23004<br>23005<br>23006<br>23007<br>23008<br>23009<br>23010<br>23011                   | Crossbucks, N&W<br>Crossbucks<br>Cable Reel, 4' Dia.<br>Outhouse, Standard<br>Outhouse, Gents & Ladies<br>Rocking Chair<br>Clothes Line<br>Upright Piano                                                              | Pkg (4)<br>Pkg (4)<br>Pkg (4)<br>Pkg (2)<br>Pkg (1 ea)<br>Pkg (4)            | 8.95<br>8.95<br>6.95<br>6.95         | 27307<br>27309<br>27310<br>27400 | Turner Metal Works<br>Granny's Attic Antiques<br>Vertical Storage Tank                                                             | 40' x 39'<br>27' x 31'                        | 69.95                 |
| 23002<br>23003<br>23004<br>23005<br>23006<br>23007<br>23008<br>23009<br>23010<br>23011                            | Crossbucks<br>Cable Reel, 4' Dia.<br>Outhouse, Standard<br>Outhouse, Gents & Ladies<br>Rocking Chair<br>Clothes Line<br>Upright Piano                                                                                 | Pkg (4)<br>Pkg (4)<br>Pkg (2)<br>Pkg (1 ea)<br>Pkg (4)                       | 8.95<br>6.95<br>6.95                 | 27310<br>27400                   | Vertical Storage Tank                                                                                                              |                                               |                       |
| 23003<br>23004<br>23005<br>23006<br>23007<br>23008<br>23009<br>23010<br>23011                                     | Cable Reel, 4' Dia.<br>Outhouse, Standard<br>Outhouse, Gents & Ladies<br>Rocking Chair<br>Clothes Line<br>Upright Piano                                                                                               | Pkg (4)<br>Pkg (2)<br>Pkg (1 ea)<br>Pkg (4)                                  | 6.95<br>6.95                         | 27400                            | -                                                                                                                                  | 10' x 7.5'                                    | tba                   |
| 23004<br>23005<br>23006<br>23007<br>23008<br>23009<br>23010<br>23011                                              | Outhouse, Standard<br>Outhouse, Gents & Ladies<br>Rocking Chair<br>Clothes Line<br>Upright Piano                                                                                                                      | Pkg (2)<br>Pkg (1 ea)<br>Pkg (4)                                             | 6.95                                 |                                  | Elagston Station                                                                                                                   |                                               |                       |
| 23005<br>23006<br>23007<br>23008<br>23009<br>23010<br>23011                                                       | Outhouse, Gents & Ladies<br>Rocking Chair<br>Clothes Line<br>Upright Piano                                                                                                                                            | Pkg (1 ea)<br>Pkg (4)                                                        |                                      |                                  |                                                                                                                                    | 40' x 19'                                     | 44.95                 |
| 23006<br>23007<br>23008<br>23009<br>23010<br>23011                                                                | Rocking Chair<br>Clothes Line<br>Upright Piano                                                                                                                                                                        | Pkg (4)                                                                      | 6 05                                 | 27401                            | Flagstop Covered Platform, 2-Pack                                                                                                  | 40' x 15'                                     | 23.95                 |
| 23007<br>23008<br>23009<br>23010<br>23011                                                                         | Clothes Line<br>Upright Piano                                                                                                                                                                                         | • • •                                                                        | 6.95                                 | 27402                            | Flagstop Platform, 4-Pack                                                                                                          | 40' x 12'                                     | 16.95                 |
| 23008<br>23009<br>23010<br>23011                                                                                  | Upright Piano                                                                                                                                                                                                         |                                                                              | 4.95                                 | 27405                            | Junior's Shiner                                                                                                                    | 30' x 22'                                     | 34.95                 |
| 23009<br>23010<br>23011                                                                                           | 1 0                                                                                                                                                                                                                   | Pkg (2)                                                                      | 5.95                                 | 27410                            | Cleator's Gas                                                                                                                      | 22' x 11'                                     | 31.95                 |
| 23010<br>23011                                                                                                    | D's als Tax O aff's                                                                                                                                                                                                   | Pkg (1)                                                                      | 7.95                                 | 27415                            | Best Auto Garage                                                                                                                   | 28' x 30'                                     | 79.95                 |
| 23011                                                                                                             | Pinch-Toe Coffin                                                                                                                                                                                                      | Pkg (4)                                                                      | 6.95                                 | 27420                            | Pritchard's Barn                                                                                                                   | 36' x 18'                                     | 44.95                 |
|                                                                                                                   | Fire Hose Storage Shed                                                                                                                                                                                                | Pkg (1)                                                                      | 4.95                                 | 27425                            | Logging Bunkhouses, 3-Pack                                                                                                         | 22' x 13'                                     | 39.95                 |
| 23012                                                                                                             | Workbench                                                                                                                                                                                                             | Pkg (2)                                                                      | 5.95                                 | 27430                            | Slade's Office                                                                                                                     | 22' x 24'                                     | 29.95                 |
|                                                                                                                   | Bench                                                                                                                                                                                                                 | Pkg (2)                                                                      | 4.95                                 | 27435                            | Willet's Supply                                                                                                                    | 45' x 24'                                     | 49.95                 |
| 23013                                                                                                             | Pallets                                                                                                                                                                                                               | Pkg (16)                                                                     | 4.95                                 | 27440                            | Babe's Diner                                                                                                                       | 20' x 50'                                     | 49.95                 |
| 23014                                                                                                             | Board Fence, 6' high                                                                                                                                                                                                  | 90' Long                                                                     | 6.95                                 | 27445                            | Two-Stall Engine House, HOn3                                                                                                       | 65' x 32'                                     | 129.95                |
| 23015                                                                                                             | Wood Ladders                                                                                                                                                                                                          | Pkg (4)                                                                      | 7.95                                 | 27446                            | Two-Stall Engine House                                                                                                             | 106' x 54'                                    | 169.95                |
| 23016                                                                                                             | Wood Chairs, Straight                                                                                                                                                                                                 | Pkg (4)                                                                      | 4.95                                 | 27450                            | Backwoods Engine House, HOn3                                                                                                       | 38' x 64'                                     | 69.95                 |
| 23017                                                                                                             | Captain's Chair                                                                                                                                                                                                       | Pkg (4)                                                                      | 4.95                                 | 27455                            | Buck's Dynamite Building                                                                                                           | 28' x 16'                                     | 33.95                 |
| 23018                                                                                                             | Logger (Picnic) Table                                                                                                                                                                                                 | Pkg (1)                                                                      | 4.95                                 | 27460                            | Red Eye Saloon                                                                                                                     | 15' x 25'                                     | 23.95                 |
| 23019                                                                                                             | Board Fence, 9' high                                                                                                                                                                                                  | 90' Long                                                                     | 9.95                                 | 27465                            | Kee's Chinese Laundry                                                                                                              | 22' x 25'                                     | 25.95                 |
| 23020                                                                                                             | Sawhorse, Heavyduty                                                                                                                                                                                                   | Pkg (4)                                                                      | 4.95                                 | 27470                            | Clegg's Cabin                                                                                                                      | 13' x 20'                                     | 19.95                 |
| 23021                                                                                                             | 36" Round Table                                                                                                                                                                                                       | Pkg (4)                                                                      | 6.95                                 | 27475                            | WSLCo Camp Reynolds Cookhouse                                                                                                      | 50' x 36'                                     | 59.95                 |
| 23022                                                                                                             | 48" Round Table                                                                                                                                                                                                       | Pkg (4)                                                                      | 6.95                                 | 27480                            | Anderson Pulpwood Yard                                                                                                             | 24' x 40'                                     | 59.95                 |
| 23023                                                                                                             | Corrugated Cartons, 3 sizes                                                                                                                                                                                           | Pkg (12)                                                                     | 2.95                                 | 27485                            | McCabe Car Repair Shop, HOn3                                                                                                       | 61' x 37'                                     | 79.95                 |
| 23025                                                                                                             | Billboard, Slatted Base, Falk Sign                                                                                                                                                                                    | Pkg (1)                                                                      | 9.95                                 | 27486                            | McCabe Car Repair Shop, HO                                                                                                         | 61' x 37'                                     | 79.95                 |
| 23026                                                                                                             | Billboard, Lattice Base, McCabe Sign                                                                                                                                                                                  | Pkg (1)                                                                      | 9.95                                 | 27487                            | McCabe Machine Shop, HOn3                                                                                                          | 63' x 84'                                     | 94.95                 |
| 23028                                                                                                             | Concrete Rail Posts, N&W                                                                                                                                                                                              | Pkg (6 pr)                                                                   | 5.95                                 | 27488                            | McCabe Machine Shop, HO                                                                                                            | 63' x 84'                                     | 94.95                 |
| 23029                                                                                                             | Sawtooth Fence                                                                                                                                                                                                        | 90' Long                                                                     | 12.95                                | 27489                            | McCabe Water Tank, HOn3                                                                                                            | 18' Sq.                                       | 49.95                 |
| 23020                                                                                                             |                                                                                                                                                                                                                       | •                                                                            | 5.95                                 | 27490                            | McCabe Water Tank, HO                                                                                                              | 18' Sq.                                       | 49.95                 |
|                                                                                                                   | Storage Shelves                                                                                                                                                                                                       | Pkg (2)                                                                      |                                      | 27491                            | McCabe Timber Gantry                                                                                                               | 35' x 65'                                     | 99.95                 |
| 24095                                                                                                             | Hyde Pulp Mill - Encore Kit                                                                                                                                                                                           | 180' x 95'                                                                   | 459.95<br>329.95                     | 27492                            | McCabe Blacksmith Shop                                                                                                             | 26' x 17'                                     | 59.95                 |
| 24105                                                                                                             | Cabin Creek Coal Tipple - Encore Kit                                                                                                                                                                                  | 102' x 174'                                                                  |                                      | 27493                            | McCabe Rail Facility Office                                                                                                        | 42' x 20'                                     | 59.95                 |
| 27000                                                                                                             | Godfrey Lighting Supply (Bldg Flat)                                                                                                                                                                                   | 81' x 15'                                                                    | 89.95                                | 27494                            | McCabe Oil Tank                                                                                                                    | 13' x 33'                                     | 69.95                 |
| 27103                                                                                                             | Ballasted Deck Trestle                                                                                                                                                                                                | 50' Long                                                                     | 29.95                                | 27495                            | McCabe Sand House & Tower                                                                                                          | 17' x 37'                                     | 69.95                 |
| 27107                                                                                                             | Team Track Office                                                                                                                                                                                                     | 12' x 14'                                                                    | 16.95                                | 27496                            | McCabe Speeder Shed                                                                                                                | 20' x 40'                                     | 49.95                 |
| 27110                                                                                                             | The Shanty                                                                                                                                                                                                            | 24' x 44'                                                                    | 54.95                                | 27490                            | McCabe Shop Water Tank                                                                                                             | 14' Sq.                                       | 29.95                 |
| 27111                                                                                                             | Crossing Shanty                                                                                                                                                                                                       | 12' x 14'                                                                    | 16.95                                | 27498                            | McCabe Crew Quarters                                                                                                               | 95' x 15'                                     | 69.95                 |
| 27112                                                                                                             | Tool Storage Shed                                                                                                                                                                                                     | 12' x 14'                                                                    | 15.95                                | 27500                            | New River Yard Freight House                                                                                                       | 27' x 80'                                     | 69.95                 |
| 27116                                                                                                             | Utility Building Combo (1 ea. 27107, 2                                                                                                                                                                                | ,                                                                            | 44.95                                | 27500                            | New River Yard MoW Shed                                                                                                            | 22' x 29'                                     | 24.95                 |
| 27118                                                                                                             | DT&I Std Station, Waiting Rm Rt                                                                                                                                                                                       | 22' x 45'                                                                    | 49.95                                | 27501                            | Single-Stall Switcher Shed                                                                                                         | 22 x 29<br>21' x 70'                          | 24.95<br>59.95        |
| 27119                                                                                                             | DT&I Std Station, Waiting Rm Lt                                                                                                                                                                                       | 22' x 45'                                                                    | 49.95                                | 27502                            | New River Yard Handcar Shed                                                                                                        | 18' x 20'                                     | 29.95                 |
| 27123                                                                                                             | E.B.T. Saltillo Station                                                                                                                                                                                               | 46' x 43'                                                                    | 59.95                                |                                  |                                                                                                                                    |                                               |                       |
| 27124                                                                                                             | E.B.T. Coles Station                                                                                                                                                                                                  | 26' x 30'                                                                    | 29.95                                | 27505                            | Elevated Crossing Shanty                                                                                                           | 8' x 8'                                       | 21.95                 |
| 27140                                                                                                             | ET&WNC Covered Bridge, HOn3                                                                                                                                                                                           | 18' x 118'                                                                   | 89.95                                | 27506                            | Loading Dock                                                                                                                       | 16' x 85'                                     | 18.95                 |
| 27142                                                                                                             | Cheat Run Trestle, HO                                                                                                                                                                                                 | 13' x 27'                                                                    | 23.95                                | 27507                            | N.G. Boxcar Storage Shed                                                                                                           | 7' x 19'                                      | 19.95                 |
| 27143                                                                                                             | Cheat Run Trestle, HOn3                                                                                                                                                                                               | 12' x 27'                                                                    | 23.95                                | 27509                            | LCL Ramp<br>Signal Maintainer's Storage                                                                                            | 12' x 32'<br>18' x 72'                        | 16.95                 |
| 27144                                                                                                             | Estuary Trestle                                                                                                                                                                                                       | 14' x 90'                                                                    | 79.95                                | 27511                            | Signal Maintainer's Storage                                                                                                        | 18' x 73'<br>25' x 82'                        | 44.95                 |
| 27162                                                                                                             | NKP Green Springs Depot                                                                                                                                                                                               | 24' x 52'                                                                    | 49.95                                | 27512                            | Yardmaster's Office                                                                                                                | 25' x 82'                                     | 44.95                 |
| 27171                                                                                                             | Laurel Brook Station                                                                                                                                                                                                  | 12' x 15'                                                                    | 15.95                                | 27550                            | GN Ice House                                                                                                                       | 27' x 51'<br>70' x 47'                        | 49.95                 |
| 27225                                                                                                             | Cabin Creek Small Store                                                                                                                                                                                               | 12' x 20'                                                                    | 24.95                                | 27555                            | GN 24' Berne Depot                                                                                                                 | 70' x 47'                                     | 89.95                 |
| 27226                                                                                                             | Cabin Creek East End Grocery                                                                                                                                                                                          | 18' x 34'                                                                    | 39.95                                | 27600                            | W&W lams Station                                                                                                                   | 44' x 28'                                     | 49.95                 |
| 27227                                                                                                             | Cabin Creek Greeley's Place                                                                                                                                                                                           | 16' x 18'                                                                    | 19.95                                | 27601                            | W&W Deer Lick Station                                                                                                              | 88' x 20'                                     | 49.95                 |
| 27230                                                                                                             | Cabin Creek Boot Repair                                                                                                                                                                                               | 15' x 24'                                                                    | 24.95                                | 27603                            | W&W West Amity Station                                                                                                             | 24' x 22'                                     | 34.95                 |
| 27232                                                                                                             | Cabin Creek Rural Church                                                                                                                                                                                              | 20' X 52'                                                                    | 44.95                                | 27650                            | C&O MD Cabin                                                                                                                       | 30' x 32'                                     | 69.95                 |
| 27233                                                                                                             | Cabin Creek Post Office                                                                                                                                                                                               | 16' X 26'                                                                    | 27.95                                | 27651                            | C&O Quinnimont Express Building                                                                                                    | 69' x 43'                                     | 79.95                 |
| 27234                                                                                                             | Cabin Creek Singer Watch Repair                                                                                                                                                                                       | 14' X 27'                                                                    | 28.95                                | 27652                            | C&O Quinnimont Depot                                                                                                               | 52' x 38'                                     | 94.95                 |
| 27235                                                                                                             | Cabin Creek Fire Station No. 1                                                                                                                                                                                        | 35' X 58'                                                                    | 89.95                                | 27653                            | C&O Quinnimont Freight Depot                                                                                                       | 66' x 30'                                     | 69.95                 |
| 27237                                                                                                             | Cabin Creek Company House                                                                                                                                                                                             | 31' X 35'                                                                    | 37.95                                | 27654                            | C&O Standard Section House                                                                                                         | 31' x 16'                                     | 34.95                 |
| 27240                                                                                                             | Mill Creek C&C Tipple No. 2                                                                                                                                                                                           | 120' x 90'                                                                   | 329.95                               | 27655                            | C&O Quinnimont Section House                                                                                                       | 31' x 16'                                     | 34.95                 |
| 27241                                                                                                             | Mill Creek C&C Mine Car, 3-Pack                                                                                                                                                                                       | HOn30                                                                        | 16.95                                | 27657                            | C&O Quinnimont Section Car House                                                                                                   | 13' x 20'                                     | 39.95                 |
| 27300                                                                                                             | Shotgun House                                                                                                                                                                                                         | 17' x 52'                                                                    | 27.95                                | 27658                            | C&O Standard Section Car House                                                                                                     | 13' x 20'                                     | 39.95                 |
| 27301                                                                                                             | Shotgun House, 3-Pack                                                                                                                                                                                                 | 17' x 52'                                                                    | 74.95                                | 27700                            | #110 2nd St House                                                                                                                  | 19' x 40'                                     | 39.95                 |
| 27304                                                                                                             | Tobacco Barn                                                                                                                                                                                                          | 35' x 26'                                                                    | 29.95                                | 27701                            | #112 2nd St House                                                                                                                  | 17' x 34'                                     | 39.95                 |
| 27305                                                                                                             |                                                                                                                                                                                                                       | 130' x 65'                                                                   | 169.95                               | 27702                            | #114 2nd St House                                                                                                                  | 17' x 21'                                     | 34.95                 |
| 27306                                                                                                             | Dodson Farm's Milk Platform                                                                                                                                                                                           | 25' x 11'                                                                    | 19.95                                | 27750                            | B&O Fire Hose House (pkg 6)                                                                                                        | 6' x 6'                                       | 39.95                 |

|       | Craftsman Kits - Buildings And S    |            |        | 29601                   | 34' Radial Roof Box Car                                 |                    | 24.95                |
|-------|-------------------------------------|------------|--------|-------------------------|---------------------------------------------------------|--------------------|----------------------|
| 27800 | Wood Rick, Covered (Pkg 2)          | 9' x 41'   | 29.95  | 29602                   | 32' Radial Roof Box Car                                 |                    | 24.95                |
| 27801 | Wood Rick, Uncovered (Pkg 2)        | 9' x 41'   | 19.95  | 29603                   | 34' Truss Rod Flatcar                                   |                    | 25.95                |
| 27802 | 13" Mortar & Base                   | 8' x 14'   | 21.95  | 29604                   | 34' Truss Rod Gondola                                   |                    | 29.95                |
| 27803 | City Point Car House                | 37' x 51'  | 59.95  | 29605                   | Densmore Tank Car                                       |                    | 39.95                |
| 27806 | City Point Water Tank               | 36' x 13'' | 39.95  | 29606                   | 30' Truss Rod Tank Car                                  |                    | 47.95                |
| 27807 | Boxcar Under Construction           | 10' x 30'  | 12.95  | 29607                   | Wizard Water Vat Car                                    |                    | 39.95                |
| 28106 | Elliott & Sons Supply               |            | 169.95 | 20001                   |                                                         |                    | 00.00                |
| 28107 | Howard Brothers Feed & Grain Com    | nlex       | 239.95 |                         | People                                                  |                    |                      |
| 28108 | American Flag Company               | plox       | 249.95 | 20200                   | People                                                  | Draga              | 2 00                 |
| 28120 | Thurmond Crew Quarters, C&O         | 8' x 85'   | 69.95  | 20300                   | Tom                                                     | Brass              | 2.00                 |
|       | -                                   | 0 X 00     |        | 20302                   | Fred                                                    | Brass              | 2.00                 |
| 28121 | Thurmond Passenger Depot, C&O       |            | tba    | 20304                   | Bill                                                    | Brass              | 2.00                 |
| 28220 | McCabe Sawdust Shed                 | 23' x 28'  | 69.95  | 20306                   | Ted                                                     | Brass              | 2.00                 |
| 28225 | McCabe Planing Shed                 | 70' x 90'  | 259.95 | 20308                   | John - Posable Arms                                     | Brass              | 2.50                 |
| 28230 | McCabe Drying Kiln                  | 33' x 50'  | 79.95  | 20310                   | Jim - Posable Arms                                      | Brass              | 2.50                 |
| 28235 | McCabe Log Dump                     |            | 139.95 | 20312                   | Valdean                                                 | Brass              | 2.00                 |
| 28240 | McCabe Drying Platforms             |            | 29.95  | 20314                   | Arley                                                   | Brass              | 2.00                 |
| 28245 | McCabe Pump House                   |            | 69.95  | 20316                   | Tyrel                                                   | Brass              | 2.00                 |
| 28250 | McCabe Tramway & Storage Yard       | 90' x 100' | 149.95 | 20318                   | Joe                                                     | Brass              | 2.00                 |
| 28255 | McCabe Tramway Extension            |            | 49.95  | 20320                   | Logan                                                   | Brass              | 2.00                 |
| 28260 | McCabe Fire Hose Storage Sheds &    | Water Tank | 59.95  | 20322                   | Art                                                     | Brass              | 2.00                 |
| 28265 | McCabe Camp Cars, Set I - Five Car  |            | 229.95 | 20322                   | Sam                                                     | Brass              | 2.00                 |
| 28270 | McCabe Camp Cars, Set II - Three C  |            | 199.95 |                         |                                                         |                    |                      |
| 29300 | • •                                 |            | 49.95  | 20326                   | Chuck                                                   | Brass              | 2.00                 |
|       | McCabe Bunk Car, Single Clerestory  |            |        | 20328                   | Dan                                                     | Brass              | 2.00                 |
| 29301 | McCabe Bunk Car, Triple Clerestory  |            | 49.95  | 20330                   | Chris                                                   | Brass              | 2.00                 |
| 28275 | McCabe Fire Train - Three Cars      |            | 199.95 | 20332                   | Clint                                                   | Brass              | 2.00                 |
| 28280 | McCabe MoW Speeder, HO Std Gau      | ige        | tos    | 20334                   | Festus                                                  | Brass              | 2.00                 |
| 28281 | McCabe MoW Speeder, HOn3            |            | tos    |                         | Animals                                                 |                    |                      |
| 28285 | McCabe Company Office               | 19' x 36'  | 79.95  | 20618                   | Rat                                                     | Brass, Pkg (5)     | 2.75                 |
| 28295 | McCabe Power House                  | 60' x 54'  | 149.95 | 20651                   | Standing Dog                                            | Brass,Pkg (2)      | 2.50                 |
| 28300 | McCabe Slatyfork Sawmill            |            | 369.95 | 20682                   | Skunk                                                   | Pkg (2)            | 1.00                 |
| 28301 | McCabe Slatyfork Interior Kit       |            | tos    | 20736                   | Small Bird                                              | Pkg (4)            | 1.00                 |
| 28310 | McCabe Derelict Shay, HO            |            | 69.95  | 20750                   | Pigeon                                                  | Pkg (6)            | 1.25                 |
| 28311 | McCabe Derelict Shay, HOn3          |            | 69.95  | 20752                   | Chicken                                                 | Pkg (4)            | 1.00                 |
|       | Craftsman Kits - Rolling Stock      |            | 00100  | 20102                   | Details - Structures                                    | 1 Ng (4)           | 1.00                 |
| 29276 | McCabe Water Car                    |            | 69.95  | 20624                   | Short Roof Vent                                         | Pkg (4)            | 1.25                 |
| 29277 | McCabe Log Car, 3-Pk                |            | 39.95  | 20624                   | Factory Roof Ventilator                                 | Brass              | 1.45                 |
| 29280 | -                                   |            | 29.95  |                         |                                                         |                    |                      |
|       | McCabe Oil Car                      |            |        | 20652                   | Drawer Pull                                             | Brass, Pkg (2)     | 1.25                 |
| 29283 | McCabe Flatcar                      |            | 22.95  | 20656                   | Glass Insulator                                         | Brass, Pkg (5)     |                      |
| 29421 | West Side Logging Flat Car, HOn3    |            | 19.95  | 20665                   | Watt Moreland Finial                                    | Brass              | 2.00                 |
| 29422 | West Side Logging Flat Car, HOn3, 4 | 5-Pack     | 89.95  | 20675                   | J L Mott Triplex Water Closet                           | Brass              | 4.50                 |
| 29425 | B&O M-2 1870 Box Car                |            | 25.95  | 20676                   | Stone Post                                              | Pkg (2)            | 1.50                 |
| 29426 | PRR XA 1877 Box Car                 |            | 34.95  | 20681                   | Dock Bumper                                             |                    | 1.00                 |
| 29501 | B&O Three-Pot Hopper                |            | tba    | 20683                   | Steps                                                   |                    | 1.00                 |
| 29502 | B&O Iron Boxcar                     |            | tba    | 20685                   | Water Tower Finial                                      | Pkg (2)            | 1.00                 |
| 29506 | Dictator Mortar and Flatcar         |            | 42.95  | 20687                   | Brick Pier                                              |                    | 1.25                 |
| 29507 | USMRR House Car                     |            | 24.95  | 20689                   | Bottle Cap Sign                                         |                    | 1.00                 |
| 29509 | USMRR Flatcar, Nine Stake           |            | 22.95  | 20691                   | Flat Top Smokejack                                      |                    | 1.00                 |
| 29511 | Georgia RR House Car                |            | 26.95  | 20710                   | File Cabinet                                            |                    | 2.00                 |
| 29513 | USMRR Conductor Car                 |            | 29.95  | 20719                   | Pot Belly Stove                                         |                    | 1.75                 |
| 29515 | USMRR Peaked-Roof House Car         |            | 24.95  | 20715                   |                                                         |                    | 1.00                 |
| 29515 |                                     |            | 24.95  |                         | Fancy Finial                                            | $D_{1}$            |                      |
|       | USMRR Flatcar, Five Stake           |            |        | 20727                   | Porch Post                                              | Pkg (2)            | 1.00                 |
| 29519 | Georgia RR Flat Car                 |            | 23.95  | 20729                   | Warehouse Vent                                          | Pkg (2)            | 1.00                 |
| 29521 | USMRR Open Cattle Car               |            | 32.95  | 20732                   | Ornate Lamp Post                                        | _                  | 1.00                 |
| 29523 | USMRR House Car #767                |            | 32.95  | 20737                   | Door Latch Assembly                                     | Brass              | 1.50                 |
| 29525 | USMRR Stock Car                     |            | 36.95  | 20740                   | Lightning Rod                                           | Pkg (6)            | 1.00                 |
| 29526 | A&GW 21' Flat Car                   |            | 22.95  | 20744                   | Flag Pole                                               | Brass              | 1.25                 |
| 29527 | USMRR Horizontal Sheathed House Ca  | ar         | 24.95  | 20745                   | Spiral Lightning Rod w/ Glass Ball                      | Brass              | 1.25                 |
| 29528 | USMRR Gondola                       |            | 22.95  | 20748                   | Pipe Elbow                                              | Brass, Pkg (2      | 2) 1.50              |
|       |                                     |            |        | 20749                   | Valve                                                   | Brass, Pkg (2      |                      |
|       |                                     |            |        | 20751                   | Angle Insulator                                         | Brass              | 1.00                 |
|       |                                     |            |        |                         |                                                         |                    |                      |
|       |                                     |            |        | 20759                   | Bent Smokeiack, 8'-6"                                   | Pkg (2)            | 1.00                 |
|       |                                     |            |        | 20759<br>20761          | Bent Smokejack, 8'-6"<br>T-Top Smoke Jack               | Pkg (2)<br>Pkg (2) | 1.00<br>1.00         |
|       |                                     |            |        | 20759<br>20761<br>20766 | Bent Smokejack, 8'-6"<br>T-Top Smoke Jack<br>B&G Pillar | Pkg (2)<br>Pkg (2) | 1.00<br>1.00<br>1.00 |

|                |                             |                                  | пО           | Scale          |                                      |                                  |              |
|----------------|-----------------------------|----------------------------------|--------------|----------------|--------------------------------------|----------------------------------|--------------|
| 20780          | Freight Door                | Laser-Cut Wood                   | 2.00         | 20707          | Lube Valve                           | Brass                            | 1.25         |
| 20781          | Cone Top Smokejack          | Pkg (2)                          | 1.00         | 20708          | Drill Press                          |                                  | 2.75         |
| 20784          | Skylight                    | Laser-Cut Wood                   | 2.50         | 20709          | Air Line Tee                         |                                  | 1.25         |
| 20792          | Mine Chute Door             | Brass                            | 4.00         | 20722          | Oil Can                              | Brass, Pkg (2)                   | 1.75         |
| 20796          | Mine Head Gear              | Brass                            | 2.00         | 20726          | Air Compressor Set                   | Brass                            | 2.50         |
| 20798          | Smoke Jack                  | Pkg (2)                          | 1.00         | 20731          | Vise                                 | Brass                            | 1.75         |
| 20800<br>20803 | Cellar Door<br>Metal Ladder | Metal/Laser-Cut Wood<br>2' X 20' | 2.50<br>2.75 | 20770          | Tool Box                             |                                  | 1.75         |
| 20803          | Metal Ladder                | 18" X 20'                        | 2.75         | 20786          | Oil Can W/Handle Tall                | Brass, Pkg (2)                   | 2.00         |
| 20804          | Fire Hydrant                | Pkg (4)                          | 3.95         | 20790          | Pick Axe                             | Brass, Pkg (2)                   | 2.00         |
| 21000          | Random Cedar Shingles       | 2 Sheets                         | 4.00         | 20791          | Shovel                               | Brass, Pkg (2)                   | 2.00         |
| 21004          | Octagonal Shingles          | 2 Sheets                         | 4.00         |                | Details - Rolling Stock (Freight)    |                                  |              |
| 21006          | Diamond Shingles            | 2 Sheets                         | 4.00         | 20600          | Air Hose                             | Pkg (2)                          | 1.25         |
| 21008          | Sawtooth Shingles           | 2 Sheets                         | 4.00         | 20603          | Westinghouse K Brake                 | Brass                            | 1.25         |
| 21010          | Three-Tab Shingles          | 2 Sheets                         | 3.50         | 20616          | Brake Wheel                          | Brass, Pkg (4)                   | 2.00         |
| 21012          | French Diamond Shingles     | 2 Sheets                         | 3.50         | 20617          | C&S/RGS Reefer Hatch                 | Brass, Pkg (2)                   | 2.00         |
| 21014          | Cedar Shake Shingles        | 2 Sheets                         | 4.00         | 20621          | C&S/RGS Reefer Hinge                 | Brass, Pkg (4)                   | 1.50         |
|                | Details - Containers        |                                  |              | 20627          | C&S/RGS Coupler Pocket               | Brass, Pkg (2)                   | 2.00         |
| 20612          | Large Wooden Barrel         |                                  | 2.95         | 20629          | C&S Box Door Guide                   | Pkg (2)                          | 1.00         |
| 20620          | Bottle, Two Styles          | Brass, Pkg (8)                   | 2.95         | 20633          | C&S Box Car Bolster                  | Pkg (2)                          | 1.00         |
| 20628          | Wooden Tub                  | Brass, Pkg (2)                   | 3.50         | 20635          | Log Car Bolster                      | Pkg (2)                          | 1.00         |
| 20677<br>20693 | 55 Gal Dirt Drum            | Pkg (2)                          | 1.25<br>1.25 | 20646          | C&S Deadwood                         | Brass, Pkg (2)                   | 1.00         |
| 20093          | Pipe Drum<br>Jug            | Pkg (2)<br>Pkg (6)               | 1.25         | 20648<br>20661 | C&S Polling Pocket                   | Brass, Pkg (4)<br>Brass          | 1.00<br>1.50 |
| 20720          | 5 Gallon Can                | Pkg (6)                          | 1.00         | 20661          | Bearing Supports<br>CLC Stake Pocket | Brass, Pkg (6)                   | 2.25         |
| 20741          | Junk Box                    | Pkg (3)                          | 1.00         | 20662          | CLC Lift Ring                        | • • •                            | 2.25         |
| 20742          | Junk Drum                   | Pkg (3)                          | 1.00         | 20670          | Shackle Bar                          | Brass, Pk (10)<br>Brass, Pkg (2) | 2.00         |
| 20757          | Milk Can                    | Brass, Pkg (2)                   | 1.75         | 20688          | Westside Brake Wheel                 | Brass, Pkg (2)                   | 1.75         |
| 20760          | 55 Gallon Drum              | Pkg (4)                          | 1.25         | 20000          | Tiffany Reefer Hinges                | Brass                            | 2.75         |
| 20797          | Water Bottle                | Brass, Pkg (2)                   | 2.50         | 20738          | CLC Freight Car Hardware             | Brass                            | 5.95         |
| 20799          | Leaning Sack                | Pkg (4)                          | 1.00         | 20794          | 1893 D&RG Reefer Car Vents           | Pkg (2)                          | 1.00         |
|                | Details - Tools And Equ     | lipment                          |              | 22600          | Wood Floor, Athearn 52-Ft Gon,       | • • •                            | 4.95         |
| 20354          | Welding Cart                |                                  | 4.00         | 22601          | Wood Floor, Ertl 42-Ft Gon, Self     |                                  | 4.95         |
| 20601          | Hand Oil Can                | Brass, Pkg (5)                   | 2.75         | 22603          | Wood Deck, W&R SP&S Bulkhe           |                                  | 5.95         |
| 20609          | Wire Spool                  | Pkg (2)                          | 1.25         | 22606          | Wood Deck, Ertl 40-Ft Flatcar w/St   | -                                | 5.95         |
| 20613          | Pliers                      | Brass, Pkg (5)                   | 2.75         | 22608          | Wood Deck, P2K 53' Flatcar, Self A   |                                  | 5.95         |
| 20622          | Spade                       | Brass, Pkg (2)                   | 2.00         | 22609          | Wood Deck, F&C E.B.T. Flatcar #73    |                                  | 3.00         |
| 20623          | Anvil                       | Pkg (2)                          | 2.50         | 22610          | Wood Deck, F&C E.B.T. Flatcar #10    | 00                               | 3.00         |
| 20631          | Short Screwdriver           | Brass, Pkg (5)                   | 2.75         | 22907          | Woodbeam Trucks w/Bolster Springs    | Pr                               | TOS          |
| 20632          | Fire Extinguisher           | Brass, Pkg (2)                   | 1.75         | 22910          | Woodbeam Trucks w/o Bolster Spring   | s Pr                             | TOS          |
| 20637          | Grease Gun                  | Brass, Pkg (5)                   | 2.75         | 22911          | Fox Trucks, 5'-5" wb, Plastic        | Pr                               | 8.95         |
| 20643          | Coal Scoop                  | Brass, Pkg (5)                   | 2.75         | 22912          | Archbar Trucks, 5'-5" wb, Plastic    | Pr                               | 8.95         |
| 20644          | Rail Tong - Up              | Brass, Pkg (2)                   | 1.75         | 22913          | Archbar Trucks, 4'-6" wb, Brass      | Pr                               | TOS          |
| 20647<br>20654 | Square Mallet<br>Hand Truck | Brass, Pkg (5)                   | 2.75         |                | Details - Food                       |                                  |              |
| 20654<br>20664 | Hand Drill                  | Brass<br>Brass Bkg (5)           | 6.95<br>2.75 | 20701          | Watermelon                           | Brass, Pkg (6)                   | 1.25         |
| 20664          | Set Works                   | Brass, Pkg (5)<br>Brass          | 2.75<br>1.50 | 20702          | Pumpkin                              | Pkg (6)                          | 1.25         |
| 20667          | Crow Bar                    |                                  | 2.75         | 20704          | Gourd                                | Pkg (6)                          | 1.25         |
| 20667          | Wood Gouge                  | Brass, Pkg (5)<br>Brass, Pkg (5) | 2.75         |                | Details - Pierce Arrow Automol       |                                  |              |
| 20669          | Spike Puller                | Brass, Pkg (3)<br>Brass, Pkg (2) | 2.75         | 20695          | Front Axle                           | Brass                            | 5.95         |
| 20692          | Saw Mallet                  | Brass, Pkg (5)                   | 2.75         | 20697          | Rear Axle                            | Brass                            | 7.95         |
| 20694          | File                        | Brass, Pkg (5)                   | 2.75         | 20705          | Exhaust Manifold                     | Brass                            | 1.25         |
| 20696          | Screw Driver                | Brass, Pkg (5)                   | 2.75         | 20715          | Gas Tank                             |                                  | 1.50         |
| 20699          | 8-HP Stover Engine          | Brass                            | TOS          | 20716          | Front Wheel & Tire                   | Pkg (2)Pkg (2)                   | 2.00         |
| 20700          | #16 Challenge Pump          | Brass                            | TOS          | 20717          | Steering Column                      | Droop Dive (C)                   | 1.25         |
| 20671          | Tie Tong                    | Brass, Pkg (2)                   | 2.00         | 20718          | Rear Wheel & Tire                    | Brass, Pkg (2)                   | 3.50         |
| 20672          | Chisel                      | Brass, Pkg (5)                   | 2.75         | 20739          | Hood                                 |                                  | 2.00         |
| 20678          | Sledge Hammer               | Brass, Pkg (5)                   | 2.75         |                |                                      |                                  |              |
| 20680          | Blow Torch                  | Brass, Pkg (2)                   | 1.75         |                |                                      |                                  |              |
| 20686          | Wood Mallet                 | Brass, Pkg (5)                   | 2.75         |                |                                      |                                  |              |
| 20690          | Solder Pot                  | Brass, Pkg (2)                   | 2.00         |                |                                      |                                  |              |
| 20703          | Oil Drain Funnel            | Pkg (2)                          | 1.75         |                |                                      |                                  |              |
|                |                             | ,                                |              |                |                                      |                                  |              |

| 20754          | Intake Manifold                     | Brass                     | 1.25         | 20916 | Franz Falk Brewery Billboard                     | 22'-6" x 14'-6"     | 1.00    |
|----------------|-------------------------------------|---------------------------|--------------|-------|--------------------------------------------------|---------------------|---------|
| 20755          | Radiator                            | _                         | 1.95         | 20918 | Franz Falk Brewery Billboard                     | 42'-6" x 27'        | 2.95    |
| 20756          | Engine                              | Brass                     | 3.95         | 20920 | Color Poster Set, General Store I                |                     | 2.45    |
| 20758          | Automobile Transmission             | Brass                     | 2.50         | 20922 | Color Poster Set, General Store II               |                     | 1.95    |
| 20763          | Water Manifold                      |                           | 1.00         | 20926 | Color Poster Set, Business Variety I             |                     | 1.95    |
| 20771          | Seat                                |                           | 3.95         | 20928 | Color Poster Set, Business Variety I             | I                   | 1.95    |
| 20773          | Magneto                             | Drees                     | 1.00         | 20930 | Warning Signs                                    |                     | 1.00    |
| 20775          | Floor Assembly                      | Brass                     | 3.95         | 20932 | Color Poster Set, General Store III              |                     | 1.95    |
| 20778          | Frame                               | Brass                     | 12.95        | 00504 | Limited Edition Brass Models                     |                     | 20.05   |
| 20779<br>20782 | Running Lamp Set<br>Shift Assembly  | Brass                     | 2.95<br>1.25 | 28504 | Assembled Brass Logging Wagon<br>Detail Clusters |                     | 39.95   |
| 20782          | Battery Box                         |                           | 1.95         | 20000 | Tire, Grinder, 30-Gal Drum                       |                     | 2.00    |
| 20785          | Hand Crank                          | Brass                     | 1.95         | 20000 | 5 Standing Bags                                  | Dka(2)              | 2.00    |
| 20785          | Drive Shaft                         | DIass                     | 1.00         | 20001 | 20-Gal Drum, Concrete Block, Radia               | Pkg (2)             | 2.00    |
| 20101          | Details - Gas Station               |                           | 1.00         | 20002 | Crushed Crate, Junk Drum, Tire                   | 101 T Kg (2)        | 2.00    |
| 20711          | Hydraulic Automobile Hoist Set      |                           | 4.50         | 20003 | 30-Gal Drums, Beer Keg, Wheel                    |                     | 2.00    |
| 20712          | Gas Tank Filler Vent Pipe           | Brass                     | 1.25         | 20004 | Pallet, Junk Box, Bag, Barrel                    |                     | 2.00    |
| 20712          | Hi-Boy Oil Container                | Brass                     | 2.25         | 20005 | Junk Drum, Barrel, Tire, Concrete Bl             | lock                | 2.50    |
| 20728          | Tube Testing Tank With Tire         | Brass, Pkg (2)            | 1.75         | 20007 | Light Reflector                                  | Pkg (3)             | 1.25    |
| 20762          | Gas Pump - Filter Style             | Braco, r ng (2)           | 2.75         | 20008 | Wheel Pile                                       | Pkg (2)             | 2.00    |
| 20764          | Gas Pump - Glass Style              |                           | 3.50         | 20000 | 3 55-Gal Drums                                   | Pkg (2)             | 2.00    |
| 20765          | Oil Tank With Valve                 | Brass                     | 4.95         | 20010 | Air Comp,55-Gal Drum, Grinder                    |                     | 2.50    |
| 20774          | Gas Station Detail Set              |                           | 29.95        | 20011 | Trash Can w/Trash, Barrel, Engine                |                     | 2.00    |
| 20788          | Fry Model 117 'Mae West' Gas Pump   | )                         | 3.95         | 20012 | 3 Stacked Beer Kegs                              | Pkg (2)             | 1.50    |
|                | Details - Logging                   |                           |              | 20013 | 5-Gal Stacked Can, Water Bottle                  | Pkg (2)             | 1.50    |
| 20608          | Loggers Lube Can                    | Brass, Pkg (2)            | 2.00         | 20014 | 5-Gal Strewn Can                                 | Pkg (2)             | 1.50    |
| 20610          | Broadax                             | Brass, Pkg (2)            | 1.75         | 20015 | Loco Rod, Tire, Engine Holder                    | 5()                 | 2.00    |
| 20611          | Saw Anvil                           | Pkg (2)                   | 1.00         | 20016 | Roof Vents, Tire, 30-Gal Drum, War               | ehouse Vent         | 2.00    |
| 20615          | Saw Swage                           | Brass, Pkg (5)            | 2.75         | 20017 | Junk Drum, Trash Can w/Trash, Wo                 | od Junk Drum        | 2.00    |
| 20619          | Small Tong                          | Brass, Pkg (5)            | 2.75         | 20018 | 2 Barrels, 2 Drums, 2 Milk Cans                  |                     | 2.00    |
| 20625          | Large Tong                          | Brass, Pkg (4)            | 2.25         | 20019 | 3 Sacks                                          | Pkg (3)             | 1.50    |
| 20636          | Peavey                              | Brass, Pkg (2)            | 2.00         | 20020 | Radiator, Strewn Junk                            |                     | 2.00    |
| 20638          | Falling Ax                          | Brass, Pkg (2)            | 1.75         | 20021 | Stacked Crates with Lantern and B                | ucket               | 2.00    |
| 20645          | Pickaroon                           | Brass, Pkg (2)            | 1.75         | 20022 | 55-Gal Drum and Box                              | Pkg (2)             | 2.00    |
| 20649          | Control Lever                       | Brass, Pkg (2)            | 2.00         | 20023 | Tire Stack                                       | Pkg (3)             | 1.50    |
| 20655          | Large Band Wheel                    | Brass                     | 3.00         | 20024 | Wooden Crates                                    | Pkg (2)             | 1.50    |
| 20657          | Bandsaw Drive Wheel                 |                           | 1.50         | 20025 | 30-Gal Drums, 2 Barrels                          |                     | 2.50    |
| 20658          | Knife Switch                        | Brass, Pkg (5)            | 2.75         | 20026 | 2 Crates, 1 Barrel                               |                     | 1.50    |
| 20659          | Headblock                           | Brass                     | 1.50         | 20028 | Cement Bags                                      | Pkg (3)             | 1.50    |
| 20673          | Claw Bar                            | Brass, Pkg (2)            | 2.00         | 20029 | 5 Stacked Boxes                                  | Pkg (2)             | 1.50    |
| 20777          | Logging Bunkhouse Details           |                           | 12.95        | 20030 | 3 Stacked Crates                                 | Pkg (2)             | 1.50    |
| 00500          | Details - Miscellaneous             | $D_{\rm best}(40)$        | 4 50         | 20031 | Board on Drums with Junk                         |                     | 1.50    |
| 20599          | Tombstone Set                       | Pkg (13)                  | 1.50         | 20032 | Barrel, 2 Crates, Pigeon                         |                     | 1.50    |
| 20602          | Lunch Box                           | Brass, Pkg (2)            | 1.50         | 20033 | Large Jug, 2 Crates                              | $Dk\mathfrak{a}(2)$ | 1.50    |
| 20605          | Tin Plate                           | Brass, Pkg (5)            | 2.75         | 20034 | Small Jug, 2 Crates                              | Pkg (2)             | 1.50    |
| 20607<br>20626 | Frying Pan<br>Straw Broom           | Brass, Pkg (5)<br>Pkg (2) | 2.75         | 20035 | Junk Shelf<br>Ballet Stack                       | Dka(2)              | 1.50    |
|                |                                     | Pkg (2)<br>Brass Pkg (6)  | 1.50         | 20036 | Pallet Stack                                     | Pkg (2)             | 1.50    |
| 20630<br>20660 | Coffee Cup<br>Pallet                | Brass, Pkg (6)            | 2.50<br>1.25 | 20037 | Barrel, 3 Jugs, Bucket                           |                     | 1.50    |
| 20660          | Suitcase                            | Pkg (5)                   | 1.25         |       | Craftsman Kits - HOn3 ROLLING                    | STOCK               |         |
| 20679          | Coffee Pot                          | Brass, Pkg (2)            | 1.75         | 29401 | CLC SP&M Ore Car, HOn3                           | Temp Unav           | ailahla |
| 20084          | Rear Axle (Oldsmobile)              | Brass, Fkg (2)<br>Brass   | 1.25         | 29401 | CLC CC 24' Box Car, HOn3                         | Temp Unav           |         |
| 20700          | Hand Lantern                        | Brass, Pkg (2)            | 2.50         | 29405 | CLC DSP&P Tiffany Reefer, HOn3                   | Temp Unav           |         |
| 20733          | Spittoon                            | Pkg (5)                   | 1.25         | 29407 | CLC DSP&P Flat/Gon, HOn3                         | Temp Unav           |         |
| 20793          | Push Broom                          | Brass, Pkg (2)            | tos          | 29409 | CLC CC Excursion Car, HOn3                       | Temp Unav           |         |
| _0,00          | Signs / Posters / Decals            |                           | .00          | 29411 | CLC CC Covered Ore, HOn3                         | Temp Unav           |         |
| 20906          | Color Poster Set, Turn Of Century V | /omen                     | 1.95         | 29413 | CLC DSP&P, C&S Boxcar, HOn3                      | Temp Una            |         |
| 20908          | Color Poster Set, Turn Of Century C |                           | 1.95         | 29417 | CLC D&RG 1878 Standard Box Car, I                |                     |         |
| 20910          | Color Poster Set, Americana I       |                           | 1.95         | 29419 | CLC RGS 24' Box Car, HOn3                        | Temp Unav           |         |
| 20912          | Color Poster Set, Americana II      |                           | 1.95         |       |                                                  |                     |         |
| 20914          | Color OSHA And Street Signs         |                           | 1.00         |       |                                                  |                     |         |
| 20314          | CON CONTRAIN SILEEL SIGNS           |                           | 1.00         | l     |                                                  |                     |         |

### S Scale

|       | Craftsman Kits - Buildings A    |                      |                |                | Craftsman Kits - Buildings And                 | Structures           |        |
|-------|---------------------------------|----------------------|----------------|----------------|------------------------------------------------|----------------------|--------|
| 03000 | Oil Drum Rack w/drums           | Pkg(2)               | 11.95          |                | Pritchard's Barn                               | 36' x 18'            | 59.95  |
| 03001 | Crossbucks, N&W                 | Pkg (4)              | 11.95          |                | Logging Bunkhouses                             | 22' x 13'            | 49.9   |
| 03002 | Crossbucks                      | Pkg (4)              | 11.95          |                | Slade's Office                                 | 22' x 24'            | 47.9   |
| 03003 | Cable Reel, 4' Dia.             | Pkg (4)              | 9.95           |                | Willet's Supply                                | 45' x 24'            | 79.9   |
| 03004 | Outhouse, Standard              | Pkg (2)              | 8.95           |                | McCabe's Engine House, Sn3                     | 38' x 64'            | 99.9   |
| 03005 | Outhouse, Gents & Ladies        | Pkg (1 ea)           | 8.95           |                | Red Eye Saloon                                 | 15' x 25'            | 32.9   |
| 03006 | Rocking Chair                   | Pkg (4)              | 6.95           |                | Kee's Chinese Laundry                          | 22' x 25'            | 33.9   |
| 03007 | Clothes Line                    | Pkg (2)              | 6.95           |                | Clegg's Cabin                                  | 13' x 20'            | 24.9   |
| 03008 | Upright Piano                   | Pkg (1)              | 7.95           |                | Anderson Pulpwood Yard                         | 24' x 40'            | 74.9   |
| 03009 | Pinch-Toe Coffin                | Pkg (4)              | 7.95           |                | McCabe Shop Water Tank                         | 14' Sq.              | 49.95  |
| 03010 | Fire Hose Storage Shed          | Pkg (1)              | 6.45           |                | New River Yard Freight House                   | 20' x 74'            | 119.9  |
| 03011 | Workbench                       | Pkg (2)              | 6.95           | 07501          | New River Yard MoW Shed                        | 22' x 29'            | 34.95  |
| 03012 | Bench                           | Pkg (2)              | 6.50           |                | Single-Stall Switcher Shed                     | 21' x 70'            | 99.9   |
| 03013 | Pallets                         | Pkg (16)             | 6.95           |                | New River Yard Handcar Shed                    |                      | 36.95  |
| 03014 | Board Fence, 6' high            | 90' Long             | 8.95           |                | Elevated Crossing Shanty                       | 8' x 8'              | 26.95  |
| 03015 | Wood Ladders                    | Pkg (4)              | 8.95           | 07506          | Loading Dock                                   | 16' x 85'            | 24.95  |
| 03016 | Wood Chairs, Straight           | Pkg (4)              | 6.95           | 07507          | N.G. Boxcar Storage Shed                       | 7' x 19'             | 27.95  |
| 03017 | Captain's Chair                 | Pkg (4)              | 6.50           |                | Two-Stall Engine House                         | 101' x 41'           | 229.95 |
| 03018 | Logger (Picnic) Table           | Pkg (1)              | 6.50           |                | LCL Ramp                                       | 12' x 32'            | 19.95  |
| 03019 | Board Fence, 9' high            | 90' Long             | 12.95          | 07700          | #110 2nd St House                              | 18' x 40'            | 49.95  |
| 03020 | Sawhorse, Heavyduty             | Pkg (4)              | 6.50           | 07701          | #112 2nd St House                              | 17' x 34'            | 49.95  |
| 03021 | 36" Round Table                 | Pkg (4)              | 7.95           | 07702          | #114 2nd St House                              | 17' x 21'            | 44.9   |
| 03022 | 48" Round Table                 | Pkg (4)              | 7.95           | 04085          | Coon Gap Sawmill                               |                      | 699.95 |
| 03023 | Corrugated Cartons, 3 sizes     | Pkg (12)             | 3.95           | 04105          | Cabin Creek Coal Tipple                        |                      | 589.9  |
| 03029 | Sawtooth Fence                  | 90' Long             | 14.95          | 08106          | Elliott & Sons Supply                          | 40' x 60'            | 269.95 |
| 05005 | Instrument House                | 7' x 9'              | TOS            | 08107          | Howard Brothers Feed & Grain                   | Complex              | 399.95 |
| 07103 | Ballasted Deck Trestle, 50'     | 16' x 50'            | 29.95          | 08108          | American Flag Company                          | 001 001              | 389.9  |
| 07105 | Stock Pens                      | 43' x 61'            | 49.95          | 08220          | McCabe Sawdust Shed                            | 23' x 28'            | 129.95 |
| 07107 | Team Track Office               | 12' x 14'            | 21.95          | 08225          | McCabe Planing Shed                            | 001                  | 499.95 |
| 07110 | The Shanty                      | 24' x 44'            | 74.95          | 08230          | McCabe Drying Kiln                             | 33' x 50'            | 149.95 |
| 07111 | Crossing Shanty                 | 12' x 14'            | 21.95          | 08235          | McCabe Log Dump                                |                      | 229.95 |
| 07112 | Tool Storage Shed               | 12' x 14'            | 20.95          | 08240          | McCabe Drying Platforms                        |                      | 54.95  |
| 07114 | Cabin Creek Water Tank          | 18' x 22'            | 59.95          | 08245          | McCabe Pump House                              |                      | 99.95  |
| 07122 | E.B.T. Three Springs Station    | 44' x 33'            | 64.95          | 08250          | McCabe Tramway & Storage Ya                    | ird 90° x 100°       | 239.95 |
| 07123 | E.B.T. Saltillo Station         | 46' x 38'            | 89.95          | 08255          | McCabe Tramway Extension                       | 0 \ \ / - / <b>T</b> | 69.95  |
| 07124 | E.B.T. Coles Station            | 30' x 26'            | 34.95          | 08260          | McCabe Fire Hose Storage Shed                  |                      | 99.95  |
| 07127 | E.B.T. Orbisonia Station        | 64' x 75'            | 350.00         | 08285          | McCabe Company Office                          | 18' x 36'            | 139.95 |
| 07140 | ET&WNC Covered Bridge, Sn3      | 18' x 118'           | 129.95         | 08295<br>08300 | McCabe Power House                             | 60' x 54'            | 269.95 |
| 07141 | Covered Bridge, Standard Gauge  |                      | 139.95         | 08300          | McCabe Slatyfork Sawmill                       |                      | 769.95 |
| 07142 | Cheat Run Trestle, S            | 13' x 27'            | 27.95          | 06301          | McCabe Slatyfork Interior Kit                  |                      | 449.95 |
| 07143 | Cheat Run Trestle, Sn3          | 12' x 27'            | 27.95          | 00000          | Bell Crawler, Model 39                         |                      | tos    |
| 07144 | Estuary Trestle                 | 14' x 90'            | 109.95         | 09275          | McCabe Firefighting Car                        |                      | 134.95 |
| 07144 | NKP Green Springs Depot         | 24' x 52'            | 89.95          | 09276          | McCabe Water Car                               |                      | 79.95  |
| 07102 | Laurel Brook Station            | 12' x 15'            | 19.95          | 00211          | McCabe Tool Car<br>McCabe Bunk Car Single Clar | ooton                | 69.9   |
| 07225 | Cabin Creek Small Store         | 12' x 20'            | 29.95          | 09300          | McCabe Bunk Car, Single Cler                   |                      | 79.9   |
| 07225 | Cabin Creek East End Grocery    | 12 x 20<br>18' x 34' | 29.95<br>69.95 | 00001          | McCabe Bunk Car, Triple Cleres                 | siory                | 79.9   |
| 07227 | Cabin Creek Greeley's Place     | 16' x 18'            | 23.95          | 00002          | McCabe Blacksmith Car                          |                      | 79.9   |
| 07230 | Cabin Creek Boot Repair         | 15' X 24'            | 28.95          | 00000          | McCabe Office Car                              |                      | 79.9   |
| 07232 | Cabin Creek Rural Church        | 24' X 56'            | 20.95<br>64.95 |                | McCabe Shower Car                              |                      | 79.9   |
| 07233 | Cabin Creek Post Office         | 16' X 26'            | 32.95          | 09306          | McCabe Cookhouse Car                           |                      | 109.9  |
| 07233 | Cabin Creek Singer Watch Repair |                      | 36.95          | 09307          | McCabe Dining Car                              |                      | 99.98  |
| 07234 | Cabin Creek Company House       | 31' X 35'            | 49.95          |                |                                                |                      |        |
| 07300 | Shotgun House                   | 17' x 52'            | 38.95          |                |                                                |                      |        |
| 07304 | Tobacco Barn                    | 35' x 26'            | 36.95          |                |                                                |                      |        |
| 07304 | Dodson Farm's Milk Platform     | 25' x 11'            | 34.95          |                |                                                |                      |        |
| 07307 | Turner Metal Works              | 40' x 39'            | 89.95          |                |                                                |                      |        |
| 07310 | Vertical Storage Tank           | 10' x 7.5'           | 25.95          |                |                                                |                      |        |
| 07400 | Flagstop Station                | 40' x 19'            | 23.93<br>59.95 |                |                                                |                      |        |
| 07400 | Flagstop Covered Platform, 2-Pk |                      | 44.95          |                |                                                |                      |        |
|       |                                 |                      |                |                |                                                |                      |        |
| 07402 | Flagstop Platform, 4-Pk         | 40' x 12'            | 34.95          |                |                                                |                      |        |

### S Scale

|       | Craftsman Kits - Rolling        | Stock                                  |        |        | Details - Food              |                    |             |
|-------|---------------------------------|----------------------------------------|--------|--------|-----------------------------|--------------------|-------------|
| 08280 | McCabe Speeder, S Standar       |                                        | 229.95 | 00701  | Watermelon                  | Pkg (5)            | 1.25        |
| 08281 | McCabe Speeder, Sn3             | 0                                      | tos    | 00702  | Pumpkins                    | Pkg (5)            | 1.25        |
| 08282 | Lobster Speeder, Sn2            |                                        | tos    | 00704  | Gourd                       | Pkg (4)            | 1.25        |
| 08283 | Big Sandy Speeder, Sn42         |                                        | tos    | 00713  | Fruit Box                   | Pkg (2)            | 1.25        |
| 09007 | Ma & Pa 35' Flatcar             |                                        | 34.95  |        | Details - Containers        |                    |             |
| 09011 | D&RGW Wood Caboose, S           | Std Gauge                              | 74.95  | 00720  | Jug                         | Pkg (4)            | 1.25        |
| 09209 | Depressed-Center Flatcar,       | -                                      | 79.95  | 00741  | Junk Box                    |                    | 1.00        |
| 09283 | McCabe 41'-6" Flatcar           |                                        | 37.95  | 00742  | Junk Drum                   | Pkg (2)            | 1.25        |
| 09421 | WSLCo. 24' Logging Flatcar, Sn3 |                                        | 24.95  | 00757  | Milk Can                    | Pkg (2)            | 2.00        |
| 09422 | WSLCo. 24' Logging Flatca       | WSLCo. 24' Logging Flatcar, Sn3 - 5 Pk |        | 00760  | 55 Gallon Drum              | Pkg (2)            | 1.25        |
| 09104 | E.B.T. Caboose, Sn3             |                                        | tba    | 00767  | Large Crate                 | Laser-Cut          | 1.75        |
| 09426 | PRR XA Box Car                  |                                        | 49.95  | 00768  | Medium Crate (Pk 2)         | Laser-Cut          | 1.75        |
| 09603 | 34' Truss Rod Flatcar           |                                        | 35.95  | 00769  | Small Crate (Pk 3)          | Laser-Cut          | 1.75        |
| 09604 | 34' Truss Rod Gondola           |                                        | 39.95  | 00797  | Water Bottle                | Pkg (4)            | 1.00        |
| 09607 | Wizard Water Vat Car            |                                        | 49.95  |        | Signs / Posters / Decals    | 5                  |             |
|       | Loads                           |                                        |        | 00920  | Color Poster Set, General   | Store I            | 2.25        |
| 04000 | Transformer Load                |                                        | 39.95  | 00922  | Color Poster Set, General S | Store II           | 3.50        |
|       | Details - Structures            |                                        |        | 00926  | Color Poster Set, Business  | s Variety I        | 2.25        |
| 00358 | Bent Smokejack, 6'              |                                        | 1.25   | 00928  | Color Poster Set, Business  | s Variety II       | 2.25        |
| 00687 | Brick Pier                      | Pkg (2)                                | 1.50   | 00930  | Warning Signs               |                    | 1.50        |
| 00689 | Bottle Cap Sign                 |                                        | 1.25   | 00932  | Color Poster Set General S  | tore III           | 2.25        |
| 00735 | Finial                          |                                        | 1.00   | 02709  | F39 Flatcar Decal, PRR      |                    | 5.00        |
| 00740 | Lightning Rod                   | Pkg (4)                                | 1.25   | 02719  | PRR XA Box Car Decal        |                    | 5.00        |
| 00765 | Oil Tank With Valve             | Brass                                  | 7.95   |        | People                      |                    |             |
| 00780 | Freight Door                    | Laser-Cut                              | 3.00   | 00312  | Valdean                     |                    | 2.25        |
| 00784 | Skylight                        | Laser-Cut                              | 3.00   | 00314  | Arley                       |                    | 2.25        |
| 00802 | Snow Eagles                     | Pkg (60)                               | 3.50   |        | Laser-Cut Freight Car I     | Details            |             |
| 00805 | Industrial Clutter              |                                        | 14.95  | 02600  | Wood Floor, A.M. 52-Ft Go   | n, Self Adhesive   | 8.95        |
| 00806 | Fire Hydrant                    | Pkg (3)                                | 4.95   | 02601  | Wood Floor, A.F. 42-Ft Gor  | n, Self Adhesive   | 8.95        |
| 01000 | Random Cedar Shingles           | 2 Sheets                               | 4.00   | 02602  | Roofwalk, A.M. 40' Boxcar   |                    | 4.95        |
| 01004 | Octagonal Shingles              | 2 Sheets                               | 4.00   | 02603  | Roofwalk, Crown 40' Reet    | fer                | 4.95        |
| 01006 | Diamond Shingles                | 2 Sheets                               | 4.00   | 02604  | Roofwalk, PRS 40' Boxcar    |                    | 4.95        |
| 01008 | Sawtooth Shingles               | 2 Sheets                               | 4.00   | 02605  | Roofwalk, PRS 40' Reefer    |                    | 3.50        |
| 01010 | Three-Tab Shingles              | 2 Sheets                               | 3.50   | 02606  | Floor, PRS 40' Boxcar, Sel  | f Adhesive         | 8.95        |
| 01012 | French Diamond Shingles         | 2 Sheets                               | 3.50   | 02607  | Floor, PRS 50' DD Boxca     | ar, Self Adhesive  | 8.95        |
| 01014 | Cedar Shake Shingles            | 2 Sheets                               | 4.00   | 02608  | Boxcar Interior, PRS 40'-10 | )'H, Self Adhesive | 13.95       |
| 00799 | Leaning Sack                    | Pkg (3)                                | 1.25   | 02609  | Boxcar Interior, PRS 50' DI | D, Self Adhesive   | 15.95       |
|       | Tools                           |                                        |        | 02610  | Boxcar Interior, PRS 40' DI | D, Self Adhesive   | 15.95       |
| 00610 | Broadax                         | Pkg (2)                                | 3.75   | 02612  | Roofwalk, PRS 50' Boxcar    |                    | 5.25        |
| 00645 | Pickaroon                       | Pkg (2)                                | 3.75   | Note - | Boxcar Interior kits includ | e floor and four   | side walls. |
| 00699 | 8-HP Stover Engine              | Brass                                  | 14.95  |        |                             |                    |             |
| 00700 | #16 Challenge Pump              | Brass                                  | 11.95  |        |                             |                    |             |

|       | TT Scale                    |           |       |                                        |                            |           |       |  |  |  |  |
|-------|-----------------------------|-----------|-------|----------------------------------------|----------------------------|-----------|-------|--|--|--|--|
| 37103 | Ballasted Deck Trestle, 50' | 16' x 50' | 16.95 | 37502                                  | Single-Stall Switcher Shed | 21' x 70' | 39.95 |  |  |  |  |
| 37400 | Flagstop Station            | 38' x 19' | 24.95 |                                        |                            |           |       |  |  |  |  |
| 37435 | Willet's Supply             | 45' x 24' | 39.95 | 31010                                  | Three-Tab Shingles         | 2 Sheets  | 3.50  |  |  |  |  |
| 37506 | Loading Dock                | 16' x 78' | 13.95 | 31012                                  | French Diamond Shingles    | 2 Sheets  | 3.50  |  |  |  |  |
| 37106 | Elliott & Sons Supply       | 40' x 60' | ТВА   | Shingles cover approximately 7 sg. in. |                            |           |       |  |  |  |  |

|       |                               |          | AllS | cales |  |
|-------|-------------------------------|----------|------|-------|--|
|       | Details - Miscellaneous       |          | 1    |       |  |
| 91100 | Scale Screen Wire             | 12 SQ IN | 4.50 |       |  |
| 91101 | Phos Bronze Scale Screen Wire | 12 SQ IN | 6.95 |       |  |
| 91105 | Scale Rubber Hose             | 12 IN    | 1.50 |       |  |
| 91110 | 0.0055" Magnet Wire           | 3 Feet   | 1.50 |       |  |
| 91250 | Miniature Lamp                | 1.5 v    | 1.25 |       |  |

### O Scale

Note - Structure sizes are in Scale Feet

|                | O Scale                                                            |                        |                  | Note - Structure sizes are in Scale Feet |                                                            |                         |                 |
|----------------|--------------------------------------------------------------------|------------------------|------------------|------------------------------------------|------------------------------------------------------------|-------------------------|-----------------|
|                | Craftsman Kits - Buildings An                                      | d Structures           |                  | 17237                                    | Cabin Creek Company House                                  | 31' X 35'               | 54.95           |
| 13000          | Oil Drum Rack w/drums                                              | Pkg (2)                | 14.95            | 17239                                    | Cabin Creek Power House                                    | 51' X 31'               | 134.95          |
| 13001          | Crossbucks, N&W                                                    | Pkg (4)                | 14.95            | 17240                                    | Mill Creek C&C Tipple No. 2                                | 120' x 90'              | 669.95          |
| 13002          | Crossbucks                                                         | Pkg (4)                | 14.95            | 17241                                    | Mill Creek C&C Mine Car, 3-Pack                            | On30                    | 39.95           |
| 13003          | Cable Reel, 4' Dia.                                                | Pkg (4)                | 11.95            | 17300                                    | Shotgun House                                              | 17' x 52'               | 54.95           |
| 13004          | Outhouse, Standard                                                 | Pkg (2)                | 9.95             | 17304                                    | Tobacco Barn                                               | 35' x 26'               | 49.95           |
| 13005          | Outhouse, Gents & Ladies                                           | Pkg (1 ea)             | 9.95             | 17305                                    | ,                                                          | 130' x 65'              | 379.95          |
| 13006          | Rocking Chair                                                      | Pkg (4)                | 7.95             | 17306                                    | Dodson Farm's Milk Platform                                | 25' x 11'               | 39.95           |
| 13007          | Clothes Line                                                       | Pkg (2)                | 7.95             | 17307                                    |                                                            | 40' x 39'               | 119.95          |
| 13008          | Upright Piano                                                      | Pkg (1)                | 8.95             | 17309<br>17310                           | Granny's Attic Antiques<br>Vertical Storage Tank           | 27' x 31'<br>10' x 7.5' | 119.95<br>29.95 |
| 13009          | Pinch-Toe Coffin                                                   | Pkg (4)                | 8.95             | 17400                                    | Flagstop Station                                           | 40' x 19'               | 29.95<br>69.95  |
| 13010          | Fire Hose Storage Shed                                             | Pkg (1)                | 7.95             | 17401                                    | Flagstop Covered Platform, 2-Pk                            | 40' x 15'               | 49.95           |
| 13011          | Workbench                                                          | Pkg (2)                | 7.95             | 17402                                    | Flagstop Platform, 4-Pk                                    | 40' x 12'               | 39.95           |
| 13012<br>13013 | Bench<br>Pallets                                                   | Pkg (2)<br>Pkg (16)    | 7.95<br>8.95     | 17405                                    | Junior's Shiner                                            | 30' x 22'               | 49.95           |
| 13013          | Board Fence, 6' high                                               | 90' Long               | 8.95<br>9.95     | 17420                                    | Pritchard's Barn                                           | 36' x 18'               | 79.95           |
| 13014          | Wood Ladders                                                       | Pkg (4)                | 9.95             | 17425                                    | Logging Bunkhouses                                         | 22' x 13'               | 49.95           |
| 13016          | Wood Chairs, Straight                                              | Pkg (4)                | 7.95             | 17430                                    | Slade's Office                                             | 22' x 24'               | 67.95           |
| 13017          | Captain's Chair                                                    | Pkg (4)                | 8.50             | 17435                                    | Willet's Supply                                            | 45' x 24'               | 95.95           |
| 13018          | Logger (Picnic) Table                                              | Pkg (1)                | 7.50             | 17445                                    | McCabe Two-Stall Enginehouse, C                            | On3/30 65' x 32'        | tba             |
| 13019          | Board Fence, 9' high                                               | 90' Long               | 15.95            | 17446                                    | McCabe Two-Stall Enginehouse                               | 106' x 54'              | tba             |
| 13020          | Sawhorse, Heavyduty                                                | Pkg (4)                | 7.50             | 17450                                    | McCabe's Enginehouse, On3/30                               | 38' x 64'               | 149.95          |
| 13021          | 36" Round Table                                                    | Pkg (4)                | 8.95             | 17460                                    | Red Eye Saloon                                             | 15' x 25'               | 37.95           |
| 13022          | 48" Round Table                                                    | Pkg (4)                | 8.95             | 17465                                    | Kee's Chinese Laundry                                      | 22' x 25'               | 39.95           |
| 13023          | Corrugated Cartons, 3 sizes                                        | Pkg (12)               | 4.95             | 17470                                    | Clegg's Cabin                                              | 13' x 20'               | 29.95           |
| 13028          | Concrete Rail Posts, N&W                                           | Pkg (6 pr)             | 7.95             | 17475                                    | Camp Reynolds Cookhouse                                    | 40' x 52'               | 129.95          |
| 13029          | Sawtooth Fence                                                     | 90' Long               | 18.95            | 17476                                    | Camp Reynolds Tank Shed                                    | 8' x 12'                | 19.95           |
| 14085          | Coon Gap Sawmill - Encore Kit                                      | 116' x 75'             | 849.95           | 17480<br>17495                           | Anderson Pulpwood Yard<br>McCabe Sand House                | 24' x 40'<br>17' x 37'  | 89.95<br>119.95 |
|                | de Pulp Mill - Seven Encore Kits                                   |                        |                  | 17495                                    | McCabe Car Repair Shop, On3/30                             |                         | 199.95          |
|                | Hyde Pulp Mill Main Building & Office                              |                        | 369.95           | 17486                                    | McCabe Car Repair Shop, O                                  | 61' x 37'               | 199.95          |
|                | Hyde Pulp Mill Chipping Shed & Storage                             |                        | 219.95<br>169.95 | 17487                                    | McCabe Machine Shop, On3/30                                | 63' x 84'               | 249.95          |
|                | Hyde Pulp Mill Shipping/Storage Blo<br>Hyde Pulp Mill Boiler House | 20' x 26'              | 69.95            | 17488                                    | McCabe Machine Shop, O                                     | 63' x 84'               | 249.95          |
|                | Hyde Pulp Mill Pump House & Tank                                   |                        | 119.95           | 17489                                    | McCabe Water Tank, On3/30                                  | 18' x 18'               | 99.95           |
|                | Hyde Pulp Mill Dock                                                | 150' x 42'             | 149.95           | 17490                                    | McCabe Water Tank, O                                       | 18' x 18'               | 99.95           |
|                | Hyde Pulp Mill Repair Shed                                         | 24' x 21'              | 119.95           | 17491                                    | McCabe Timber Gantry                                       | 35' x 65'               | tba             |
| 14105          | Cabin Creek Coal Tipple - Encore                                   | 96' x 190'             | 689.95           | 17492                                    | McCabe Blacksmith Shop                                     | 26' x 17'               | tba             |
| 17000          | Godfrey Lighting Supply (Bldg Flat)                                | ) 76'x15'              | 159.95           | 17493                                    | McCabe Rail Facility Office                                | 42' x 20'               | tba             |
| 17103          | Ballasted Deck Trestle, 50'                                        | 16' x 50'              | 39.95            | 17494<br>17495                           | McCabe Oil Tank<br>McCabe Sand House                       | 13' x 33'<br>17' x 37'  | tba<br>119.95   |
| 17105          | Stock Pens                                                         | 43' x 61'              | 69.95            | 17495                                    | McCabe Speeder Shed                                        | 20' x 40'               | 89.95           |
| 17107          | Team Track Office                                                  | 12' x 14'              | 24.95            | 17497                                    | McCabe Shop Water Tank                                     | 14' Sq.                 | 69.95           |
| 17110          | The Shanty                                                         | 24' x 44'              | 114.95           | 17500                                    | New River Yard Freight House                               | 20' x 74'               | 169.95          |
| 17111          | Crossing Shanty                                                    | 12' x 14'              | 24.95            | 17501                                    | New River Yard MoW Shed                                    | 22' x 29'               | 49.95           |
| 17112          | Tool Storage Shed                                                  | 12' x 14'              | 23.95            | 17502                                    | Single-Stall Switcher Shed                                 | 21' x 70'               | 139.95          |
| 17122<br>17123 | E.B.T. Three Springs Station<br>E.B.T. Saltillo Station            | 44' x 33'              | 84.95<br>119.95  | 17503                                    | New River Yard Handcar Shed                                | 18' x 20'               | 49.95           |
| 17123          | E.B.T. Coles Station                                               | 46' x 38'<br>30' x 26' | 49.95            | 17505                                    | Elevated Crossing Shanty                                   | 8' x 8'                 | 29.95           |
| 17124          | E.B.T. Orbisonia Station                                           | 64' x 75'              | 429.95           | 17506                                    | Loading Dock                                               | 16' x 85'               | 29.95           |
| 17140          | ET&WNC Covered Bridge, On3/30                                      |                        | tba              | 17507                                    | N.G. Boxcar Storage Shed                                   | 7' x 19'                | 36.95           |
| 17142          | Cheat Run Trestle, Std Gauge                                       | 13' x 27'              | 37.95            | 17509                                    | LCL Ramp                                                   | 12' x 32'               | 24.95           |
| 17143          | Cheat Run Trestle, On3/30                                          | 12' x 27'              | 37.95            | 17550                                    | GN Ice House                                               | 27' x 51'               | 89.95           |
| 17144          | Estuary Trestle                                                    | 14' x 90'              | 129.95           | 17555                                    | GN 24' Berne Depot                                         | 70' x 47'               | 139.95          |
| 17162          | NKP Green Springs Depot                                            | 24' x 52'              | 109.95           | 17650                                    | C&O MD Cabin                                               | 30' x 32'               | 124.95          |
| 17171          | Laurel Brook Station                                               | 12' x 15'              | 26.95            | 17651                                    | C&O Quinnimont Express Bldg                                | 69' x 43'               | tba             |
| 17225          | Cabin Creek Small Store                                            | 12' x 20'              | 38.95            | 17652<br>17653                           | C&O Quinnimont Depot                                       | 52' x 36'               | tba<br>tha      |
| 17226          | Cabin Creek East End Grocery                                       | 18' x 34'              | 89.95            | 17653                                    | C&O Quinnimont Freight Depot<br>C&O Standard Section House | 66' x 30'<br>31' x 16'  | tba<br>59.95    |
| 17227          | Cabin Creek Greeley's Place                                        | 16' x 18'              | 28.95            | 17655                                    | C&O Quinnimont Section House                               | 31' x 16'               | 59.95<br>59.95  |
| 17230          | Cabin Creek Boot Repair                                            | 15' x 24'              | 36.95            | 17657                                    | C&O Quinnimont Section Car House                           |                         | 69.95           |
| 17232          | Cabin Creek Rural Church                                           | 24' X 56'              | 74.95            | 17658                                    | C&O Standard Section Car House                             |                         | 69.95           |
| 17233          | Cabin Creek Post Office                                            | 16' x 26'              | 46.95            | 17700                                    | #110 2nd St House                                          | 18' x 40'               | 59.95           |
| 17234          | Cabin Creek Singer Watch Repair                                    | 14' X 27'              | 46.95            | 17701                                    | #112 2nd St House                                          | 17' x 34'               | 59.95           |
| 17235          | Cabin Creek Fire Station No. 1                                     | 35' X 58'              | tba              | 17702                                    | #114 2nd St House                                          | 17' x 21'               | 54.95           |
|                |                                                                    |                        |                  | 17750                                    | B&O Fire Hose House (Pkg 3)                                | 6' x 6'                 | 39.95           |
|                |                                                                    |                        |                  |                                          |                                                            |                         |                 |

### O Scale

Note - Structure sizes are in Scale Feet

|                         |                                            | O Sca           | ale   | Note - Structure siz          | zes are in Scale Feet |              |
|-------------------------|--------------------------------------------|-----------------|-------|-------------------------------|-----------------------|--------------|
| 17800                   | Wood Rick, Covered (Pkg 2) 9' x 4          | 1' 54.95        | 19519 | Georgia Railroad Flat Car     |                       | tba          |
| 17801                   | Wood Rick, Uncovered (Pkg 2) 9' x 4        | 1' 34.95        | 19521 | USMRR Open Cattle Car         |                       | 44.95        |
| 17802                   | 13" Mortar & Base 8' x 14                  | 4' 32.95        | 19523 | USMRR House Car #767          |                       | 44.95        |
| 17803                   | City Point Car House 37' x                 | 51' 124.95      | 19525 | USMRR Stock Car               |                       | 49.95        |
| 17806                   | City Point Water Tank 36' x '              | 13'' 89.95      | 19526 | A&GW 21' Flat Car             |                       | 32.95        |
| 17807                   | Boxcar Under Construction 10' x 3          | 30' 22.95       | 19527 | USMRR Horizontal Sheathed H   | ouse Car              | 39.95        |
| 18106                   | Elliott & Sons Supply 40' x 6              | 60' 289.95      | 19528 | USMRR Gondola                 |                       | 32.95        |
| 18107                   | Howard Brothers Feed & Grain Complex       | 429.95          | 19603 | 34' Truss Rod Flatcar         |                       | 37.95        |
| 18108                   | American Flag Company                      | 399.95          | 19604 | 34' Truss Rod Gondola         |                       | 45.95        |
| 18120                   | Thurmond Crew Quarters, C&O 28' x 3        | 85' 129.95      | 19605 | Densmore Tank Car             |                       | 54.95        |
| 18121                   | Thurmond Passenger Depot, C&O              | tba             | 19607 | Wizard Water Vat Car          |                       | 54.95        |
| 18220                   | McCabe Sawdust Shed                        | 149.95          |       | Details - Structures          |                       |              |
| 18225                   | McCabe Planing Shed                        | 559.95          | 10476 | Cone-top Smokejack, 19' High  | ו                     | 2.50         |
| 18230                   | McCabe Drying Kiln                         | 189.95          | 10765 | Oil Tank With Valve           | Brass                 | 9.95         |
| 18235                   | McCabe Log Dump                            | 279.95          | 10780 | Freight Door                  | Laser-Cut             | 3.50         |
| 18240                   | McCabe Drying Platforms (4)                | 59.95           | 10784 | Skylight                      | Laser-Cut             | 3.50         |
| 18245                   | McCabe Pump House                          | 109.95          | 10806 | Fire Hydrant                  | Pkg (3)               | 5.95         |
| 18250                   | McCabe Tramway & Storage Yard              | 289.95          | 11000 | Random Cedar Shingles         | 2 Sheets              | 4.00         |
| 18255                   | McCabe Tramway Extension                   | 79.95           | 11004 | Octagonal Shingles            | 2 Sheets              | 4.00         |
| 18260                   | McCabe Fire Hose Storage Sheds & Water     | Tank 109.95     | 11006 | Diamond Shingles              | 2 Sheets              | 4.00         |
| 18285                   | McCabe Company Office 18' x 3              | 6' 154.95       | 11008 | Sawtooth Shingles             | 2 Sheets              | 4.00         |
| 18295                   | McCabe Power House 60' x 5                 | 54' 299.95      | 11010 | Three-Tab Shingles            | 2 Sheets              | 3.50         |
| 18300                   | McCabe Slatyfork Sawmill                   | 989.95          | 11012 | French Diamond Shingles       | 2 Sheets              | 3.50         |
| 18301                   | McCabe Slatyfork Interior Kit              | 599.95          | 11014 | Cedar Shake Shingles          | 2 Sheets              | 4.00         |
| 19275                   | McCabe Firefighting Car                    | 149.95          |       | Tools                         |                       |              |
| 19276                   | McCabe Water Car                           | 109.95          | 10610 | Broadax                       | Pkg (2)               | 4.95         |
| 19277                   | McCabe Tool Car                            | 89.95           | 10645 | Pickaroon                     | Pkg (2)               | 4.95         |
| 19300                   | McCabe Bunk Car, Single Clerestory         | 89.95           | 10699 | 8-HP Stover Engine            | Brass                 | 18.95        |
| 19301                   | McCabe Bunk Car, Triple Clerestory         | 89.95           | 10700 | #16 Challenge Pump            | Brass                 | 14.95        |
| 19302                   | McCabe Blacksmith Car                      | 89.95           |       | Details - Containers          |                       |              |
| 19303                   | McCabe Office Car                          | 89.95           | 10612 | Large Wooden Barrel           |                       | 1.25         |
| 19304                   | McCabe Shower Car                          | 89.95           | 10614 | Small Barrel                  | Pkg (2)               | 2.00         |
| 19306                   | McCabe Cookhouse Car                       | 114.95          | 10741 | Junk Box                      |                       | 1.50         |
| 19307                   | McCabe Dining Car                          | 104.95          | 10742 | Junk Drum                     |                       | 1.50         |
| 18280                   | McCabe Speeder, O Standard Gauge           | 259.95          | 10760 | 55-Gallon Drum                |                       | 1.50         |
| 18281                   | McCabe Speeder, On3                        | 249.95          | 10767 | Large Crate                   | Laser-Cut             | 2.00         |
| 18283                   | McCabe Speeder, On30                       | 249.95          | 10768 | Medium Crate                  | Laser-Cut,            |              |
|                         |                                            |                 | 10769 | Small Crate                   | Laser-Cut,            | Pkg (3) 2.00 |
|                         | Freight Cars                               |                 |       | Details - Food                |                       |              |
| 19102                   | E.B.T. 3-Bay 30-Ton Hopper, On3, Uretha    |                 | 10701 | Watermelon                    | Pkg (5)               | 1.25         |
| 19108                   | E.B.T. 3-Bay 30-Ton Hopper, On3, Urethan   |                 | 10702 | Pumpkin                       | Pkg (5)               | 1.25         |
| 19103                   | E.B.T. 3-Bay 35-Ton Hopper, On3, Uretha    |                 | 10704 | Gourd                         | Pkg (6)               | 1.50         |
| 19109                   | E.B.T. 3-Bay 35-Ton Hopper, On3, Urethan   | ne, 5 Pk 549.95 | 10713 | Fruit Box                     |                       | 1.25         |
| 19104                   | E.B.T. Caboose, On3, Laser-Cut Wood        | tba             |       | Signs / Posters / Decals      |                       |              |
| 19201                   | Evans Gondola, Urethane                    | 99.95           | 10920 | Color Poster Set, General Sto |                       | 2.45         |
| 19209                   | Depressed-Center Flatcar, Urethane         | 89.95           | 10921 | Color Billboard Set, General  |                       | 4.95         |
| 19210                   | Water Car (Truss Rod), Laser-Cut Wood      | tba             | 10922 | Color Poster Set, General Sto |                       | 3.75         |
| 19211                   | Crane Tender, Urethane                     | 129.95          | 10926 | Color Poster Set, Business Va | ,                     | 2.45         |
| 19212                   | Work Flatcar (Truss Rod), Laser-Cut Wood   | tba             | 10928 | Color Poster Set, Business Va | riety II              | 2.45         |
| 19213                   | Materials Flatcar (Truss Rod), Laser-Cut W | ood tba         | 10930 | Warning Signs                 |                       | 1.95         |
| 19214                   | Boom Car (Truss Rod), Laser-Cut Wood       | tba             | 10932 | Color Poster Set, General Sto | re III                | 2.45         |
| 19215                   | Tool Car (Truss Rod), Laser-Cut Wood       | tba             |       | Freight Car Details           |                       |              |
| 19216                   | Bunk Car (Truss Rod), Laser-Cut Wood       | tba             | 12301 | Westinghouse Air Brake Set    |                       | 14.95        |
| 19217                   | Kitchen Car (Truss Rod), Laser-Cut Wood    | tba             | 12302 | Air Hoses (Flexible)          | Pkg (4)               | 5.25         |
| 19283                   | McCabe Flatcar                             | 42.95           | 12904 | E.B.T. Vulcan Trucks, Brass,  | On3, Pr               | 39.95        |
| 19421                   | WSLCo. 24' Logging Flatcar, On3            | 29.95           | 12600 | Wood Deck, Atlas 52'-6" Gon   |                       | 11.95        |
| 19422                   | WSLCo. 24' Logging Flatcar, On3 - 5        | Pk 135.95       | 12608 | Wood Deck, Weaver Flat #U2    |                       | 15.95        |
| 19425                   | B&O M-2 1870 Box Car                       | 49.95           | 12610 | Boxcar Interior, Weaver 40'   |                       | 16.95        |
| 19426                   | PRR XA 1877 Box Car                        | 54.95           | 12611 | Wood Deck, Weaver War Gon     |                       | 11.95        |
| 19501                   | B&O Three-Pot Hopper                       | tba             | 12614 | Wood Deck, Atlas Trainman 52  | -6" Flat Car          | 14.95        |
| 19502                   | B&O Iron Boxcar                            | tba             | 12715 | USMRR Freight Decal           |                       | 5.95         |
| 19506                   | Dictator Mortar and Flatcar                | 59.95           | 12720 | Maine Central Gon Decal       |                       | 7.95         |
| 19507                   | USMRR House Car                            | 39.95           | 12721 | CNW Gon Decal                 |                       | 5.95         |
|                         | USMRR Flatcar, Nine Stake                  | 38.95           |       |                               |                       |              |
| 19509                   | OSIVININ FIAICAL, MILE SLAKE               | 00.00           |       |                               |                       |              |
| 19509<br>19511          | Georgia Railroad House Car                 | tba             |       |                               |                       |              |
| 19509<br>19511<br>19513 | · · ·                                      | tba<br>44.95    |       |                               |                       |              |
| 19509<br>19511          | Georgia Railroad House Car                 | tba             |       |                               |                       |              |

| <b>B</b> .                    | <b>T. S</b> .       |                                                                     | Hours: 10AM - 4PM                                                           | 04 823-37                           | 29<br>nday - Frida         |               |
|-------------------------------|---------------------|---------------------------------------------------------------------|-----------------------------------------------------------------------------|-------------------------------------|----------------------------|---------------|
| Address:<br>City:<br>Bill To: | State:              | Zip:                                                                |                                                                             | ☐ Check/M<br>☐ Discover             | loney Order pa<br>□ VISA □ | MasterCard    |
| City:                         | State: FAX:         | Zip:                                                                | Signature:<br>(V-Code - The 4 digits on the<br>last three digits stamped in | right front of the                  | American Express           | cards, or the |
| Item #                        |                     | Description                                                         |                                                                             | Price Ea.                           | Quantity                   | Total         |
|                               |                     |                                                                     |                                                                             |                                     |                            |               |
|                               |                     |                                                                     |                                                                             |                                     |                            |               |
|                               |                     |                                                                     |                                                                             |                                     |                            |               |
|                               |                     |                                                                     |                                                                             |                                     |                            |               |
|                               |                     |                                                                     |                                                                             |                                     |                            |               |
|                               |                     |                                                                     |                                                                             |                                     |                            |               |
|                               |                     |                                                                     |                                                                             |                                     |                            |               |
|                               |                     |                                                                     |                                                                             |                                     |                            |               |
|                               |                     |                                                                     |                                                                             |                                     |                            |               |
|                               |                     |                                                                     |                                                                             |                                     |                            |               |
|                               |                     |                                                                     |                                                                             |                                     |                            |               |
|                               | Orders from         | WV must add W                                                       | V Sales Tax of 6%                                                           |                                     |                            |               |
| ** All                        | Orders must be sigr | ned:                                                                |                                                                             |                                     |                            |               |
|                               |                     |                                                                     |                                                                             |                                     | Subtotal                   |               |
|                               |                     | Shipping: U.S<br>All prices reflect parcel<br>handling requests. No | \$5.00; Canada & Overso<br>I post ground service; additional<br>C.O.D.      | eas - Actual A<br>charges for Air c | Amount.<br>or special      |               |
|                               |                     | Backorder: Yes                                                      | No                                                                          | Orde                                | r Total                    |               |